# 2022-2023 Offshore Special Regulations

Governing Offshore Racing for Monohulls & Multihulls



sport / nature / technology

# THE WORLD SAILING OFFSHORE SPECIAL REGULATIONS

for 2022 - 2023

Governing Offshore Racing for Monohulls & Multihulls

Structural Features · Boat Equipment Personal Equipment · Training

**World Sailing** 

## Offshore Racing Environmental Code

World Sailing is committed to the promotion of care for the environment. In offshore racing we will

- use holding tanks where fitted and empty at a pump-out station or more than 3 miles offshore
- in the bilges use oil collection pads and dispose properly ashore
- use environmentally-friendly cleaning products suitable for the marine environment
- retain garbage on board for recycling or disposal ashore except on a long voyage when biodegradable waste may be discharged overboard
- avoid the use of 2-stroke engines (except advanced models with pollution control)
- use shore toilets when in port
- observe IMO guidelines on biofouling
- use solar, water power or wind charging when appropriate
- encourage new offshore racing yachts (OSR Cat 0, 1 & 2) constructed after 2022, to produce at least 20% of their power requirements using renewable energy sources whilst racing

Published by World Sailing Limited.
© ORC Ltd. 2002, amendments 2003-2022 © World Sailing Limited
Revision December 2021, 3.02 and Appendix L updated 15 February 2022

World Sailing Limited, PO Box 95, 2a Lord Street, Douglas, Isle of Man, IM99 1HP

E-Mail technical@sailing.org Website www.sailing.org

# CONTENTS

Section 1	Fundamental and Definitions	4
Section 2	Application and General Requirements	6
Section 3	Structural Features, Stability, Fixed Equipment	7
Section 4	Portable Equipment and Supplies for the Boat	16
Section 5	Personal Equipment	23
Section 6	Training	24

### Appendices

Appendix A,B,C,F,L are minimum standards; D,E,G,H,J,K are advisory;

Α	Moveable and Variable Ballast	25
В	For Inshore Racing	27
С	For Inshore Dinghy Racing	29
D	A guide to ISO and other standards	31
Е	World Sailing Code for the Organisation of Oceanic Races	34
F	Standard Inspection Card	38
G	Training	39
Н	Medical Training	48
J	Hypothermia	51
Κ	Drogues and Sea Anchors	55
L	Model Keel and Rudder Inspection Procedure	57

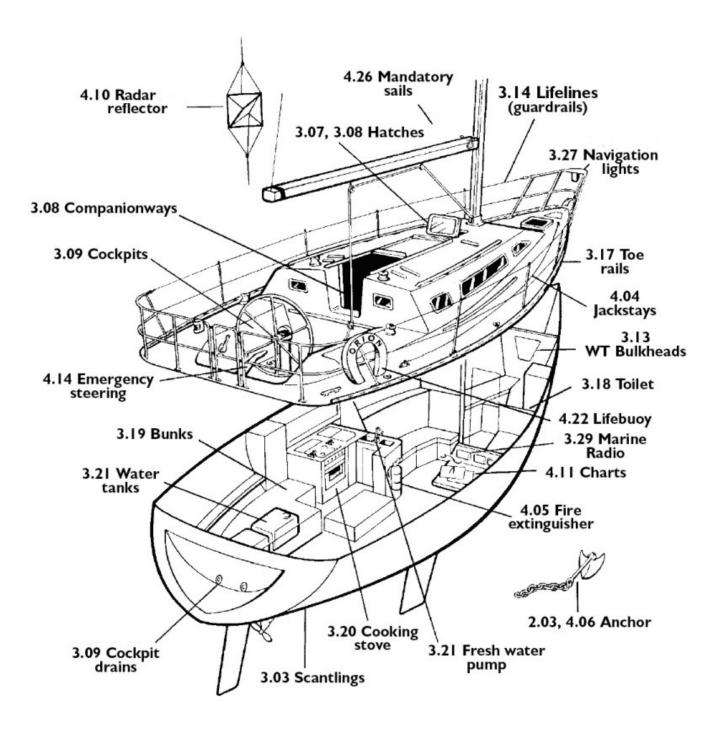
## Alphabetical Index

59

The Special Regulations Sub-Committee was created in 1967 by the newly formed Offshore Rule Co-ordinating Committee, later the Offshore Racing Council now the Offshore Racing Congress. As the horizons of offshore racing extended into round-the world and multihull activities, so too did the scope of Special Regulations, which now cover racing in seven categories. Interpretations, amendments, and also extract files for particular categories and boat types, are available on the World Sailing web site (https://www.sailing.org/inside-world-sailing/rules-regulations/offshorespecial-regulations/).



(see also alphabetical index)



#### JANUARY 2022 - DECEMBER 2023

© ORC Ltd. 2002, amendments 2003-2022 © World Sailing Limited *Version 0.8 - 15 February 2022* 

#### Copyright

When reprinting these regulations National Authorities and Race Organizers should:

• request copyright permission from World Sailing and ORC Ltd (normally given free of charge)

• display a copyright acknowledgement with the reprint (similar to © ORC Ltd. 2002, amendments 2003-2022 © World Sailing Limited)

- make any amendments by deleting contrary provisions and indicating that changes have been made
- supply a copy of the reprint to each of World Sailing and ORC Ltd

Official interpretations shall take precedence over these Special Regulations and will be indexed, numbered, dated and displayed on the World Sailing web site <u>https://www.sailing.org/inside-world-sailing/rules-regulations/offshore-special-regulations/</u>

#### Language & Abbreviations Used

- Mo Monohull
- Mu Multihull

\*\* - means the item applies to all types of boat in all Categories except 5 for which see Appendix B or 6 for which see Appendix C.

#### RED TYPE indicates significant changes in 2022

*Guidance notes and recommendations have been removed from the Regulations and are available on* <u>https://www.sailing.org/inside-world-sailing/rules-regulations/offshore-special-regulations/</u>

The use of the masculine gender shall be taken to mean either gender

#### Administration

The Offshore Special Regulation are administered by the World Sailing Special Regulation Sub-Committee whose terms of reference are as follows: (https://www.sailing.org/inside-world-sailing/rules-regulations/constitution-regulations/)

*World Sailing Regulation 6.9.8.3 - The Special Regulations Sub-Committee shall:* 

(a) be responsible for the maintenance, revision and changes to the World Sailing Offshore Special Regulations governing offshore racing, under licence from ORC Ltd. Such changes shall be biennial with revised editions published in January of each even year, except that matters of an urgent nature affecting safety may be dealt with by changes to the Regulations on a shorter time scale:

(b) monitor developments in offshore racing relative to the standards of safety and seaworthiness.

Any queries please E-Mail: technical@sailing.org

	SECTION 1 - FUNDAMENTAL AND DEFINITIONS					
	1.01		se and Use			
**	1.01.1	uniform	purpose of the Offshore Special Regulations (OSR) is to establish rm minimum equipment, accommodation and training standards for abult and multibult (excluding proc) boots racing offshore			
**	1.01.2		ull and multihull (excluding proa) boats racing offshore. R do not replace, but rather supplement, the requirements of			
	110112		mental authority, Classification Society certification, the Racing Rules			
			ng (RRS), Equipment Rules of Sailing (ERS), class rules and Rating			
**	1.01.3	System	s. the OSR does not guarantee total safety of the boat and her crew.			
	1.01.5	Particu which i	lar attention is drawn to the description of OSRs for inshore racing ncludes that adequate shelter and or effective rescue is available all he course. This is not included in more onerous OSR categories.			
	1.02	-	nsibility of Person in Charge			
**	1.02.1	Under	RRS 3 the responsibility for a boat's decision to participate			
			ce or continue racing is hers alone. The safety of a boat and			
			ew is the sole and inescapable responsibility of the Person in e who shall do his best to ensure that the boat is fully found,			
		-	ighly seaworthy and manned by an experienced and			
			priately trained crew who are physically fit to face bad			
			er. The person in charge shall also assign a person to take			
**	1.02.2		is responsibilities in the event of his incapacitation. The establishment of the OSR, nor their use by Organizing			
	1.0212		ties, nor the inspection of a boat under the OSR in any way limits or			
			s the complete and unlimited responsibility of the Person in Charge.			
**	1.02.3					
			ompetitor and boat owner agrees to reasonably cooperate with the ring authority and World Sailing in the development of an			
		-	ndent incident report as specified in 2.02			
d. d.	1.03		tions, Abbreviations, Word Usage			
**	1.03.1		ons of Terms used in this document			
	Abbrevia	ation	Description			
	#		Pound force (lbf)			
	ABS		American Bureau of Shipping			
	Age Dat	e	Month/year of first launch			
	AIS		Automatic Identification Systems			
	CEN		Comité Européen de Normalisation			
	Coaming	9	The part of the cockpit, including the transverse after limit, over which water would run when the boat is floating level and the cockpit is filled to overflowing			
	COLREG	δS	International Regulations for Preventing Collisions at Sea			
	Containe Cockpit	ed	A cockpit where the combined area open aft to the sea is less than 50% maximum cockpit depth x maximum cockpit width			
	CPR		Cardio-Pulmonary Resuscitation			
Crev		mber	Every person on board			
	DSC		Digital Selective Calling			
	EN		European Norm			
	EPIRB		Emergency Position-Indicating Radio Beacon			
	ERS		World Sailing - Equipment Rules of Sailing			
	FA Stati	on	The transverse station at which the upper corner of the transom meets the sheerline.			

First Launch	Month & year of first launch of the individual boat
Foul-Weather Suit	Clothing designed to keep the wearer dry and may consist of one piece or several
GMDSS	Global Maritime Distress & Safety System
GNSS	Global Navigation Satellite System
GPS	Global Positioning System
Hatch	The term hatch includes the entire hatch assembly including the lid or cover as part of that assembly
HMPE	High Modulus Polyethylene (Dyneema®/Spectra® or equivalent)
IMO	International Maritime Organisation
IMSO	The International Mobile Satellite Organisation, the independent, intergovernmental organisation that oversees Inmarsat's performance of its Public Service Obligations for the GMDSS and reports on these to IMO
INMARSAT	Inmarsat Global Limited is a private company that provides GMDSS satellite distress and safety communications, plus general communications via voice, fax and data
ISAF	International Sailing Federation- (now World Sailing)
ISO	International Standard Organization or International Organization for Standardization.
ITU	International Telecommunications Union
Jackstay	A securely fastened webbing or rope which permits a crewmember to move from one part of the boat to another without having to unclip a safety harness tether.
LH	Hull Length as defined by the ERS
Lifeline	Rope or wire line rigged as guardrail / guardline around the deck
LSA	IMO International Life-Saving Appliance Code
LWL	(Length of) loaded waterline
Monohull	A boat with one hull
Moveable Ballast	Material carried for the sole purpose of increasing weight and/or influencing stability and/or trim and which may be moved transversely but not varied in weight while a boat is racing
Multihull	A boat with more than one hull
Open Cockpit	A cockpit that is not a Contained Cockpit.
ORC	Offshore Racing Congress (formerly Offshore Racing Council)
OSR	Offshore Special Regulation(s)
Permanently Installed	The item is effectively built-in by e.g. bolting, welding, glassing etc. and may not be removed for or during racing.
PLB	Personal Locator Beacon
Primary Launch	Month & Year of first launch of the first boat of the production series or first launch of a non-series boat
Proa	Asymmetric Catamaran
Rode	Rope, chain, or a combination of both, which is used to connect an anchor to the boat.
RRS	World Sailing - Racing Rules of Sailing
Safety Line	A tether used to connect a safety harness to a strong point
SAR	Search and Rescue
SART	Search and Rescue Transponder

	Securely Fastened	Held strongly in place by a method (e.g. rope lashings, wing-nuts) which will safely retain the fastened object in severe conditions including a 180° capsize and allows for the item to be removed and replaced during racing
	SOLAS	Safety of Life at Sea Convention
	SSS	The Safety and Stability Screening numeral
	Static Ballas	t Material carried for the sole purpose of increasing weight and/or to influencing stability and/or trim and which is not moved or varied in weight while a boat is racing
	Static Safety Line	<ul> <li>A safety line (usually shorter than a safety line carried with a harness) kept clipped on at a work-station</li> </ul>
	STIX	ISO 12217-2 Stability Index
	Variable Ballast	Water carried for the sole purpose of influencing stability and/or trim and which may be varied in weight and/or moved while a boat is racing.
	Waterline	The water surface when the boat is floating in measurement trim
	World Sailing	g formerly the International Sailing Federation or ISAF
**	1.03.2 Th	e words "shall" and "must" are mandatory, and "should" and "may" are
**	1.03.3 Th	rmissive. e word "yacht" shall be taken as fully interchangeable with the word oat".
**	2.01 Ca Org ma	APPLICATION & GENERAL REQUIREMENTS ategories of Events ganizing Authorities shall select from one of the following categories and ay modify the OSR to suit local conditions
MoMu0	Tra or ter ext pre	<b>Itegory 0</b> ans-oceanic races, including races which pass through areas in which air sea temperatures are likely to be less than 5°C (41°F) other than mporarily, where boats must be completely self-sufficient for very tended periods of time, capable of withstanding heavy storms and epared to meet serious emergencies without the expectation of outside sistance
MoMu1	2.01.2 Ca Ra sel sto	<b>Itegory 1</b> ces of long distance and well offshore, where boats must be completely of-sufficient for extended periods of time, capable of withstanding heavy prms and prepared to meet serious emergencies without the expectation outside assistance
MoMu2	2.01.3 Ca Ra lar	<b>Itegory 2</b> ces of extended duration along or not far removed from shorelines or in ge unprotected bays or lakes, where a high degree of self-sufficiency is guired of the boats
MoMu3	2.01.4 Ca Ra sho	ces across open water, most of which is relatively protected or close to orelines.
MoMu4	She	<b>Itegory 4</b> ort races, close to shore in relatively warm or protected waters normally Id in daylight.
		ecial Regulations - for Inshore Racing ort races, close to shore in relatively warm and protected waters where
	ade	equate shelter and/or effective rescue is available all along the course, Id in daylight only (refer to Appendix B)

	2.62	To did not Demostly a
**	2.02	Incident Reporting
**		The Organizing Authority of a race will establish whether any incidents
		occurred, which if reported would be likely to be relevant to evolving the
		Offshore Special Regulations, the plan review process, or in increasing
		safety. The Organizing Authority will follow any guidelines issued by World
	2.02	Sailing concerning incident reporting.
**	2.03	Inspection
		A boat may be inspected at any time. If she fails to comply with the OSR her entry may be rejected or she will be subject to protest
	2.04	General Requirements
**	2.04.1	All equipment required by OSR shall:
**	a)	function properly
**	b)	be regularly checked, cleaned and serviced
**	c)	if it has an expiry date, it will not have exceeded its expiry date whilst racing
**	d)	when not in use be stowed in conditions in which deterioration is minimised
**	e)	be readily accessible
**	f)	be of a type, size and capacity suitable and adequate for the intended use
	• ,	and size of the boat.
**	2.04.2	Heavy items shall be permanently installed or securely fastened
	SECTION	I 3 - STRUCTURAL FEATURES, STABILITY, FIXED EQUIPMENT
		A boat shall be/have:
	3.01	Strength of Build and Rig
**	3.01.1	Properly rigged, fully seaworthy and shall meet the OSR
**	3.01.2	Equipped with shrouds and at least one forestay that shall remain connected
		to the mast and the boat while racing (not applicable to boats with free-
		standing masts)
**	3.01.3	The forestay referenced above shall be sized and connected in a way that
		ensures it is capable of withstanding the full sailing loads independent of any
		headsail luff load capacity
**	3.02	Watertight and Structural Integrity of a Boat
ጥጥ	3.02.1	Essentially watertight and all openings shall be capable of being immediately
		secured. Centreboard, daggerboard trunks and the like shall not open into
		the interior of a hull except via a watertight maintenance hatch with the opening entirely above the Waterline
Mo0,1,2	3.02.2	Effective 1 January 2022: Structural Inspection - Consult the owner's manual
1100,1,2	J.02.2	for any instructions for keel bolt checking and re-tightening. The following
		inspection to be conducted by a qualified person externally with the boat out
		of the water. Check that there are no visible stress cracks particularly
		around the keel, hull/keel attachment, hull appendages and other stress
		points, inside the hull, backing plates, bolting arrangements and keel floors.
		(See Appendix L - Model Keel and Rudder Inspection Procedure)
Mo3	3.02.2	Effective 1 January 2023, at a haul-out within two years prior to the event,
		the owner or his/her representative shall inspect the integrity of the keel and
		rudder following the recommendations in Appendix L.
 Mo0,1,2	3.02.3	Effective 1 January 2022: Evidence of a structural inspection in accordance
		with 3.02.2 within 24 months before the start of the race or after a
		grounding whichever is the later
Mo0,1,2,3	3.02.4	Effective 1 January 2022: Inspection after Grounding – an appropriately
		qualified person shall conduct an internal and external inspection after each
		unintentional grounding
	3.03	Hull Construction Standards (Scantlings)
Mo0,1,2	3.03.1	If a monohull with a Primary Launch after 2009
Mo0,1,2	a)	less than 24 m (78'-9") LH shall:
	i	be designed, built and maintained in accordance with the requirements of
		ISO 12215 Category A
	ii	have a World Sailing / ISAF building plan review certificate issued from a

		notified body recognized by World Sailing, unless higher classification has
		been obtained from a Classification Society recognised by World Sailing.
Ma0 1 2	<b>b</b> )	World Sailing will publish a list of waived plan review certificates.
Mo0,1,2	b)	24 m (78'-9") LH and greater shall be designed, built and maintained in
		accordance with the requirements of a Classification Society recognized by World Sailing
Mo0,1,2	c)	have a Builder's Declaration signed and dated by the builder to confirm the
1100,1,2	0	boat is built in accordance with the reviewed plans. In cases when a builder
		no longer exists, a race organizer or class rules may accept a signed
		statement by a naval architect or other person familiar with the
		requirements of above in lieu of the Builder's Declaration, and
Mo0,1,2	d)	have an additional World Sailing/ISAF certificate of building plan review in
		accordance with a) or b) and c) above for any significant repair of
	2 0 2 2	modification to the hull, deck, coachroof, keel or appendages.
MoMu0,1,2	3.03.2	A monohull with Primary Launch between 1987 and 2010, and all multihulls, shall have been designed, built, maintained, modified or repaired in
		accordance with the requirements of:
Mo0,1,2	a)	OSR 3.03.1, or
Mo0,1,2	b)	the ABS Guide for Building and Classing Offshore Yachts and have on board
	ŕ	either an ABS certificate of plan approval, or written statements signed by
		the designer and builder confirming that they have respectively designed
		and built the boat in accordance with the ABS Guide, or
MoMu0,1,2	c)	the EC Recreational Craft Directive for Category A having obtained the CE
MoMu0,1,2	d)	mark, or ISO 12215 Category A, with written statements signed by the designer and
1101100,1,2	u)	builder confirming that they have respectively designed and built the boat in
		accordance with the ISO standard, and
MoMu0,1,2	e)	have written statements or approvals in accordance with a), or b) or c) and
, ,	ŕ	d) above for all significant repairs or modifications to the hull, deck, coach
		roof, keel or appendages, on board, except
MoMu0,1,2	f)	that a race organizer or class rules may accept, when that described in a),
		b), c), d) or e) above is not available, the signed statement by a naval
		architect or other person familiar with the standards listed above that the
	3.04	boat fulfils these requirements Stability - Monohulls
Mo0,1,2	3.04.1	Able to demonstrate compliance with ISO 12217-2* design category A or
	0.0.11	higher, either by EC Recreational Craft Directive certification having obtained
		the CE mark or the designer's declaration
Mo3	3.04.1	Able to demonstrate compliance with ISO 12217-2* design category B or
		higher, either by EC Recreational Craft Directive certification having obtained
		the CE mark or the designer's declaration
Mo0,1,2,3		* The latest effective version of ISO 12217-2 should be used unless the boat
Mo0,1,2,3	3.04.2	was already designed to a previous version Where compliance in accordance with 3.04.1 cannot be demonstrated, able
1100,1,2,5	5.07.2	to demonstrate either:
Mo0,1,2	a) i	a STIX value not less than 32; and
Mo0,1,2	ii	AVS not less than 130 - $0.002$ *m, but always >= 100°, (where "m" is the
		mass of the boat in the minimum operating condition as defined by ISO
		12217-2); and
Mo0,1,2	iii	a minimum righting energy m*AGZ>172000 (where AGZ is the positive area
		under the righting lever curve in the minimum operating condition,
Mo3	ء) i	expressed in kg metre degrees from upright to AVS); or a STIX value not less than 23; and
Mo3 Mo3	a) i ii	AVS not less than 130 - $0.005$ *m, but always >= 95°, (where "m" is the
105	11	mass of the boat in the minimum operating condition as defined by ISO
		12217-2); and
Mo3	iii	a minimum righting energy not less than m*AGZ>57000 (where AGZ is the

		positive area under the righting lever curve in the minimum operating
		condition, expressed in kg metre degrees from upright to AVS); or
Mo0	b)	Stability Index in ORC Rating System of not less than 120; or
Mo1	b)	Stability Index in ORC Rating System of not less than 125, or
Mo2	b)	Stability Index in ORC Rating System of not less than 110; or
Mo3	b)	Stability Index in ORC Rating System of not less than 103; or
Mo0,1	c)	IRC SSS Base value of not less than 35
Mo2	c)	IRC SSS Base value of not less than 28
Mo3	c)	IRC SSS Base value of not less than 15
MoO	3.04.3	Capable of self-righting from an inverted position with or without reasonable
		intervention from the crew and independent of the condition of the rig
	3.05	Stability and Flotation - Multihulls
Mu0,1,2,3,4	3.05.1	Watertight bulkheads and compartments (which may include permanently
		installed flotation material) in each hull, to ensure that the boat is effectively
		unsinkable and capable of floating in a stable position with at least half the
		length of one hull flooded (see OSR 3.13.2)
Mu0,1,2,3,4	3.05.2	Transverse watertight bulkheads at intervals of not more than 4 m (13'-3")
		in every hull without accommodation if with a First Launch after 1998
Mu0,1,2,3,4	3.05.3	Designed and built to resist capsize
	3.06	Exits - Monohulls
Mo0,1,2,3,4	3.06.1	At least two exits if 8.5 m (28') LH and greater and with a Primary Launch
		after 1994. One exit shall be located forward of the foremost mast except
M-0 1 2 2 4	2.06.2	where structural features prevent its installation
Mo0,1,2,3,4	3.06.2	The following minimum clear hatch openings if First Launch after 2013:
Mo0,1,2,3,4 Mo0,1,2,3,4	a) b)	a circular hatch with diameter 450 mm (18"); or any other shape with minimum dimension of 380 mm (15") and minimum
1100,1,2,3,4	U)	area of 0.18 m <sup>2</sup> (1.9 ft <sup>2</sup> ) (see figure 1)
Mo0,1,2,3,4		
1100,1,2,3,1	1.	380
	-	
		(+) $((+)$ $((+))$ $((+)$
	Eleuro 1	Managements of Minimum Class Opening
	3.07	- Measurements of Minimum Clear Opening Exits and Escape Hatches - Multihulls
	3.07.1	Exits
Mu0,1,2,3	5.07.1	At least two exits in each hull which contains accommodations
Mu4		At least two exits in each hull which contains accommodations if 8 m (26'-
		3") LH and greater
	3.07.2	Escape Hatches, Underside Clipping Points & Handholds
Mu0,1,2,3,4	a)	If 12 m (39'-4") LH and greater each hull which contains accommodation:
Mu0,1,2,3,4	i	an escape hatch for access to and from the hull in the event of an inversion;
Mu0,1,2,3,4	ii	a minimum clearance diameter through each escape hatch of 450 mm (18")
		or when an escape hatch is not circular, sufficient clearance to allow a
		crewmember to pass through fully clothed on boats if First Launch after
		2002
Mu0,1,2,3,4	iii	each escape hatch above the waterline when the boat is inverted;
Mu0,1,2,3,4	iv	each escape hatch at or near the midships station if First Launch after 2000
Mu0,1,2,3,4	V	each escape hatch on the side nearest the vessel's central axis for a
	<b>b</b> )	catamaran if First Launch after 2002
Mu0,1,2,3,4	b)	if a trimaran at least two escape hatches in compliance with the dimensions in OSB 2.07.2 a) ii if 12 m (20/ $4''$ ) LH and greater if First Launch after 2002
Mu0 1	c)	in OSR 3.07.2 a) ii if 12 m (39'-4") LH and greater if First Launch after 2002 if a trimaran at least one escape hatch in compliance with the dimensions in
Mu0,1	c)	OSR 3.07.2 a) ii if less than 12 m (39'-4") LH if First Launch after 2002
Mu0,1,2,3,4	d)	each escape hatch shall have been opened both from inside and outside

		within 6 months prior to the race
Mu0,1,2,3,4	e)	appropriate handholds/clipping points on the underside sufficient for all crew
1100,1,2,0,1	0)	(on a trimaran these shall be around the central hull)
Mu0,1,2,3,4	f)	a catamaran with a central nacelle first launched after 2002 shall have on
, , , ,	,	the underside around the central nacelle, handholds of sufficient capacity to
		enable all persons on board to hold on and/or clip on securely
Mu2,3,4	3.07.3	if less than 12 m (39'-4") LH either escape hatches in compliance with OSR
		3.07.2 a), b) and c) or:
Mu2,3,4	a)	in each hull which contains accommodation, a station where an emergency
		hatch may be cut. The cutting line shall be clearly marked both inside and
		outside with an outline and the words "ESCAPE CUT HERE", and
Mu2,3,4	b)	tools suitable for cutting the emergency hatch, ready for instant use,
		adjacent to the cutting site. Each tool shall be secured to the vessel by a
	3.08	lanyard. Hatches & Companionways
**	3.08.1	Hatch covers forward of the maximum beam station shall not open toward
	5.00.1	the interior of the boat, except hatches in the side of a coachroof or ports
		having an area of less than $0.071 \text{ m}^2$ (110 in <sup>2</sup> )
**	3.08.2	A hatch, including a hatch over a locker shall be:
**	a)	permanently attached and capable of being firmly shut immediately and
		remaining firmly shut in a 180° capsize
Mo0,1,2,3,4	b)	above the water when the boat is heeled 90°
Mo0,1,2,3,4		A boat may have a maximum of two hatches on each side of centerline that
		do not conform to the requirement in b), provided that the opening of each
**	3.08.3	is less than 0.071 <sup>2</sup> m (110 in <sup>2</sup> )
	5.00.5	Hatches not conforming with 3.08.1 and 3.08.2 shall be clearly labelled and used in accordance with the following instruction "NOT TO BE OPENED AT
		SEA"
**	3.08.4	Companionway hatches:
**	a)	fitted with a strong securing arrangement which shall be operable from the
	,	exterior and interior even when the boat is inverted
**	b)	blocking devices:
**	i	capable of being retained in position with the hatch open or shut
**	ii	secured to the boat (e.g. by lanyard) for the duration of the race
Mo0,1,2,3,4	iii 3.08.5	permit exit in the event of inversion if a monohull with Open Cockpit(s):
Mo0,1,2,3,4 Mo0,1,2,3,4	a)	a companionway sill that does not extend below the local sheerline; or
Mo0,1,2,3,4	b)	a companionway in full compliance with ISO 11812 category A
Mo0,1,2,3,4	3.08.6	if a monohull with Contained Cockpit(s) where the companionway extends
		below the local sheerline, panels capable of blocking the companionway up
		to the level of the local sheerline whilst giving access to the interior.
Mu0,1,2,3,4	3.08.7	if a multihull with a companionway hatch extending below the local sheerline
		either:
Mu0,1,2,3,4	a)	have a minimum sill height of 300 mm (12") and be capable of being
		blocked off up to the level of the local sheerline whilst giving access to the
Mu0,1,2,3	b)	interior with the blocking device(s) in place; or be in compliance with ISO 11812 to design category A
Mu0,1,2,5 Mu4	b)	be in compliance with ISO 11812 to design category B
ind i	<b>3.09</b>	Cockpits
**	3.09.1	Cockpits that self-drain quickly by gravity at all angles of heel and are
		permanently incorporated as an integral part of the boat
**	3.09.2	A cockpit sole at least 2% LWL above the waterline (or in IMS boats with
		First Launch before 2003, at least 2% L above the waterline)
**	3.09.3	A bow, lateral, central or stern well is a cockpit for the purposes of OSR 3.09
**	3.09.4	Cockpit Volume
**		The maximum combined volume below lowest coamings of all contained
		cockpits shall be:

MoMu2,3,4         a)         primary launch before April 1992: 9% (LWL x maximum beam x freeboard abreast the cockpit)           **         b)         primary launch after March 1992 as above for the appropriate category except that "Owest coamings" shall not include any aft of the FA station and no extension of a cockpit aft of the working deck shall be included in calculation of cockpit volume           **         b)         Cockpit frains           **         a)         Cockpit drain cross section area of unobstructed openings (after allowance for screens if fitted) shall be at least that of:           **         a)         2 x 25 mm (1') diameter or equivalent for a boat 85.5 m (28') LH or greater           **         a)         Sea Cocks or Valves           Permanently installed sea cocks or valves on all through-hull openings below the wateringen except for integral deck scuppers and instrument through-hulls           **         3.10         Sheet Winches           Sheet winches mounted in such a way that an operator is not required to be substantially below deck           **         3.13         Elther a watertight "cress" bulkhead within 15% of LH from the bow and abaft the forward end of LW, or permanently installed closed-cell foan buoyancy effectively filling the forward 30%. LH of the hull           Mo0Mu0,1,2,3,4         3.13.1         Elther a watertight transverse main bunkeads in addition to any bulkheads positioned within the forward 30% LH of the hull Any required watertight through bulkeads (acceqt a "crash" bulkhead (acceqt a "crash" bulkhead (acceqta a "	M-M-0 1	- )	
<ul> <li>ibbreast the cockpit)</li> <li>primary launch after March 1992 as above for the appropriate category except that "lowest coamings" shall not include any aft of the FA station and no extension of a cockpit volume</li> <li>3.09.5 Cockpit Drains</li> <li>Cockpit Grain cross section area of unobstructed openings (after allowance for screens if fitted) shall be at least that of:</li> <li>a) 2 x 25 mm (1') diameter or equivalent for a boat less than 8.5 m (28') LH or greater</li> <li>3.10 Sea Cocks or Valves</li> <li>Permanently installed sea cocks or valves on all through-hull openings below the waterline except for integral deck scuppers and instrument through-hulls</li> <li>Sheet Winches</li> <li>Sheet Winches mounted in such a way that an operator is not required to be substantially below deck</li> <li>Mast Step</li> <li>The heel of a keel stepped mast securely fastened to the mast step or adjoining structure</li> <li>Mo0Mu0,1,2,3,4</li> <li>3.13.1 Either a watertight "crash" bulkhead within 15% of LH from the bow and abaft the forward end of UWL, or permanently installed closed-cell foam buoyancy effectively filling the forward al 30% LH of the hull</li> <li>Mo0Mu0,1,2,3,4</li> <li>3.13.2 Any require watertight transverse main bulkheads in addition to any bulkheads positioned within the forward and at 15% of LH from the tow and abaft the forward end of the ull head of water pressure without allowing any leakage into the adjacent compartment deck access to extreme end "crash" compartments is not required</li> <li>Mo0</li> <li>3.13.4 Outside deck access for inspection and pumping shall be provide to every watertight compartment terminated by a hull secton bulkhead, except that deck access to extreme end "crash" compartments is not required</li> <li>Mo0</li> <li>3.13.5 An access hatch in every required watertight to acces of watertight to acser at the edition shall not be constrained. Temporany sleeving shall have means of watertig</li></ul>	MoMu0,1	a)	primary launch before April 1992: 6% (LWL x maximum beam x freeboard abreast the cockpit)
<ul> <li>b) primary launch after March 1992 as above for the appropriate category except that "lowest coamings" shall not include any aft of the FA station and no extension of a cockpit aft of the working deck shall be included in calculation of cockpit volume</li> <li>3.09.5 Cockpit Drains</li> <li>Cockpit Drains</li> <li>Cockpit Drains</li> <li>Cockpit drain cross section area of unobstructed openings (after allowance for screens if fitted) shall be at least that of:</li> <li>a) 2 x 25 mm (1') diameter or equivalent for a boat less than 8.5 m (28') LH or greater</li> <li>B) 4 x 20 mm (3/4'') diameter or equivalent for a boat less than 8.5 m (28') LH or greater</li> <li>Salo Sea Cocks or Valves</li> <li>Permanently installed sea cocks or valves on all through-hull openings below the waterline except for integral deck scuppers and instrument through-hulls</li> <li>Sheet Winches</li> <li>Sheet winches mounted in such a way that an operator is not required to be substantially below deck</li> <li>Mast Step</li> <li>The heel of a keel stepped mast securely fastened to the mast step or adjoining structure</li> <li>Mo0Mu0,1,2,3,4</li> <li>31.3.1 Either a watertight "crash" bulkhead within 15% of LH from the bow and abaft the forward and of LWL, or permanently installed closed-cell foam buoyancy effectively filling the forward and the dipacet compartment watertight transverse main bulkheads in addition to any bulkheads positioned within the forward and at 15% of LH and the add of water pressure without allowing any leakage into the adjacent compartment deck access for inspection and pumping shall be provided to every watertight compartment terminated by a hull section bulkhead, except that deck access hatch in every required watertight bulkhead (scure to the rachs)" bulkheads in the regraviting bulkhead; and addition to any bulkhead; and addition to any bulkhead; and addition to any bulkhead; and cacess hatch in every required watertight bulkhead; accept that</li></ul>	MoMu2,3,4	a)	
<ul> <li>Cockpit drain cross section area of unobstructed openings (after allowance for screens if fitted) shall be at least that of:         <ul> <li>2 × 25 mm (1<sup>o</sup>) diameter or equivalent for a boat less than 8.5 m (28') LH</li> <li>4 × 20 mm (3/4') diameter or equivalent for a boat 8.5 m (28') LH or greater</li> </ul> </li> <li><b>3.10</b> Sea Cocks or Valves         <ul> <li>Permanently installed sea cocks or valves on all through-hull openings below the waterline except for integral deck scuppers and instrument through-hulls</li> <li><b>Sheet Winches</b></li></ul></li></ul>	**	b)	primary launch after March 1992 as above for the appropriate category except that "lowest coamings" shall not include any aft of the FA station and no extension of a cockpit aft of the working deck shall be included in
<ul> <li>** a) 2 × 25 mm (1") diameter or equivalent for a boat less than 8.5 m (28') LH</li> <li>** b) 4 × 20 mm (3/4") diameter or equivalent for a boat 8.5 m (28') LH or greater</li> <li><b>3.10</b> Sea Cocks or Valves</li> <li>Permanently installed sea cocks or valves on all through-hull openings below the waterline except for integral deck scuppers and instrument through-hulls</li> <li><b>3.12</b> Mast Step</li> <li>The heel of a keel stepped mast securely fastened to the mast step or adjoining structure</li> <li><b>Mo0Mu0,1,2,3,4</b></li> <li><b>3.13</b> Watertight Bulkheads</li> <li>Matt Step</li> <li>The heel of a keel stepped mast securely fastened to the mast step or adjoining structure</li> <li><b>Mo0Mu0,1,2,3,4</b></li> <li><b>3.13.1</b> Either a watertight "crash" bulkhead within 15% of LH from the bow and abaft the forward end of LWL, or permanently installed closed-cell foam buoyancy effectively filling the forward 30% LH of the hull</li> <li>Mo0Mu0,1,2,3,4</li> <li><b>3.13.1</b> Alt least two watertight transverse main bulkheads in addition to any bulkheads positioned within the forward and at 15% of LH</li> <li>Mo0</li> <li><b>3.13.3</b> At least two watertight transverse main bulkheads in addition to any bulkhead positioned within the forward and at 15% of LH</li> <li>Mo0</li> <li><b>3.13.4</b> A tracess hatch in every required watertight bulkhead set in addition to any bulkhead. The access hatch in every required watertight compartment terminated by a hull section bulkhead, except that deck access to extreme end "crash" compartments is not required</li> <li><b>4</b> A access hatch in every required watertight bulkhead set and pulpits as follows:</li> <li><b>a</b> Continuous lifelines fixed only at (or near) the bow and stern. However a gate on each side of a boat is permitted. Except at its end fittings and at gates, the movement of a lifeline in a fore-and-aft direction shall not be constrained. Temporary sleeving shall not engits above the working deck and wertical</li></ul>		3.09.5	Cockpit Drains
<ul> <li>a) 2 × 25 mm (1<sup>7</sup>) diameter or equivalent for a boat less than 8.5 m (28<sup>5</sup>) LH</li> <li>b) 4 × 20 mm (3/4") diameter or equivalent for a boat 8.5 m (28<sup>5</sup>) LH or greater</li> <li>3.10</li> <li>Sea Cocks or Valves</li> <li>Permanently installed sea cocks or valves on all through-hull openings below the waterline except for integral deck scuppers and instrument through-hulls</li> <li>3.11</li> <li>Sheet Winches</li> <li>Sheet winches mounted in such a way that an operator is not required to be substantially below deck</li> <li>3.12</li> <li>Mast Step</li> <li>The heel of a keel stepped mast securely fastened to the mast step or adjoining structure</li> <li>3.13</li> <li>Watertight Bulkheads</li> <li>Mo0Mu0,1,2,3,4</li> <li>3.13.1</li> <li>Either a watertight "crash" bulkhead within 15% of LH from the bow and abaft the forward end of LWL, or permanently installed cosed-cell foam buoyancy effectively filling the forward 30% LH of the hull</li> <li>Mo0Mu0,1,2,3,4</li> <li>3.13.2</li> <li>Any required watertight transverse main bulkheads in addition to any bulkhead beck scores for inspection and pumping shall be provided to every watertight compartment terminated by a hull section bulkhead, except that deck access to extreme end "crash" compartments is not required "A An access hatch in every required watertight bulkhead (except a "crash" bulkhead). The access hatch shall have means of watertight closure permanently attached to the main panel, or lid, or cover of the hatch. The closure shall not require tools to operate</li> <li>**</li> <li>a) Continuous lifelines fixed only at (or near) the bow and stern. However a gate on each side of a boat is permitted. Except at its end fittings and at gates, the movement of a lifeline in a fore-and-aft direction shall not be constrained. Temporary sleeving shall not modify tension in the lifeline.</li> <li>**</li> <li>b) Minimum heights of lifelines and pulpits as follows:<td>**</td><td></td><td></td></li></ul>	**		
**       b)       4 x 20 mm (3/4") diameter or equivalent for a boat 8.5 m (28') LH or greater         **       3.10       Sea Cocks or Valves         Permanently installed sea cocks or valves on all through-hull openings below the waterline except for integral deck scuppers and instrument through-hulls         **       3.11       Sheet Winches         **       3.12       Mast Step         The heel of a keel stepped mast securely fastened to the mast step or adjoining structure       Mast Step         Mo0Mu0,1,2,3,4       3.13.1       Either a watertight "crash" bulkheads         Mo0Mu0,1,2,3,4       3.13.1       Either a watertight bulkheads         Mo0Mu0,1,2,3,4       3.13.1       Either a watertight transverse main bulkheads in addition to any buoyancy effectively filling the forward 30% LH of the hull         Mo0Mu0,1,2,3,4       3.13.2       Any required watertight bulkhead to be strongly built to take a full head of water pressure without allowing any leakage into the adjacent compartment buoyancy effectively filling the forward 30% LH of the hull         Mo0       3.13.4       Outside deck access for inspection and pumping shall be provided to every watertight compartment terminated by a hull section bulkhead, except that deck access tact in every required watertight bulkhead         Mo0       3.13.4       Outside deck access tact in specify conspartments is not required         Mo0       3.13.4       Dutside deck acces thact in alphane porase of watertight closur	**	a)	,
***       3.10       Sea Cocks or Valves         Permanently installed sea cocks or valves on all through-hull openings below the waterline except for integral deck scuppers and instrument through-hulls         ***       3.11       Sheet Winches         Sheet Winches       Sheet Winches         ***       3.12       Mast Step         The heel of a keel stepped mast securely fastened to the mast step or adjoining structure       3.13         WooMu0,1,2,3,4       3.13.1       Either a watertight 'crash'' bulkhead within 15% of LH from the bow and abaft the forward end of LWL, or permanently installed closed-cell foam buoyancy effectively filling the forward 30% LH of the hull         MoOMu0,1,2,3,4       3.13.2       Any required watertight bulkhead to be strongly built to take a full head of water pressure without allowing any leakage into the adjacent compartment buikhead spositioned within the forward and at 15% of LH         MoO       3.13.3       At least two watertight bulkhead b be strongly built to take a full head of water pressure without allowing any leakage into the adjacent compartment bulkhead, secores to act shall bay ensure shall be provided to every watertight compartment terminated by a hull section bulkhead, except that deck access to extreme end 'crash'' compartments is not required         MoO       3.13.5       An access hatch in every required watertight bulkhead (except a "crash" bulkhead). The access hatch shall have means of watertight closure permanently attached to the main panel, or lid, or cover of the hatch. The closure shall not require tools to operate	**		4 x 20 mm (3/4") diameter or equivalent for a boat 8.5 m (28') LH or
<ul> <li>Permanently installed sea cocks or valves on all through-hull openings below the waterline except for integral deck scuppers and instrument through-hulls</li> <li>Sheet Winches</li> <li>Sheet Winches mounted in such a way that an operator is not required to be substantially below deck</li> <li>Mast Step</li> <li>Mo0Mu0,1,2,3,4</li> <li>Matertight Bulkheads</li> <li>Watertight Bulkheads</li> <li>Mo0Mu0,1,2,3,4</li> <li>Shaet vinches mounted in down and abaft the forward and of LWL, or permanently installed closed-cell foam buoyancy effectively filling the forward 30% LH of the hull</li> <li>Mo0Mu0,1,2,3,4</li> <li>Matertight Bulkheads</li> <li>Any required watertight transverse main bulkheads in to take a full head of water pressure without allowing any leakage into the adjacent compartment</li> <li>Mo0</li> <li>Matertight Compartment terminated by a hull section bulkhead, except that deck access to rinspection and punping shall be provided to every watertight compartment terms and and fit 15% of LH</li> <li>Mo0</li> <li>Mo0</li> <li>Matertight Stanchions, Lifelines</li> <li>An access hatch in every required watertight bulkhead (except a "crash" bulkhead). The access hatch shall have means of watertight closure permanently attached to the main panel, or ild, or cover of the hatch. The closure shall not require tools to operate</li> <li>Pulpits, Stanchions, Lifelines</li> <li>Continuous lifelines fixed only at (or near) the bow and stern. However a gate on each side of a boat is permitted. Except at its end fittings and at gates; the movement of a lifelines and pulpit rails above the working deck and vertical opening:</li> <li>upper: 600 mm (24')</li> <li>tintermediate: 230 mm (9')</li> <li>wetcial opening: on greater than 380 mm (15'') except that on a boat with a height between 450 mm (22')</li> <li>tintermediate: 230 mm (9')</li> <li>a boat less than 8.5 m (28') LH may use a single lifeline system with</li></ul>		2 10	•
**       3.11       Sheet Winches         **       3.12       Sheet Winches         Sheet Winches       Sheet Winches         **       3.13       Sheet Winches         **       3.14       Mast Step         The heel of a keel stepped mast securely fastened to the mast step or adjoining structure       3.13         Mo0Mu0,1,2,3,4       3.13.1       Either a watertight "crash" bulkhead         Mo0Mu0,1,2,3,4       3.13.1       Either a watertight "crash" bulkhead within 15% of LH from the bow and abaft the forward end of LWL, or permanently installed closed-cell foam buoyancy effectively filling the forward 30% LH of the hull         Mo0Mu0,1,2,3,4       3.13.2       Any required watertight bulkhead to be strongly built to take a full head of water pressure without allowing any leakage into the adjacent compartment to multicheads positioned within the forward and at 15% of LH         Mo0       3.13.3       At least two watertight transverse main bulkheads in addition to any bulkheads positioned within the forward and at 15% of LH         Mo0       3.13.4       Outside deck access for inspection and pumping shall be provided to every watertight compartment terminated by a hull section bulkhead, except that deck access to act shall have means of watertight closure permanently attached to the main panel, or lid, or cover of the hatch. The closure shall not require tools to operate         #**       3.14       Pulpits, Stanchions, Lifelines         ***       a)       Co	**	3.10	
**       Sheet winches mounted in such a way that an operator is not required to be substantially below deck         ** <b>3.12 Mast Step</b> The heel of a keel stepped mast securely fastened to the mast step or adjoining structure <b>3.13 Watertight Bulkheads 3.13.1 Wo0Mu0,1,2,3,4 3.13.1 Bitter a watertight "crash" bulkhead within 15% of LH from the bow and abaft the forward of LWL, or permanently installed closed-cell foam buoyancy effectively filling the forward 30% LH of the hull         M00Mu0,1,2,3,4       <b>3.13.2</b>         Any required watertight toulkhead to be strongly built to take a full head of water pressure without allowing any leakage into the adjacent compartment bulkheads positioned within the forward and aft 15% of LH         M00       <b>3.13.3</b>       At least two watertight transverse main bulkheads in addition to any bulkheads positioned within the forward and aft 15% of LH         M00       <b>3.13.4</b>       Outside deck access for inspection and pumping shall be provided to every watertight compartment terminated by a hull section bulkhead, except that deck access to extreme end "crash" compartments is not required to law any trequire tools to operate         <b>3.14 Pulpits, Stanchions, Lifelines ** a)</b>       Continuous lifelines fixed only at (or near) the bow and stern. However a gate on each side of a boat is permitted. Except at its end fittings and at gates, the movement of a lifeline in a fore-and-aft directin shall not be constrained. Temporary sleeving shall not</b>	<b>Τ</b> Τ		the waterline except for integral deck scuppers and instrument through-hulls
**       Sites induces in such a way that an operation is not required to be substantially below deck         ** <b>3.12</b> Mast Step         The heel of a keel stepped mast securely fastened to the mast step or adjoining structure <b>3.13</b> Watertight Bulkheads <b>3.13.1</b> Windou,1,2,3,4       3.13.1         Bither a watertight "crash" bulkhead within 15% of LH from the bow and abaft the forward end of LWL, or permanently installed closed-cell foam buoyancy effectively filling the forward 30% LH of the hull         Mo0Mu0,1,2,3,4       3.13.2         Any required watertight bulkhead to be strongly built to take a full head of water pressure without allowing any leakage into the adjacent compartment buoyancy effectively filling the forward 30% LH of the hull         Mo0       3.13.3       At least two watertight transverse main bulkheads in addition to any bulkheads positioned within the forward and aft 15% of LH         Mo0       3.13.4       Outside deck access for inspection and pumping shall be provided to every watertight compartment terminated by a hull section bulkhead, except that deck access to extreme end "crash" compartments is not required losure permanenty attached to the main panel, or lid, or cover of the hatch. The closure shall not require tools to operate         ** <b>3.14 Pulpits, Stanchions, Lifelines</b> **       a)       Continuous lifelines fixed only at (or near) the bow and stern. However a gate on each side of a boat is permitted. Except at its end fittings and at gates, the movement of a lifeli		3.11	
**       The heel of a keel stepped mast securely fastened to the mast step or adjoining structure         3.13       Watertight Bulkheads         Mo0Mu0,1,2,3,4       3.13.1         Either a watertight "crash" bulkhead within 15% of LH from the bow and abaft the forward end of LWL, or permanently installed closed-cell foam buoyancy effectively filling the forward 30% LH of the hull         Mo0Mu0,1,2,3,4       3.13.2       Any required watertight bulkhead to be strongly built to take a full head of water pressure without allowing any leakage into the adjacent compartment bulkheads positioned within the forward and at 15% of LH         Mo0       3.13.3       At least two watertight transverse main bulkheads in addition to any bulkheads positioned within the forward and at 15% of LH         Mo0       3.13.4       Outside deck access for inspection and pumping shall be provided to every watertight compartment terminated by a hull section bulkhead, except that deck access to extreme end "crash" compartments is not required         Mo0       3.13.5       An access hatch in every required watertight bulkhead (except a "crash" bulkhead). The access hatch shall have means of watertight closure permanently attached to the main panel, or lid, or cover of the hatch. The closure shall not require tools to operate         **       3.14       Pulpits, Stanchions, Lifelines         **       3.14       Pulpits, Stanchions, Lifelines         **       a)       Continuous lifelines fixed only at (or near) the bow and stern. However a gate on each side of a boat is permitted. Except at its end	**		<i>, , , ,</i>
Mo0Mu0,1,2,3,4       3.13.1       Watertight Bulkheads         Mo0Mu0,1,2,3,4       3.13.1       Either a watertight Bulkheads         Mo0Mu0,1,2,3,4       3.13.2       Any required watertight bulkhead to be strongly built to take a full head of water pressure without allowing any leakage into the adjacent compartment         Mo0       3.13.3       At least two watertight transverse main bulkheads in addition to any bulkheads positioned within the forward and aft 15% of LH         Mo0       3.13.4       Outside deck access for inspection and pumping shall be provided to every watertight compartment terminated by a hull section bulkhead, except that deck access to extreme end "crash" compartments is not required         Mo0       3.13.5       An access hatch in every required watertight bulkhead (except a "crash" bulkhead). The access hatch shall have means of watertight closure permanently attached to the main panel, or lid, or cover of the hatch. The closure shall not require tools to operate         **       3.14 <b>Pulpits, Stanchions, Lifelines</b> **       a)       Continuous lifelines fixed only at (or near) the bow and stern. However a gate on each side of a boat is permitted. Except at its end fittings and at gates, the movement of a lifeline in a fore-and-aft direction shall not be constrained. Temporary sleeving shall not modify tension in the lifeline.         ***       i       upper: 600 mm (24")         ***       ii       intermediate: 230 mm (9")         ***       iii       vertical opening: no greater than 3		3.12	Mast Step
3.13       Watertight Bulkheads         Mo0Mu0,1,2,3,4       3.13.1       Either a watertight "crash" bulkhead within 15% of LH from the bow and abaft the forward end of LWL, or permanently installed closed-cell foam buoyancy effectively filing the forward 30% LH of the hull         Mo0Mu0,1,2,3,4       3.13.2       Any required watertight bulkhead to be strongly built to take a full head of water pressure without allowing any leakage into the adjacent compartment         Mo0       3.13.3       At least two watertight transverse main bulkheads in addition to any bulkheads positioned within the forward and at 15% of LH         Mo0       3.13.4       Outside deck access for inspection and pumping shall be provided to every watertight compartment terminated by a hull section bulkhead, except that deck access to extreme end "crash" compartments is not required         Mo0       3.13.5       An access hatch in every required watertight bulkhead (except a "crash" bulkhead). The access hatch shall have means of watertight closure permanently attached to the main panel, or lid, or cover of the hatch. The closure shall not require tools to operate         ***       3.14.1       The perimeter of the deck surrounded by system of lifelines and pulpits as follows:         ***       a)       Continuous lifelines fixed only at (or near) the bow and stern. However a gate on each side of a boat is permitted. Except at its end fittings and at gates, the movement of a lifeline in a fore-and-aft fittercion shall not be constrained. Temporary sleeving shall not modify tension in the lifeline.         **       b)       Minimum heights of lifelines	**		The heel of a keel stepped mast securely fastened to the mast step or
Mo0Mu0,1,2,3,4       3.13.1       Either a watertight "crash" bulkhead within 15% of LH from the bow and abaft the forward end of LWL, or permanently installed closed-cell foam buoyancy effectively filling the forward 30% LH of the hull         Mo0Mu0,1,2,3,4       3.13.2       Any required watertight bulkhead to be strongly built to take a full head of water pressure without allowing any leakage into the adjacent compartment bulkheads positioned within the forward and at 15% of LH         Mo0       3.13.3       At least two watertight transverse main bulkheads in addition to any bulkheads positioned within the forward and at 15% of LH         Mo0       3.13.4       Outside deck access for inspection and pumping shall be provided to every watertight compartment terminated by a hull section bulkhead, except that deck access to extreme end "crash" compartments is not required         Mo0       3.13.5       An access hatch in every required watertight bulkhead (except a "crash" bulkhead). The access hatch shall have means of watertight closure permanently attached to the main panel, or lid, or cover of the hatch. The closure shall not require tools to operate         ***       a)       Continuous lifelines fixed only at (or near) the bow and stern. However a gate on each side of a boat is permitted. Except at its end fittings and at gates, the movement of a lifeline in a fore-and-aft direction shall not be constrained. Temporary sleeving shall not molify tension in the lifeline.         ***       i       upper: 600 mm (24")         ***       ii       upper: 600 mm (24")         ***       iii       vertical opening: no gr			
<ul> <li>abaft the forward end of LWL, or permanently installed closed-cell foam buoyancy effectively filling the forward 30% LH of the hull</li> <li>Mo0Mu0,1,2,3,4</li> <li>3.13.2 Any required watertight bulkhead to be strongly built to take a full head of water pressure without allowing any leakage into the adjacent compartment</li> <li>Mo0</li> <li>3.13.3 At least two watertight transverse main bulkheads in addition to any bulkheads positioned within the forward and at 15% of LH</li> <li>Mo0</li> <li>3.13.4 Outside deck access for inspection and pumping shall be provided to every watertight compartment terminated by a hull section bulkhead, except that deck access to extreme end "crash" compartments is not required</li> <li>Mo0</li> <li>3.13.5 An access hatch in every required watertight bulkhead (except a "crash" bulkhead). The access hatch shall have means of watertight closure permanently attached to the main panel, or lid, or cover of the hatch. The closure shall not require tools to operate</li> <li><b>3.14.1 Pulpits, Stanchions, Lifelines</b></li> <li>**</li> <li>a) Continuous lifelines fixed only at (or near) the bow and stern. However a gate on each side of a boat is permitted. Except at its end fittings and at gates, the movement of a lifeline in a fore-and-aft direction shall not be constrained. Temporary sleeving shall not modify tension in the lifeline.</li> <li>**</li> <li>b) Minimum heights of lifelines and pulpit rails above the working deck and vertical openings:         <ul> <li>iupper: 600 mm (24")</li> <li>iii intermediate: 230 mm (9")</li> <li>**</li> <li>iii vertical opening: no greater than 380 mm (15") except that on a boat with a primary Launch before 1993 where it shall be no greater than 560 mm (22")</li> <li>MoMu3,4</li> <li>iv aboat less than 8.5 m (28') LH may use a single lifeline system with a height between 450 mm (18") and 560 mm (22")</li></ul></li></ul>			
Mo0Mu0,1,2,3,43.13.2Any required watertight bulkhead to be strongly built to take a full head of water pressure without allowing any leakage into the adjacent compartmentMo03.13.3At least two watertight transverse main bulkheads in addition to any bulkheads positioned within the forward and aft 15% of LHMo03.13.4Outside deck access for inspection and pumping shall be provided to every watertight compartment terminated by a hull section bulkhead, except that deck access to extreme end "crash" compartments is not requiredMo03.13.5An access hatch in every required watertight bulkhead (except a "crash" bulkhead). The access hatch shall have means of watertight closure permanently attached to the main panel, or lid, or cover of the hatch. The 	Mo0Mu0,1,2,3,4	3.13.1	-
Mo0Mu0,1,2,3,4       3.13.2       Any required watertight bulkhead to be strongly built to take a full head of water pressure without allowing any leakage into the adjacent compartment         Mo0       3.13.3       At least two watertight transverse main bulkheads in addition to any bulkheads positioned within the forward and aft 15% of LH         Mo0       3.13.4       Outside deck access for inspection and pumping shall be provided to every watertight compartment terminated by a hull section bulkhead, except that deck access to extreme end "crash" compartments is not required         Mo0       3.13.5       An access hatch in every required watertight bulkhead (except a "crash" bulkhead). The access hatch shall have means of watertight closure permanently attached to the main panel, or lid, or cover of the hatch. The closure shall not require tools to operate <b>9 Pulpits, Stanchions, Lifelines</b> ***       a)       Continuous lifelines fixed only at (or near) the bow and stern. However a gate on each side of a boat is permitted. Except at its end fittings and at gates, the movement of a lifeline in a fore-and-aft direction shall not be constrained. Temporary sleeving shall not modify tension in the lifeline.         ***       b)       Minimum heights of lifelines and pulpit rails above the working deck and vertical openings:         ***       i       upper: 600 mm (24")         ***       ii       intermediate: 230 mm (9")         ***       iii       vertical opening: no greater than 380 mm (15") except that on a boat with a Primary Launch before 1993 where it s			
Mo03.13.3At least two watertight transverse main bulkheads in addition to any bulkheads positioned within the forward and aft 15% of LHMo03.13.4Outside deck access for inspection and pumping shall be provided to every watertight compartment terminated by a hull section bulkhead, except that deck access to extreme end "crash" compartments is not requiredMo03.13.5An access hatch in every required watertight bulkhead (except a "crash" bulkhead). The access hatch shall have means of watertight closure permanently attached to the main panel, or lid, or cover of the hatch. The closure shall not require tools to operate***3.14.1Pulpits, Stanchions, Lifelines The perimeter of the deck surrounded by system of lifelines and pulpits as follows:***a)Continuous lifelines fixed only at (or near) the bow and stern. However a gate on each side of a boat is permitted. Except at its end fittings and at gates, the movement of a lifeline in a fore-and-aft direction shall not be constrained. Temporary sleeving shall not modify tension in the lifeline.***b)Minimum heights of lifelines and pulpits of lifelines and pulpit rails above the working deck and vertical opening:***iupper: 600 mm (24")***iiintermediate: 230 mm (9")***iiivertical opening: no greater than 380 mm (15") except that on a boat with a height between 450 mm (18") and 560 mm (22")MoMu3,4iva boat less than 8.5 m (28') LH may use a single lifeline system with a height between 450 mm (18") and sfol mot more than 2.2 m (7'-2 1/2") and shall not pass outboard of supporting stanchions**d)Pulpit and stanchion bases permanently in			
Mo0       3.13.3       At least two watertight transverse main bulkheads in addition to any bulkheads positioned within the forward and aft 15% of LH         Mo0       3.13.4       Outside deck access for inspection and pumping shall be provided to every watertight compartment terminated by a hull section bulkhead, except that deck access to extreme end "crash" compartments is not required         Mo0       3.13.5       An access hatch in every required watertight bulkhead (except a "crash" bulkhead). The access hatch shall have means of watertight closure permanently attached to the main panel, or lid, or cover of the hatch. The closure shall not require tools to operate <b>3.14 Pulpits, Stanchions, Lifelines</b> **       a)       Continuous lifelines fixed only at (or near) the bow and stern. However a gate on each side of a boat is permitted. Except at its end fittings and at gates, the movement of a lifeline in a fore-and-aft direction shall not be constrained. Temporary sleeving shall not modify tension in the lifeline.         **       i       upper: 600 mm (24")         **       ii       intermediate: 230 mm (9")         ***       iii       vertical opening: no greater than 380 mm (15") except that on a boat with a height between 450 mm (18") and shol mot z2"         ***       iii       vertical opening: no greater than 380 mm (15") except that on a boat with a height between 450 mm (18") and s60 mm (22")         ***       iii       vertical opening: no greater than 380 mm (15") except that on a boat with a height between 450 mm (18") and s60 mm (22")	Mo0Mu0,1,2,3,4	3.13.2	
Mo03.13.4Dutside deck access for inspection and pumping shall be provided to every watertight compartment terminated by a hull section bulkhead, except that deck access to extreme end "crash" compartments is not requiredMo03.13.5An access hatch in every required watertight bulkhead (except a "crash" bulkhead). The access hatch shall have means of watertight closure permanently attached to the main panel, or lid, or cover of the hatch. The closure shall not require tools to operate**3.14Pulpits, Stanchions, Lifelines**a)Continuous lifelines fixed only at (or near) the bow and stern. However a gate on each side of a boat is permitted. Except at its end fittings and at gates, the movement of a lifeline in a fore-and-aft direction shall not be constrained. Temporary sleeving shall not modify tension in the lifeline.**b)Minimum heights of lifelines and pulpit rails above the working deck and vertical openings:**iupper: 600 mm (24")**iiintermediate: 230 mm (9")**iiiop greater than 380 mm (15") except that on a boat with a height between 450 mm (18") and 560 mm (22")MoMu3,4iva boat less than 8.5 m (28") LH may use a single lifeline system with a height between 450 mm (18") and 560 nm (22")**d)Pulpit and stanchion bases permanently installed with pulpits and stanchions	MoO	2 1 2 2	
Mo03.13.5watertight compartment terminated by a hull section bulkhead, except that deck access to extreme end "crash" compartments is not required An access hatch in every required watertight bulkhead (except a "crash" bulkhead). The access hatch shall have means of watertight closure permanently attached to the main panel, or lid, or cover of the hatch. The closure shall not require tools to operate**3.14 <b>Pulpits, Stanchions, Lifelines</b> follows: a)**a)Continuous lifelines fixed only at (or near) the bow and stern. However a gate on each side of a boat is permitted. Except at its end fittings and at gates, the movement of a lifeline in a fore-and-aft direction shall not be constrained. Temporary sleeving shall not modify tension in the lifeline.**b)Minimum heights of lifelines and pulpit rails above the working deck and vertical openings: i i upper: 600 mm (24")**iiupper: 600 mm (9")**iiivertical opening: no greater than 380 mm (15") except that on a boat with a Primary Launch before 1993 where it shall be no greater than 560 mm (22")MoMu3,4iva boat less than 8.5 m (28") LH may use a single lifeline system with a height between 450 mm (18") and 560 nm (22")**d)Pulpit and stanchion bases permanently installed with pulpits and stanchions			bulkheads positioned within the forward and aft 15% of LH
Mo03.13.5deck access to extreme end "crash" compartments is not required An access hatch in every required watertight bulkhead (except a "crash" bulkhead). The access hatch shall have means of watertight closure permanently attached to the main panel, or lid, or cover of the hatch. The closure shall not require tools to operate**3.14Pulpits, Stanchions, Lifelines**a)Continuous lifelines fixed only at (or near) the bow and stern. However a gate on each side of a boat is permitted. Except at its end fittings and at gates, the movement of a lifelines and pulpit tension in the lifeline.**b)Minimum heights of lifelines and pulpit rails above the working deck and vertical openings: iiiiii intermediate: 230 mm (9")**iiivertical opening: no greater than 380 mm (15") except that on a boat with a Primary Launch before 1993 where it shall be no greater than 560 mm (22")**c)Lifelines permanently supported at intervals of not more than 2.2 m (7'-2 1/2") and shall not pass outboard of supporting stanchions**d)Pulpit and stanchion bases permanently installed with pulpits and stanchions	Mo0	3.13.4	
Mo03.13.5An access hatch in every required watertight bulkhead (except a "crash" bulkhead). The access hatch shall have means of watertight closure permanently attached to the main panel, or lid, or cover of the hatch. The closure shall not require tools to operate**3.14Pulpits, Stanchions, Lifelines**a)Continuous lifelines fixed only at (or near) the bow and stern. However a gate on each side of a boat is permitted. Except at its end fittings and at gates, the movement of a lifeline in a fore-and-aft direction shall not be constrained. Temporary sleeving shall not modify tension in the lifeline.**b)Minimum heights of lifelines and pulpit rails above the working deck and vertical openings:**iupper: 600 mm (24")**iiintermediate: 230 mm (9")**iiivertical opening: no greater than 380 mm (15") except that on a boat with a Primary Launch before 1993 where it shall be no greater than 560 mm (22")**c)Lifelines permanently supported at intervals of not more than 2.2 m (7'-2 1/2") and shall not pass outboard of supporting stanchions**d)Pulpit and stanchion bases permanently installed with pulpits and stanchions			
**3.14Pulpits, Stanchions, Lifelines**3.14.1The perimeter of the deck surrounded by system of lifelines and pulpits as follows:**a)Continuous lifelines fixed only at (or near) the bow and stern. However a gate on each side of a boat is permitted. Except at its end fittings and at gates, the movement of a lifeline in a fore-and-aft direction shall not be constrained. Temporary sleeving shall not modify tension in the lifeline.**b)Minimum heights of lifelines and pulpit rails above the working deck and vertical openings:**iupper: 600 mm (24")**iiintermediate: 230 mm (9")**iiivertical opening: no greater than 380 mm (15") except that on a boat with a Primary Launch before 1993 where it shall be no greater than 560 mm (22")MoMu3,4iva boat less than 8.5 m (28') LH may use a single lifeline system with a height between 450 mm (18") and 560 mm (22")**c)Lifelines permanently supported at intervals of not more than 2.2 m (7'-2 1/2") and shall not pass outboard of supporting stanchions**d)Pulpit and stanchion bases permanently installed with pulpits and stanchions	Mo0	3.13.5	
setclosure shall not require tools to operate3.14Pulpits, Stanchions, Lifelines**3.14.1The perimeter of the deck surrounded by system of lifelines and pulpits as follows:**a)Continuous lifelines fixed only at (or near) the bow and stern. However a gate on each side of a boat is permitted. Except at its end fittings and at gates, the movement of a lifeline in a fore-and-aft direction shall not be constrained. Temporary sleeving shall not modify tension in the lifeline.**b)Minimum heights of lifelines and pulpit rails above the working deck and vertical openings:**iupper: 600 mm (24")**iiintermediate: 230 mm (9")**iiivertical opening: no greater than 380 mm (15") except that on a boat with a Primary Launch before 1993 where it shall be no greater than 560 mm (22")MoMu3,4iva boat less than 8.5 m (28') LH may use a single lifeline system with a height between 450 mm (18") and 560 mm (22")**c)Lifelines permanently supported at intervals of not more than 2.2 m (7'-2 1/2") and shall not pass outboard of supporting stanchions**d)Pulpit and stanchion bases permanently installed with pulpits and stanchions			bulkhead). The access hatch shall have means of watertight closure
3.14Pulpits, Stanchions, Lifelines**3.14.1The perimeter of the deck surrounded by system of lifelines and pulpits as follows:**a)Continuous lifelines fixed only at (or near) the bow and stern. However a gate on each side of a boat is permitted. Except at its end fittings and at gates, the movement of a lifeline in a fore-and-aft direction shall not be constrained. Temporary sleeving shall not modify tension in the lifeline.**b)Minimum heights of lifelines and pulpit rails above the working deck and vertical openings:**iupper: 600 mm (24")**iiintermediate: 230 mm (9")**iiivertical opening: no greater than 380 mm (15") except that on a boat with a Primary Launch before 1993 where it shall be no greater than 560 mm (22")MoMu3,4iva boat less than 8.5 m (28') LH may use a single lifeline system with a height between 450 mm (18") and 560 mm (22")**c)Lifelines permanently supported at intervals of not more than 2.2 m (7'-2 1/2") and shall not pass outboard of supporting stanchions**d)Pulpit and stanchion bases permanently installed with pulpits and stanchions			
<ul> <li>** 3.14.1 The perimeter of the deck surrounded by system of lifelines and pulpits as follows:</li> <li>** a) Continuous lifelines fixed only at (or near) the bow and stern. However a gate on each side of a boat is permitted. Except at its end fittings and at gates, the movement of a lifeline in a fore-and-aft direction shall not be constrained. Temporary sleeving shall not modify tension in the lifeline.</li> <li>** b) Minimum heights of lifelines and pulpit rails above the working deck and vertical openings:</li> <li>** i upper: 600 mm (24")</li> <li>** ii intermediate: 230 mm (9")</li> <li>** iii vertical opening: no greater than 380 mm (15") except that on a boat with a Primary Launch before 1993 where it shall be no greater than 560 mm (22")</li> <li>MoMu3,4 iv a boat less than 8.5 m (28') LH may use a single lifeline system with a height between 450 mm (18") and 560 mm (22")</li> <li>** c) Lifelines permanently supported at intervals of not more than 2.2 m (7'-2 1/2") and shall not pass outboard of supporting stanchions</li> <li>** d) Pulpit and stanchion bases permanently installed with pulpits and stanchions</li> </ul>			
<ul> <li>follows:</li> <li>a) Continuous lifelines fixed only at (or near) the bow and stern. However a gate on each side of a boat is permitted. Except at its end fittings and at gates, the movement of a lifeline in a fore-and-aft direction shall not be constrained. Temporary sleeving shall not modify tension in the lifeline.</li> <li>**</li> <li>b) Minimum heights of lifelines and pulpit rails above the working deck and vertical openings:</li> <li>**</li> <li>i upper: 600 mm (24")</li> <li>**</li> <li>ii intermediate: 230 mm (9")</li> <li>**</li> <li>iii vertical opening: no greater than 380 mm (15") except that on a boat with a Primary Launch before 1993 where it shall be no greater than 560 mm (22")</li> <li>MoMu3,4</li> <li>iv a boat less than 8.5 m (28') LH may use a single lifeline system with a height between 450 mm (18") and 560 mm (22")</li> <li>**</li> <li>c) Lifelines permanently supported at intervals of not more than 2.2 m (7'-2 1/2") and shall not pass outboard of supporting stanchions</li> <li>**</li> <li>d) Pulpit and stanchion bases permanently installed with pulpits and stanchions</li> </ul>	**		
gate on each side of a boat is permitted. Except at its end fittings and at gates, the movement of a lifeline in a fore-and-aft direction shall not be constrained. Temporary sleeving shall not modify tension in the lifeline.**b)Minimum heights of lifelines and pulpit rails above the working deck and vertical openings: ii**iupper: 600 mm (24") iii**iiintermediate: 230 mm (9")**iiivertical opening: no greater than 380 mm (15") except that on a boat with a Primary Launch before 1993 where it shall be no greater than 560 mm (22")MoMu3,4iva boat less than 8.5 m (28') LH may use a single lifeline system with a height between 450 mm (18") and 560 mm (22")**c)Lifelines permanently supported at intervals of not more than 2.2 m (7'-2 1/2") and shall not pass outboard of supporting stanchions**d)Pulpit and stanchion bases permanently installed with pulpits and stanchions	**	3.14.1	
**gates, the movement of a lifeline in a fore-and-aft direction shall not be constrained. Temporary sleeving shall not modify tension in the lifeline.**b)Minimum heights of lifelines and pulpit rails above the working deck and vertical openings:**iupper: 600 mm (24")**iiintermediate: 230 mm (9")**iiivertical opening: no greater than 380 mm (15") except that on a boat with a Primary Launch before 1993 where it shall be no greater than 560 mm (22")MoMu3,4iva boat less than 8.5 m (28') LH may use a single lifeline system with a height between 450 mm (18") and 560 mm (22")**c)Lifelines permanently supported at intervals of not more than 2.2 m (7'-2 1/2") and shall not pass outboard of supporting stanchions**d)Pulpit and stanchion bases permanently installed with pulpits and stanchions	**	a)	
**b)Constrained. Temporary sleeving shall not modify tension in the lifeline.**b)Minimum heights of lifelines and pulpit rails above the working deck and vertical openings:**iupper: 600 mm (24")**iiintermediate: 230 mm (9")**iiivertical opening: no greater than 380 mm (15") except that on a boat with a Primary Launch before 1993 where it shall be no greater than 560 mm (22")MoMu3,4iva boat less than 8.5 m (28') LH may use a single lifeline system with a height between 450 mm (18") and 560 mm (22")**c)Lifelines permanently supported at intervals of not more than 2.2 m (7'-2 1/2") and shall not pass outboard of supporting stanchions**d)Pulpit and stanchion bases permanently installed with pulpits and stanchions			
<ul> <li>**</li> <li>b) Minimum heights of lifelines and pulpit rails above the working deck and vertical openings:</li> <li>**</li> <li>i upper: 600 mm (24")</li> <li>**</li> <li>ii intermediate: 230 mm (9")</li> <li>**</li> <li>iii vertical opening: no greater than 380 mm (15") except that on a boat with a Primary Launch before 1993 where it shall be no greater than 560 mm (22")</li> <li>MoMu3,4</li> <li>iv a boat less than 8.5 m (28') LH may use a single lifeline system with a height between 450 mm (18") and 560 mm (22")</li> <li>**</li> <li>c) Lifelines permanently supported at intervals of not more than 2.2 m (7'-2 1/2") and shall not pass outboard of supporting stanchions</li> <li>**</li> <li>d) Pulpit and stanchion bases permanently installed with pulpits and stanchions</li> </ul>			
**ivertical openings: upper: 600 mm (24")**iiintermediate: 230 mm (9")**iiivertical opening: no greater than 380 mm (15") except that on a boat with a Primary Launch before 1993 where it shall be no greater than 560 mm (22")MoMu3,4iva boat less than 8.5 m (28') LH may use a single lifeline system with a height between 450 mm (18") and 560 mm (22")**c)Lifelines permanently supported at intervals of not more than 2.2 m (7'-2 1/2") and shall not pass outboard of supporting stanchions**d)Pulpit and stanchion bases permanently installed with pulpits and stanchions	**		
<ul> <li>i upper: 600 mm (24")</li> <li>ii intermediate: 230 mm (9")</li> <li>vertical opening: no greater than 380 mm (15") except that on a boat with a Primary Launch before 1993 where it shall be no greater than 560 mm (22")</li> <li>MoMu3,4</li> <li>iv a boat less than 8.5 m (28') LH may use a single lifeline system with a height between 450 mm (18") and 560 mm (22")</li> <li>c) Lifelines permanently supported at intervals of not more than 2.2 m (7'-2 1/2") and shall not pass outboard of supporting stanchions</li> <li>**</li> <li>d) Pulpit and stanchion bases permanently installed with pulpits and stanchions</li> </ul>	**	b)	
<ul> <li>intermediate: 230 mm (9")</li> <li>iv ertical opening: no greater than 380 mm (15") except that on a boat with a Primary Launch before 1993 where it shall be no greater than 560 mm (22")</li> <li>MoMu3,4</li> <li>iv a boat less than 8.5 m (28') LH may use a single lifeline system with a height between 450 mm (18") and 560 mm (22")</li> <li>C) Lifelines permanently supported at intervals of not more than 2.2 m (7'-2 1/2") and shall not pass outboard of supporting stanchions</li> <li>Pulpit and stanchion bases permanently installed with pulpits and stanchions</li> </ul>	**		
**iiivertical opening: no greater than 380 mm (15") except that on a boat with a Primary Launch before 1993 where it shall be no greater than 560 mm (22")MoMu3,4iva boat less than 8.5 m (28') LH may use a single lifeline system with a height between 450 mm (18") and 560 mm (22")**c)Lifelines permanently supported at intervals of not more than 2.2 m (7'-2 1/2") and shall not pass outboard of supporting stanchions**d)Pulpit and stanchion bases permanently installed with pulpits and stanchions		-	
MoMu3,4ivPrimary Launch before 1993 where it shall be no greater than 560 mm (22") a boat less than 8.5 m (28') LH may use a single lifeline system with a height between 450 mm (18") and 560 mm (22")**c)Lifelines permanently supported at intervals of not more than 2.2 m (7'-2 1/2") and shall not pass outboard of supporting stanchions**d)Pulpit and stanchion bases permanently installed with pulpits and stanchions			
MoMu3,4iva boat less than 8.5 m (28') LH may use a single lifeline system with a height between 450 mm (18") and 560 mm (22")**c)Lifelines permanently supported at intervals of not more than 2.2 m (7'-2 1/2") and shall not pass outboard of supporting stanchions**d)Pulpit and stanchion bases permanently installed with pulpits and stanchions			
<ul> <li>height between 450 mm (18") and 560 mm (22")</li> <li>Lifelines permanently supported at intervals of not more than 2.2 m (7'-2 1/2") and shall not pass outboard of supporting stanchions</li> <li>Pulpit and stanchion bases permanently installed with pulpits and stanchions</li> </ul>	MoMu3,4	iv	
<ul><li>1/2") and shall not pass outboard of supporting stanchions</li><li>Pulpit and stanchion bases permanently installed with pulpits and stanchions</li></ul>			
** d) Pulpit and stanchion bases permanently installed with pulpits and stanchions	**	c)	Lifelines permanently supported at intervals of not more than 2.2 m (7'-2
d) i dipit dila staticition bases permanentry installed with pulpits and staticitions			
mechanically retained in their bases	**	d)	
			mechanically retained in their bases

**	e)	The outside of pulpit and stanchion base tubes no further inboard from the edge of the working deck than 5% of maximum beam or 150 mm (6"), whichever is greater, nor further outboard than the edge of the working deck
**	f)	Stanchions straight and vertical except that:
**	i	within the first 50 mm $(2'')$ from the deck, stanchions shall not be displaced horizontally from the point at which they emerge from the deck or stanchion base by more than 10 mm $(3/8'')$
**	ii	stanchions may be angled to not more than 10° from vertical at any point above 50 mm (2") from the deck
**	g)	A bow pulpit may be open provided the opening between the pulpit and any part of the boat does not exceed 360 mm (14")
**		Ø360 mm
		Figure 2 - Diagram Showing Pulpit Opening
**	h)	Lifelines may terminate at or pass through adequately braced stanchions set
**		inside and overlapping the bow pulpit
ጥጥ	i)	When a deflecting force of 4 kg (8.8 #) is applied to a lifeline at the mid- point of the longest span between supports that are aft of the mast, the
		deflection shall not exceed:
**	i	50 mm (2") for an upper or single lifeline
**	ii	120 mm (4 <sup>3</sup> / <sub>4</sub> ") for an intermediate lifeline
	3.14.2	Special Requirements for Pulpits, Stanchions, Lifelines on
Mu0,1,2,3,4	a)	Multihulls When on a boat it is impractical to precisely follow OSR regarding pulpits,
Mu0,1,2,3,4	<i>a)</i>	stanchions, lifelines, the regulations for monohulls shall be followed as closely as possible
	3.14.3	Spare number
	3.14.4	Spare number
	3,14.5	Spare number
	3.14.6	Lifeline Specifications
Mo0,1,2,3 Mo4Mu**	a)	Lifelines of stranded stainless steel wire Lifelines of either:
Mo4Mu**	a) i	stranded stainless steel wire
Mo4Mu**	ii	HMPE
**	b)	The minimum diameter is specified in table 8 below
**	c)	Stainless steel lifelines shall be uncoated and used without close-fitting sleeving, however, temporary sleeving may be fitted provided it is regularly removed for inspection.
**	d)	A lanyard of synthetic rope may be used to secure lifelines provided the gap it closes does not exceed 100 mm (4"). This lanyard shall be replaced annually
**	e)	All components of the lifeline enclosure system shall have a breaking
		strength no less than the lifeline

Mo4Mu**			it shall be protected from	
**		accordance with the Table 8	manufacturer's recommen	ded procedures
	LH	Wire Min. lifeline diameter	HMPE rope (Single braid) min. lifeline diameter	HMPE Core (Braid on braid) min. lifeline diameter
	under 8.5m (28	3mm (1/8")	4mm (5/32")	4mm (5/32")
	8.5m - 13m	4mm (5/32")	5mm (3/16")	5mm (3/16")
	over 13m (42' 8")	5mm (3/16")	5mm (3/16")	5mm (3/16")
	3.15	Multihull Nets or 1	Trampolines	-
Mu0,1,2,3,4	3.15.1		"trampoline" are interchar	aceable. A net shall be
				igeable. A net shall be.
Mu0,1,2,3,4		essentially horizonta		washia fahria ar maah with
Mu0,1,2,3,4				neable fabric, or mesh with
			than 5 cm (2") in any dime	•
		-	-	etween a net and a boat shall
		present no risk of fo		
Mu0,1,2,3,4		and shall be fine-stit	ched to a bolt rope	nd longitudinal support lines
Mu0,1,2,3,4		-	-	n normal working conditions
			apsize when the boat is in	verted.
	3.15.2	Trimarans with Do	ouble Crossbeams	
		A trimaran with doub	ole crossbeams shall have i	nets on each side covering:
Mu0,1,2,3,4	a)	the area formed by t	he crossbeams, central hu	ll and outriggers
Mu0,1,2,3,4			by the aft end of the centr	
			eam, and the intersection of	
Mu0,1,2,3,4			by the aftermost part of th	ne cockpit or steering position
				ch after crossbeam, and the
			ossbeam and the central h	
Mu0,1,2,3,4				bit coamings and/or lifelines
1100,1,2,0,1			mply with the minimum he	
		3.14		eight requirements in OSK
	3.15.3		ngla Crasshaama	
M. 0 1 2 2 4		Trimarans with Si	-	a sha la shuus sa tha a santus la sull
Mu0,1,2,3,4				nets between the central hull
			on each side between two s	
				r, respectively to the aft end
				rmost point of the cockpit or
			the central hull (whichever	is furthest aft)
		Catamarans		
Mu0,1,2,3,4		A catamaran shall ha	ave nets covering the area	defined:
Mu0,1,2,3,4	3.16.1 a)	laterally by the hulls;	; and	
Mu0,1,2,3,4	3.16.2	longitudinally by trar	nsverse stations through th	e forestay base, and the
				However, a catamaran with a
			immersed) may satisfy the	
		Toe Rail or Foot -		
Mo0,1,2,3	3.17.1		d toe rail of minimum heigl	at 25 mm $(1'')$ located as
. 100/1/2/0			to the stanchion bases, aro	
Ma0 1 2 2			of botwoon 25 50 mm (1)	W high is normitted in line of
Mo0,1,2,3				2") high is permitted in lieu of
			with Primary Launch before	2 1984.
		Toilet		
MoMu0,1,2		Permanently installed		
MoMu3,4	3.18.2	Permanently installed	d toilet or fitted bucket	
		<b>F</b>	11 of 22	

	3.19	Bunks
MoMu0	3.19.1	Permanently installed bunk for each crewmember
MoMu1,2,3,4	3.19.2	Permanently installed bunks
	3.20	Cooking Facilities
MoMu0,1,2,3		Permanently installed cooking stove, capable of being operated safely at
		sea, with fuel shutoff control
	3.21	Drinking Water Tanks & Drinking Water
	3.21.1	Drinking Water Tanks
MoMu0	a)	Permanently installed delivery pump and water tanks dividing the water
		supply into at least three compartments
MoMu1	a)	Permanently installed delivery pump and water tanks dividing the water
	- /	supply into at least two compartments
MoMu2,3	a)	Permanently installed delivery pump and water tank(s)
/-	3.21.2	Drinking Water
MoMu0	a)	Equipment (which may include watermakers and tanks containing water)
		permanently installed to provide at least 3 I (0.8 US Gal) of drinking water
		per person per day for the likely duration of the voyage
	3.21.3	Emergency Drinking Water
MoMu1,2,3	a)	At least 9 I (2.4 US Gal) of drinking water for emergency use in a dedicated
		and sealed container or container(s)
MoMu0	b)	in the absence of a power driven watermaker, at least 1 I (0.26 US Gal) per
	-)	person per day in at least two separate containers shall be provided for the
		expected duration of the voyage
MoMu0	c)	when a power-driven watermaker is on board, at least 500 ml (0.13 US Gal)
	-)	per person per day in at least two separate containers shall be provided for
		the expected duration of the voyage
MoMu0	d)	facilities shall be provided to collect rainwater for drinking purposes
	α)	including when dismasted
	3.22	Hand Holds
**		Adequate hand holds fitted below deck
	3.23	Bilge Pumps and Buckets
**	3.23.1 a)	two strong buckets, each with a lanyard and of at least 9 l (2.4 US Gal)
	00 0.)	capacity
Mo0,1,2	b)	two permanently installed manual bilge pumps, one operable from above,
//	- /	the other from below deck
Mo3Mu0,1,2	b)	one permanently installed manual bilge pump
Mo4	b)	one manual bilge pump
Mu0,1,2,3,4	c)	provision to pump out all watertight compartments (except those filled with
	-7	impermeable buoyancy).
**	3.23.2	All required permanently installed bilge pumps shall be operable with all
		cockpit seats, hatches and companionways shut and with permanently
		installed discharge pipe(s) of sufficient capacity
**	3.23.3	Bilge pumps shall not be connected to cockpit drains and shall not discharge
		into a Closed Cockpit
**	3.23.4	Bilge pumps shall be readily accessible for maintenance and for clearing out
		debris
**	3.23.5	All removable bilge pump handles retained by a lanyard
	3.24	Compass
MoMu0,1,2,3	a)	Marine magnetic compass capable of being used as a steering compass:
**	b)	Permanently installed marine magnetic steering compass, independent of
		any power supply, correctly adjusted with deviation card
MoMu0,1,2,3	c)	a second compass which may be hand-held and/or electronic
MoMu0,1,2,3	c) <b>3.25</b>	a second compass which may be hand-heid and/or electronic Halyards.
**		
	3.25	Halyards.
**	<b>3.25</b> a)	Halyards. A minimum of two halyards, each capable of hoisting a sail, on each mast

	3.26	Bow Fairlead
Mo0	0.20	Bow fairlead, closed or closable and a cleat or securing arrangement,
		suitable for towing, permanently installed
	3.27	Navigation Lights
	3.27.1	that conform to the International Regulations for Preventing Collisions at
	5.27.1	Sea (Part C and Technical Annex I) and shall be exhibited as required by
		those regulations.
**	3.27.2	mounted above sheerline and so that they will not be masked by sails or the
	5.27.2	heeling of the boat
MoMu0,1,2,3	3.27.3	reserve lights having the same specifications as above, and that can be
1101100,1,2,3	5.27.5	powered independently
**	3.27.4	spare bulbs (not required for LED)
	3.28	Engines, Generators, Fuel
	3.28.1	Propulsion Engines
**	a)	engines and associated systems installed in accordance with their
	u)	manufacturers' guidelines and suitable for the size and intended use of the
		boat
MoMu0,1,2,3	b)	an engine which provides a minimum speed in knots of (1.8 x $\sqrt{LWL}$ in
1101100,1,2,3	5)	metres) or ( $\sqrt{LWL}$ in feet)
Mo0,1,2Mu0	c)	inboard engine
Mu1,2,3	c)	inboard engine, however if less than 12.0 m (39'-4") LH either an inboard
1101/2/0	C)	engine, or an outboard engine together with permanently installed power
		supply systems
Mo3	c)	either an inboard or outboard engine, with associated power supply
1105	C)	systems, all securely fastened
**	d)	an inboard combustion engine shall have a permanently installed exhaust,
	u)	cooling system, fuel supply, fuel tank(s) and shall have adequate heavy
		weather protection
**	e)	an inboard electrical engine, when fitted, shall be provided with a
	٣,	permanently installed power supply, adequate heavy weather protection and
		have an engine control system.
	3.28.2	Generator
**	0.20.2	If an optional generator separate from the propulsion engine is carried, it
		shall be installed in accordance with the manufacturer's guidelines
	3.28.3	Liquid Fuel Systems
MoMu0,1,2,3	a)	All fuel tanks for storage of liquid fuels shall be rigid (but may have
, , , ,	,	permanently installed flexible linings) and shall have a shutoff valve
MoMu0,1,2,3	b)	At the start a boat with a combustion engine shall carry sufficient fuel to
	,	meet charging requirements for the duration of the race and to motor at the
		above minimum speed for at least 5 hours
	3.28.4	Battery Systems
MoMu0,1,2,3	a)	a dedicated engine/generator starting battery when an electric starter is the
		only method for starting the engine and/or separate generator
**	b)	batteries installed after 2011 shall be of the sealed type from which liquid
		electrolyte cannot escape
**	c)	At the start a boat with an electric engine shall carry sufficient capacity to
		meet electrical requirements for the duration of the race and to motor at the
		above minimum speed for at least 5 hours
	3.29	Communications Equipment, GPS, Radar, AIS
MoMu0,1,2,3	3.29.1	a marine radio transceiver with an emergency antenna when the regular
		antenna depends upon the mast
MoMu0,1,2,3	3.29.2	if the marine radio transceiver is a VHF:
MoMu0,1,2,3	a)	a minimum rated output power of 25 W
MoMu0,1,2	b)	a masthead antenna not less than 38 cm (15") in length and co-axial feeder
M M 2		cable with not more than 40% power loss
MoMu3	b)	a masthead antenna and co-axial feeder cable with not more than 40%
		power loss

MoMu1,2,3 MoMu1,2,3	c) d)	be DSC capable if installed after 2015 DSC capable VHF transceivers shall be programmed with an assigned MMSI (unique to the boat), be connected to a GPS receiver and be capable of making distress alert calls as well as sending and receiving a DSC position
MoMu0	e)	report with another DSC equipped station a marine VHF DSC radio covering all international and US marine channels and meeting ITU class D
MoMu0	3.29.3 a)	at least two hand-held satellite telephones, watertight or with waterproof covers and internal batteries. When not in use each to be stowed in a grab bag (see OSR 4.21)
MoMu1	3.29.3 b)	One hand-held satellite telephone, watertight or with waterproof cover and internal battery.
MoMu0	3.29.4	at least two hand-held marine VHF transceivers each with min 5 W output power, watertight or with waterproof covers. When not in use to be stowed in a grab bag (see OSR 4.21)
MoMu1,2,3,4	3.29.5	a hand-held marine VHF transceiver, watertight or with a waterproof cover. When not in use to be stowed in a grab bag or emergency container (see OSR 4.21)
**	3.29.6	a second radio receiver, which may be the handheld VHF in 3.29.5 above, capable of receiving weather bulletins
MoMu0	3.29.7	a direction-finding radio receiver operating on 121.5 MHz to take a bearing on a PLB or EPIRB, or an alternative device for crew overboard location when each crew member has an appropriate personal unit (see OSR 4.22.1);
MoMu3	3.29.8	a GPS
MoMu0	3.29.9	a satellite device able to send and receive data and a tracking device shall be permanently installed and permanently powered up for the duration of the race and for which the race committee shall have polling authority.
MoMu0	3.29.10	an MF/HF marine SSB transceiver (GMDSS/DSC) with at least 125 W transmitter power and frequency range from at least 1.6 to 29.9 MHz with permanently installed antenna and earth.
MoMu0 MoMu0	3.29.11 a)	an active radar set permanently installed either: a pulse (magnetron) unit with not less than 4 kW PEP and an antenna unit
MoMu0	b)	with a maximum dimension not less than 533 mm; or a frequency modulated continuous wave (FMCW) Broadband Radar <sup>™</sup> unit. The radar antenna unit shall remain essentially horizontal when the boat is heeled and at least 7 m (23') above the water. Installations in place before January 2006 shall comply as closely as possible with OSR 3.29.11 a).
Mu0 Mo0,1,2,3Mu1,2,3	3.29.12 3.29.13	a class A AIS Transponder which either: an AIS Transponder which either:
MoMu0,1,2,3	a)	shares the masthead VHF antenna via a low loss AIS antenna splitter; or
MoMu0,1,2,3	b)	has a dedicated AIS antenna not less than 38 cm $(15'')$ in length mounted with its base not less than 3 m $(10')$ above the Waterline and co-axial feeder cable with not more than 40% power loss
	SECTION	<b>4 - PORTABLE EQUIPMENT</b> A boat shall have:
	4.01	Sail Letters & Numbers
** MoMu0,1,2,3	4.01.1 4.01.2	Identification on sails which complies with RRS 77 and RRS Appendix G An alternative means of displaying identification as required under RRS Appendix G for a mainsail, to be displayed when none of the numbered sails
		are set
MoMu0	<b>4.02</b> 4.02.1	<b>Search and Rescue Visibility</b> A 4 m <sup>2</sup> (43 ft <sup>2</sup> ) area of highly-visible pink, orange or yellow on the
		coachroof and/or deck
Mo1Mu1,2	4.02.1	A 1 m <sup>2</sup> (11 ft <sup>2</sup> ) solid area of highly-visible pink, orange or yellow capable of being displayed on the coachroof and/or deck.

Mu0,1,2,3,4	4.02.2	A 1 m <sup>2</sup> (11 ft <sup>2</sup> ) area of highly-visible pink, orange or yellow showing when the boat is inverted
state	4.03	Soft Wood Plugs
**	4.04	A tapered soft wood plug stowed adjacent to every through-hull opening Jackstays and Clipping Points
MoMu0,1,2,3	4.04.1	Permanently Installed fittings for jackstay ends and clipping points
MoMu0,1,2,3	4.04.2	Jackstays which shall:
MoMu0,1,2,3	a)	be independent on each side of the deck
MoMu0,1,2,3	b)	enable a crewmember to move readily between the working areas on deck and the cockpit(s) with the minimum of clipping and unclipping operations
MoMu0,1,2,3	c)	have a breaking strength of 2040 kg (4500#) and be uncoated and non- sleeved stainless steel 1 x 19 wire of minimum diameter 5 mm ( $3/16''$ ), webbing or HMPE rope
MoMu0,1,2,3	4.04.3	Clipping points which shall:
MoMu0,1,2,3	a)	be adjacent to stations such as the helm, sheet winches and masts, where crewmembers work
MoMu0,1,2,3	b)	enable a crewmember to clip on before coming on deck and unclip after going below
MoMu0,1,2,3	c)	enable two-thirds of the crew to be simultaneously clipped on without depending on jackstays
Mu0,1,2,3	d)	on a trimaran with a rudder on the outrigger, permit a crewmember to repair the steering mechanism whilst attached to a clipping point
**	4.05	Fire Fighting Equipment
MoMu0	<mark>4.05.1</mark> 4.05.2	A fire blanket adjacent to every cooking device 3 fire extinguishers, each with 2 kg of dry powder or equivalent, in different
Molfido	T.UJ.2	parts of the boat, one system of which is to deal with fire in a machinery space
MoMu1,2,3	4.05.2	2 fire extinguishers, each with 2 kg of dry powder or equivalent, in different parts of the boat
MoMu4	4.05.2	2 fire extinguishers in different parts of the boat
MaMuo	<b>4.06</b>	Anchors
MoMu0 MoMu1,2,3	4.06.1 4.06.2	Anchors, chain and rope which comply with relevant class rules or the rules of a recognised Classification Society (e.g. Lloyd's, DNV, etc.) 2 un-modified anchors that meet the anchor manufacturer's
Μοματίζ	4.00.2	recommendation based on the boat's dimensions with suitable combination of chain and rope, ready for immediate assembly, and ready for deployment within 5 minutes except that for a boat less than 8.5 m (28') LH there shall be 1 anchor meeting the same criteria.
MoMu4	4.06.2	1 un-modified anchor that meets the anchor manufacturer's
		recommendation based on the boat's dimensions with suitable combination of chain and rope, ready for immediate assembly, and ready for deployment
	4 97	within 5 minutes.
**	4.07	Flashlights and Searchlights Watertight lights with spare batteries and bulbs as follows:
MoMu0,1,2,3	a)	a searchlight, suitable for searching for a person overboard at night and for
MoMu0,1,2,3	b)	collision avoidance a flashlight in addition to 4.07 a)
Mu3,4	c)	the watertight flashlight in OSR 4.07 b) shall be stowed in the grab bag or
1103,1	0)	emergency container
MoMu0	d)	a high-intensity heavy duty searchlight powered by the boat's batteries,
		instantly available for use on deck and in the cockpit
**	4.08	<b>First Aid Manual and First Aid Kit</b> A First Aid Manual and First Aid Kit. The contents and storage of the First Aid
		Kit shall reflect the likely conditions and duration of the passage, and the
	4 00	number of crew
**	4.09	<b>Foghorn</b> A foghorn

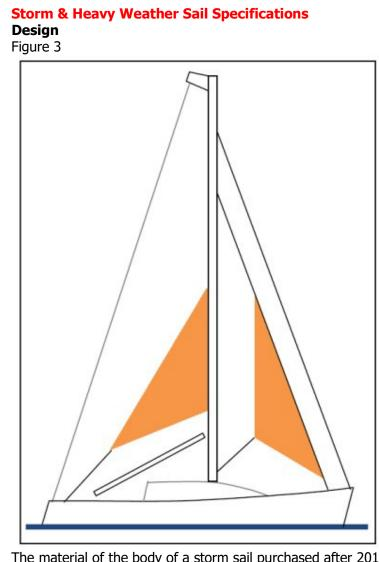
	4.10	Radar Reflector
**	4.10.1	A passive radar reflector with:
**	a)	octahedral circular plates of minimum diameter 30 cm (12"), or
**	b)	octahedral rectangular plates of minimum diagonal dimension 40 cm (16"), or
**	c)	a non-octahedral reflector with a documented Root Mean Square minimum Radar Cross Section (RCS) area of 2 m <sup>2</sup> (22 ft <sup>2</sup> ) from 0-360° of azimuth and $\pm 20^{\circ}$ of heel
MoMu0	4.10.2	A Radar Target Enhancer (RTE) which complies with ISO 8729-2:2009 or equivalent
	4.11	Navigation Equipment
MoMu0,1,2,3	4.11.1	Navigational charts (not solely electronic), light list and chart plotting equipment
MoMu4	4.11.2	Navigational charts, light list and chart plotting equipment. If electronic-only, an independent alternative shall be on board.
-	4.12	Safety Equipment Location Chart
**		A safety equipment location diagram in durable waterproof material, clearly displayed in the main accommodation, marked with the location of principal items of safety equipment
	4.13	Depth, Speed and Distance Instruments
MoMu0,1,2,3	4.13.1	A knotmeter or distance measuring instrument (log)
MoMu,1,2,3,4	4.13.2	A depth sounder
MoMu0	4.13.2	Two independent depth sounders
	4.14 4.15	Spare Number Emergency Steering
MoMu0,1,2,3	<b>4.15</b> 4.15.1	An emergency sceening An emergency tiller capable of being fitted to the rudder stock except when
MoMu0,1,2,3	a)	the principal method of steering is by means of an unbreakable metal tiller
MoMu0,1,2,3	b)	there are two methods (e.g. tillers, wheels) of controlling a rudder, neither of which shares components with the other except for the rudder stock.
MoMu0,1,2,3	4.15.2 <b>4.16</b>	A proven method of emergency steering with the rudder disabled <b>Tools and Spare Parts</b>
**	4.16.1	Tools and spare parts, suitable for the duration and nature of the passage
**	4.16.2	An effective means to quickly disconnect or sever the standing rigging from the boat
	4.17	Boat's name
**		The boat's name on miscellaneous buoyant equipment, such as lifejackets, cushions, lifebuoys, recovery slings, grab bags etc.
	4.18	Retro-reflective material
**		Marine grade retro-reflective material on lifebuoys, recovery slings, liferafts and lifejackets
MaMuo	<b>4.19</b>	EPIRBs
MoMu0 MoMu1,2	4.19.1 4.19.1	Two water and manually activated 406 MHz EPIRBs A water and manually activated 406 MHz EPIRB
MoMu1,2 MoMu0,1,2	4.19.1	A 406 MHz EPIRB registered after 2015 shall include an internal GPS
MoMu0,1,2 MoMu0,1,2	4.19.2	All EPIRBs registered with the appropriate authority associated with the
1101100,1,2		country code in the hexadecimal identification (15 Hex ID) of the beacon. A beacon can be registered online with the Cospas-Sarsat IBRD if the country does not provide a registration facility and the country has allowed direct registration in the IBRD
	4.20 4.20.1	Liferafts Liferaft Construction
MoMu1,2	<b>4.20.1</b> a)	One or more inflatable liferafts with a total capacity to accommodate at least the total number of people on board which complies with:
MoMu1,2	i	SOLAS LSA Code 1997 Chapter IV or later version; or
MoMu1,2 MoMu1,2	ii	ISO 9650-1:2005, Type 1, Group A - Small Craft - Inflatable; or
MoMu1,2	iii	ISAF liferafts manufactured before 2016 until replacement is due at end of
		service life; or

MoMu1,2	iv	ORC liferafts manufactured before 2003 service life	3 until re	placeme	ent is due	at end of
MoMu0	b)	A sufficient number of liferafts so that i lost or rendered unserviceable, sufficier crewmembers				
MoMu0	c) <b>4.20.2</b>	Liferafts shall comply with SOLAS LSA c Minimum Liferaft Equipment	ode 199	7 Chapt	er IV or la	ater version
MoMu0,1,2 MoMu1	a) b)	A SOLAS liferaft shall contain as a minir An ISO 9650 liferaft shall contain as a r hour pack);				than 24
MoMu2	c)	An ISO 9650 liferaft shall contain as a r pack);	ninimum	Pack 2	(less thar	1 24 hour
MoMu1,2	d)	The minimum contents of the ISO lifera Not all items are necessarily packed wit permitted to be carried within an accon shall be in a readily accessible location:	hin the l	iferaft. S	Some item	ns are
	Equipme	ent	Pack	Pack	In	In
			1 >	2 <	liferaft	liferaft or in
			24h	24h		grab bag
	Portable	buoyant baler easily operable by hand	1	1	Х	
	Sponge		2	2	X	
		puoyant paddles with handles (not ed into raft adjacent to an entrance	1	1	X	
	sunscree being ef	Kit including at least 2 tubes of en. All dressings must be capable of fectively used in wet conditions. The kit shall be clearly marked and shall be ble.	1	0		X
	Whistle		1	1	X	
		oof torch with 6 h duration and battery and bulb or complementary	2	1	X	
	Signallin	g mirror	1	1	X	
	Anti-sea	sickness pills, per person	6	6		X
		ness bag with simple effective closure per person	1	1		X
		d flares in accordance with SOLAS LSA apter III, 3.2	6	3	3 min	X
		achute flares in accordance with SOLAS le Chapter III, 3.1	2	2	1 min	X
		protective aids in accordance with SA Code Chapter III, 2.5	2	0		Х
	in any o Repair s	outfit to enable survivors to repair leaks r all of the inflatable compartments. ystems must work when wet and be of being applied during violent motion.	1	1	X	
	robust a connect main ap	p or bellows which shall be simple, and complete, with all necessary ions (loose parts shall be captive to the paratus) ready for instant use to enable pumped into any or all of the	1	1	X	

	inflatab	le compartments. The air pump or				
		shall be designed and built specifically				
		operation by hand				
		g water per person, in containers of	1.5 L	0	X 0.5	va
		each not more than 500mL			L 1.5	Xa
	Food pe	er person	10	0		Х
	<sup>a</sup> Drinki	ng water in the grab bag (if any) may				
		aced with a desalinator device				
	4.20.3	Liferaft Packing and Stowage				
MoMu0,1,2	a)	Each liferaft shall be packed either in:				
MoMu0,1,2	í	a rigid container securely stowed on the	e working	g deck	, in the co	ckpit or in
		an open space; or:				
MoMu0,1,2	ii	a rigid container or valise securely stow				
		locker containing liferaft and abandon s				
M-M-1 2	1.3	accessible and opens onto the cockpit of				
MoMu1,2	b)	In a boat with primary launch before Ju		,	,	
		a valise not exceeding 40 kg securely s companionway	lowed be	elow d	еск айјасе	nt to a
MoMu0,1,2	c)	On a multihull or on a monohull with m	oveable	hallact	the liferaf	t chall he
1101100,1,2	C)	readily deployable whether or not the b				
MoMu0,1,2	d)	The end of each liferaft painter should			tened to th	ne boat
MoMu0,1,2	e)	Each raft shall be capable of being got		-		
, ,	,	seconds				
	4.20.4	Spare Number				
	4.20.5	Liferaft Servicing				
MoMu0,1,2	a)	A liferaft shall be serviced at a manufac	turer au	thorize	ed service s	station at
		the following maximum intervals:				
MoMu0,1,2	i	SOLAS liferafts annually	-			
MoMu0,1,2	ii	ISO 9650 canister packed liferafts every				
MoMu0,1,2	iii	ISO 9650 valise packed liferafts every 3 be serviced annually	s years e	xcept	that hired	literatts shai
MoMu0,1,2	iv	ISAF liferafts annually				
MoMu0,1,2	V	ORC liferafts annually				
MoMu0,1,2	b)	Servicing certificates (original or a copy	) on boa	rd		
1101100/1/2	4.21	Grab Bags	) 011 000	i u		
Mo3Mu3,4		Either a watertight compartment or a g	rab bag,	readil	y accessibl	e whether
		or not the boat is inverted, with the foll	lowing m	inimur	n contents	:
Mo3Mu3,4	a)	a watertight hand-held marine VHF tran	nsceiver	with sp	oare batter	ries
Mo3Mu3,4	b)	a watertight flashlight with spare batter	ries and I	bulb		
Mo3Mu3,4	c)	3 red hand flares				
Mo3Mu3,4	d)	a watertight strobe light with spare bat	teries			
Mo3Mu3,4 **	e)	a knife	h a rant f	1	n at laast	0.1 - 2.1
ጥጥ	f)	If a grab bag is provided it shall have in				
		ft <sup>2</sup> ) area of fluorescent orange colour o the name of the boat, and shall have a				
	4.22	Crew Overboard Identification and			P	
	4.22.1	Locator Beacons		<b>.</b>		
MoMu0	a)	A PLB (Personal Locator Beacon) equip	ped with	406M	hz and 121	L.5Mhz for
	-,	each crew member				
MoMu0,1,2	b)	An AIS personal crew overboard beacon	n for eac	h crew	/ member	
MoMu0	c)	A personal unit in addition to the PLB ir	n OSR 4.2	22.1 b	) if the loca	ation device
		carried by the boat in accordance with			• •	
MoMu0,1,2	d)	Where possible every PLB shall be regis				
		associated with the country code in the	hexadeo	cimal i	dentificatio	n (15 Hex
		Page 18 of 23				

		ID) of t	he beacon. A beacon can be re	gistered online with the Cospas-
				vide a registration facility and the
	4.22.2		has allowed direct registration i ew Overboard Position	n the IBRD.
MoMu0	a)	A GPS		board position, within 10 seconds,
MoMu0	b)	connect which w	ted to an emergency button imn	nediately accessible to a helmsman e accommodation and simultaneously
MoMu1,2	c)	A GPS		board position, within 10 seconds,
MoMu3,4	4.22.3		oy with a self-igniting light, a wh msman and ready for immediate	nistle and a drogue within reach of use
MoMu0,1,2	4.22.3		oy with a self-igniting light, a wh	
MoMu0,1,2	4.22.4	immedi	ate use, a second lifebuoy equip	•
MoMu0,1,2	a)		le, a drogue, a self-igniting light	
MoMu0,1,2	b)		and flag. The pole shall be either	
MoMu0	c)		e of being fully automatically extended of being fully automatically extended of the second s	
MoMu0,1,2	4.22.5			ely on permanent buoyancy (e.g.
	112213	foam)	tone mebuoy shan depend entity	ely on permanent budyancy (e.g.
**	4.22.6	Each in	flatable lifebuoy and any automa d at intervals in accordance with	
**	4.22.7	A heavi	ing line, no less than 6 mm (1/4' eadily accessible to cockpit	
MoMu0,1,2,3	4.22.8		very sling which includes a:	
MoMu0,1,2,3	a)	buoyan	t line of length no less than the	shorter of 4 times LH or 36m (120')
MoMu0,1,2,3	b)	•	cy section (horseshoe) with no l	
MoMu0,1,2,3	c)		im strength capable to hoist a cr	ewmember aboard
**	4.23		chnic and Light Signals	nforming to COLAC LCA Code
			hnic signals shall be provided co r III Visual Signals and not older	than the stamped expiry date (if
			if no expiry date stamped, not o	
	Race Cat		Red Hand Flares LSA III 3.2	Orange Smoke Flares LSA III 3.3
	MoMu0,1	5 /	4	2
	MoMu4	.,2,5		2
	1	Crara	lunch or	2
	4.24 <b>4.25</b>		Number <b>it Knife</b>	
**	7.23	-		curely restrained shall be provided
			accessible from the deck or a co	
	4.26		& Heavy Weather Sail Inven	•
**		the foll	owing storm & heavy weather sa	ils as specified in OSR 4.27:
MoMu0	4.26.1		n trysail (or rotating wing mast if	
MoMu1,2	4.26.1			to reduce the luff by at least 50%
MaMura	4 26 1		ating wing mast if suitable)	to undure the luff built back 400/
MoMu3	4.26.1			to reduce the luff by at least 40%
MoMu4	4.26.1		ating wing mast if suitable)	f by 12.5% or a heavy-weather jib
	1.20.1			avy-weather sail in a boat with no
		foresta		
MoMu0,1,2,3	4.26.2		weather jib	
MoMu0,1,2	4.26.3	storm j	ib	

<mark>4.27</mark> 4.27.1



**	a)	The material of the body of a storm sail purchased after 2013 shall have a
		highly-visible colour (e.g. dayglo pink, orange or yellow)
**	b)	Aromatic polyamides, carbon and similar fibres shall not be used in a trysail
		or storm jib but HMPE and similar materials are permitted
**	c)	Sheeting positions on deck for each storm and heavy-weather sail
**	d)	Sheeting positions for the trysail independent of the boom
**	e)	The maximum area of storm and heavy weather sails shall be lesser of the
		areas below or as specified by the boat designer or sailmaker
**	f)	For sails made after 2011: Storm and heavy weather jib areas calculated as:
		$(0.255 \times \text{luff length } \times (\text{luff perpendicular} + 2 \times \text{half width}))$
	4.27.2	A storm trysail with:
MoMu0,1,2	a)	area not greater than 17.5% mainsail hoist (P) x mainsail foot length (E)
MoMu0,1,2	b)	For sails made after 2011: The storm trysail area calculated as (0.5 x leech
		length x shortest distance between tack point and leech)
MoMu0,1,2	c)	no headboard
MoMu0,1,2	d)	no battens
MoMu0,1,2	e)	sail number and letters on both sides, as large as practicable
MoMu0,1,2	f)	in the case of a boat with an in-mast furling mainsail, the storm trysail shall
		be capable of being set while the mainsail is furled
	4.27.3	A heavy-weather jib (or heavy-weather sail in a boat with no
		forestay) with:
**	a)	area of 13.5% height of the foretriangle squared
**	b)	readily available means, independent of a luff groove, to attach to the stay

	4.27.4	A storm jib with:
MoMu0,1,2	a)	area of 5% (height of the foretriangle) squared
MoMu0,1,2	b)	maximum luff length 65% of height of foretriangle
MoMu0,1,2	c)	permanently attached means, independent of a luff groove, to attach to the
		stay
	4.28	Drogue, Sea Anchor
MoMu0		A drogue for deployment over the stern, or a sea anchor or parachute
		anchor for deployment at the bow, complete with all necessary gear (see
		Appendix K)
	4.29	Deck Bags
Mo0	4.29.1	If permitted by the Notice of Race, Sailing Instructions or Class Rules, bags
		for storing sails on deck shall be:
Mo0	a)	so constructed to ensure rapid draining of water
Mo0	b)	securely fastened in such a way that the integrity of deck fittings e.g.
	4.70	stanchions and lifelines, is not compromised
M-0 1 2	4.30	Emergency Pumps
Mo0,1,2	4.30.1	either fixed or portable pump to remove ingress water from any
Ma0 1 2	->	compartment.
Mo0,1,2	a)	This pump shall:
Mo0,1,2 Mo0,1,2	b)	have a minimum rated capacity of 200 l/min be operated by battery, main engine powered or a separate engine
Mo0,1,2 Mo0,1,2	c) d)	if portable electric-powered, power cables to be terminated with alligator
1100,1,2	u)	clips
Mo0,1,2	e)	have sufficient hose to discharge directly overboard or into the cockpit.
Mo0,1,2	f)	A combination of permanently installed and portable pumps may be
1100,1,2	''	combined to meet the above requirement.
	SECTION	N 5 - PERSONAL EQUIPMENT
		Each crew member shall have:
	5.01	Lifejacket
	0.01	Enclacker
**	5.01.1	A lifejacket which shall:
** **		-
**	5.01.1	A lifejacket which shall: if manufactured before 2012 comply with ISO 12402 - 3 (Level 150) or equivalent, including EN 396 or UL 1180 and:
**	5.01.1	A lifejacket which shall: if manufactured before 2012 comply with ISO 12402 - 3 (Level 150) or equivalent, including EN 396 or UL 1180 and: if inflatable have a gas inflation system
** ** **	5.01.1 a) i	A lifejacket which shall: if manufactured before 2012 comply with ISO 12402 - 3 (Level 150) or equivalent, including EN 396 or UL 1180 and: if inflatable have a gas inflation system have crotch/thigh straps (ride up prevention system (RUPS))
** ** ** MoMu0,1,2	5.01.1 a) i	A lifejacket which shall: if manufactured before 2012 comply with ISO 12402 - 3 (Level 150) or equivalent, including EN 396 or UL 1180 and: if inflatable have a gas inflation system have crotch/thigh straps (ride up prevention system (RUPS)) have an integral safety harness in compliance with OSR 5.02
** ** **	5.01.1 a) i •	A lifejacket which shall: if manufactured before 2012 comply with ISO 12402 - 3 (Level 150) or equivalent, including EN 396 or UL 1180 and: if inflatable have a gas inflation system have crotch/thigh straps (ride up prevention system (RUPS)) have an integral safety harness in compliance with OSR 5.02 if manufactured after 2011 comply with ISO 12402-3 (Level 150) and be
** ** ** MoMu0,1,2	5.01.1 a) i	A lifejacket which shall: if manufactured before 2012 comply with ISO 12402 - 3 (Level 150) or equivalent, including EN 396 or UL 1180 and: if inflatable have a gas inflation system have crotch/thigh straps (ride up prevention system (RUPS)) have an integral safety harness in compliance with OSR 5.02 if manufactured after 2011 comply with ISO 12402-3 (Level 150) and be fitted with a whistle, lifting loop, reflective material automatic/manual gas
** ** MoMu0,1,2 **	5.01.1 a) i • • ii	A lifejacket which shall: if manufactured before 2012 comply with ISO 12402 - 3 (Level 150) or equivalent, including EN 396 or UL 1180 and: if inflatable have a gas inflation system have crotch/thigh straps (ride up prevention system (RUPS)) have an integral safety harness in compliance with OSR 5.02 if manufactured after 2011 comply with ISO 12402-3 (Level 150) and be fitted with a whistle, lifting loop, reflective material automatic/manual gas inflation system
** ** MoMu0,1,2 **	5.01.1 a) i	A lifejacket which shall: if manufactured before 2012 comply with ISO 12402 - 3 (Level 150) or equivalent, including EN 396 or UL 1180 and: if inflatable have a gas inflation system have crotch/thigh straps (ride up prevention system (RUPS)) have an integral safety harness in compliance with OSR 5.02 if manufactured after 2011 comply with ISO 12402-3 (Level 150) and be fitted with a whistle, lifting loop, reflective material automatic/manual gas inflation system crotch/thigh straps (ride up prevention system (RUPS))
** ** MoMu0,1,2 ** MoMu0,1,2	5.01.1 a) i • • ii	A lifejacket which shall: if manufactured before 2012 comply with ISO 12402 - 3 (Level 150) or equivalent, including EN 396 or UL 1180 and: if inflatable have a gas inflation system have crotch/thigh straps (ride up prevention system (RUPS)) have an integral safety harness in compliance with OSR 5.02 if manufactured after 2011 comply with ISO 12402-3 (Level 150) and be fitted with a whistle, lifting loop, reflective material automatic/manual gas inflation system crotch/thigh straps (ride up prevention system (RUPS)) an integral safety harness in compliance with OSR 5.02
** ** MoMu0,1,2 **	5.01.1 a) i • • ii	A lifejacket which shall: if manufactured before 2012 comply with ISO 12402 - 3 (Level 150) or equivalent, including EN 396 or UL 1180 and: if inflatable have a gas inflation system have crotch/thigh straps (ride up prevention system (RUPS)) have an integral safety harness in compliance with OSR 5.02 if manufactured after 2011 comply with ISO 12402-3 (Level 150) and be fitted with a whistle, lifting loop, reflective material automatic/manual gas inflation system crotch/thigh straps (ride up prevention system (RUPS)) an integral safety harness in compliance with OSR 5.02 have an emergency position indicating light in accordance with either ISO
** ** MoMu0,1,2 ** ** MoMu0,1,2 MoMu0,1,2,3	5.01.1 a) i i i b)	A lifejacket which shall: if manufactured before 2012 comply with ISO 12402 - 3 (Level 150) or equivalent, including EN 396 or UL 1180 and: if inflatable have a gas inflation system have crotch/thigh straps (ride up prevention system (RUPS)) have an integral safety harness in compliance with OSR 5.02 if manufactured after 2011 comply with ISO 12402-3 (Level 150) and be fitted with a whistle, lifting loop, reflective material automatic/manual gas inflation system crotch/thigh straps (ride up prevention system (RUPS)) an integral safety harness in compliance with OSR 5.02 have an emergency position indicating light in accordance with either ISO 12402-8 or SOLAS LSA code 2.2.3
** ** MoMu0,1,2 ** MoMu0,1,2 MoMu0,1,2,3 **	5.01.1 a) i i i b) c)	A lifejacket which shall: if manufactured before 2012 comply with ISO 12402 - 3 (Level 150) or equivalent, including EN 396 or UL 1180 and: if inflatable have a gas inflation system have crotch/thigh straps (ride up prevention system (RUPS)) have an integral safety harness in compliance with OSR 5.02 if manufactured after 2011 comply with ISO 12402-3 (Level 150) and be fitted with a whistle, lifting loop, reflective material automatic/manual gas inflation system crotch/thigh straps (ride up prevention system (RUPS)) an integral safety harness in compliance with OSR 5.02 have an emergency position indicating light in accordance with either ISO 12402-8 or SOLAS LSA code 2.2.3 be clearly marked with the boat's or wearer's name
** ** MoMu0,1,2 ** MoMu0,1,2 MoMu0,1,2,3 ** MoMu0,1,2,3	5.01.1 a) i i ii b) c) d)	A lifejacket which shall: if manufactured before 2012 comply with ISO 12402 - 3 (Level 150) or equivalent, including EN 396 or UL 1180 and: if inflatable have a gas inflation system have crotch/thigh straps (ride up prevention system (RUPS)) have an integral safety harness in compliance with OSR 5.02 if manufactured after 2011 comply with ISO 12402-3 (Level 150) and be fitted with a whistle, lifting loop, reflective material automatic/manual gas inflation system crotch/thigh straps (ride up prevention system (RUPS)) an integral safety harness in compliance with OSR 5.02 have an emergency position indicating light in accordance with either ISO 12402-8 or SOLAS LSA code 2.2.3 be clearly marked with the boat's or wearer's name have a sprayhood in accordance with ISO 12402-8
** ** MoMu0,1,2 ** MoMu0,1,2 MoMu0,1,2,3 **	5.01.1 a) i i i b) c)	A lifejacket which shall: if manufactured before 2012 comply with ISO 12402 - 3 (Level 150) or equivalent, including EN 396 or UL 1180 and: if inflatable have a gas inflation system have crotch/thigh straps (ride up prevention system (RUPS)) have an integral safety harness in compliance with OSR 5.02 if manufactured after 2011 comply with ISO 12402-3 (Level 150) and be fitted with a whistle, lifting loop, reflective material automatic/manual gas inflation system crotch/thigh straps (ride up prevention system (RUPS)) an integral safety harness in compliance with OSR 5.02 have an emergency position indicating light in accordance with either ISO 12402-8 or SOLAS LSA code 2.2.3 be clearly marked with the boat's or wearer's name have a sprayhood in accordance with ISO 12402-8 have a PLB unit (as with other types of EPIRB, should be properly registered
** ** MoMu0,1,2 ** MoMu0,1,2 MoMu0,1,2,3 ** MoMu0,1,2,3	5.01.1 a) i i i b) c) d) e)	A lifejacket which shall: if manufactured before 2012 comply with ISO 12402 - 3 (Level 150) or equivalent, including EN 396 or UL 1180 and: if inflatable have a gas inflation system have crotch/thigh straps (ride up prevention system (RUPS)) have an integral safety harness in compliance with OSR 5.02 if manufactured after 2011 comply with ISO 12402-3 (Level 150) and be fitted with a whistle, lifting loop, reflective material automatic/manual gas inflation system crotch/thigh straps (ride up prevention system (RUPS)) an integral safety harness in compliance with OSR 5.02 have an emergency position indicating light in accordance with either ISO 12402-8 or SOLAS LSA code 2.2.3 be clearly marked with the boat's or wearer's name have a sprayhood in accordance with ISO 12402-8 have a PLB unit (as with other types of EPIRB, should be properly registered with the appropriate authority)
** ** MoMu0,1,2 ** MoMu0,1,2,3 ** MoMu0,1,2,3 ** MoMu0,1,2,3 **	5.01.1 a) i i i b) c) d) e) f)	A lifejacket which shall: if manufactured before 2012 comply with ISO 12402 - 3 (Level 150) or equivalent, including EN 396 or UL 1180 and: if inflatable have a gas inflation system have crotch/thigh straps (ride up prevention system (RUPS)) have an integral safety harness in compliance with OSR 5.02 if manufactured after 2011 comply with ISO 12402-3 (Level 150) and be fitted with a whistle, lifting loop, reflective material automatic/manual gas inflation system crotch/thigh straps (ride up prevention system (RUPS)) an integral safety harness in compliance with OSR 5.02 have an emergency position indicating light in accordance with either ISO 12402-8 or SOLAS LSA code 2.2.3 be clearly marked with the boat's or wearer's name have a sprayhood in accordance with ISO 12402-8 have a PLB unit (as with other types of EPIRB, should be properly registered with the appropriate authority) if inflatable, regularly checked for air retention
** ** MoMu0,1,2 ** MoMu0,1,2,3 ** MoMu0,1,2,3 **	5.01.1 a) i i i b) c) d) e)	A lifejacket which shall: if manufactured before 2012 comply with ISO 12402 - 3 (Level 150) or equivalent, including EN 396 or UL 1180 and: if inflatable have a gas inflation system have crotch/thigh straps (ride up prevention system (RUPS)) have an integral safety harness in compliance with OSR 5.02 if manufactured after 2011 comply with ISO 12402-3 (Level 150) and be fitted with a whistle, lifting loop, reflective material automatic/manual gas inflation system crotch/thigh straps (ride up prevention system (RUPS)) an integral safety harness in compliance with OSR 5.02 have an emergency position indicating light in accordance with either ISO 12402-8 or SOLAS LSA code 2.2.3 be clearly marked with the boat's or wearer's name have a sprayhood in accordance with ISO 12402-8 have a PLB unit (as with other types of EPIRB, should be properly registered with the appropriate authority) if inflatable, regularly checked for air retention A boat shall carry at least one gas inflatable lifejacket spare cylinder and, if
** ** MoMu0,1,2 ** MoMu0,1,2,3 ** MoMu0,1,2,3 MoMu0 ** MoMu0,1,2,3	5.01.1 a) i i b) c) d) e) f) 5.01.2	A lifejacket which shall: if manufactured before 2012 comply with ISO 12402 - 3 (Level 150) or equivalent, including EN 396 or UL 1180 and: if inflatable have a gas inflation system have crotch/thigh straps (ride up prevention system (RUPS)) have an integral safety harness in compliance with OSR 5.02 if manufactured after 2011 comply with ISO 12402-3 (Level 150) and be fitted with a whistle, lifting loop, reflective material automatic/manual gas inflation system crotch/thigh straps (ride up prevention system (RUPS)) an integral safety harness in compliance with OSR 5.02 have an emergency position indicating light in accordance with either ISO 12402-8 or SOLAS LSA code 2.2.3 be clearly marked with the boat's or wearer's name have a sprayhood in accordance with ISO 12402-8 have a PLB unit (as with other types of EPIRB, should be properly registered with the appropriate authority) if inflatable, regularly checked for air retention A boat shall carry at least one gas inflatable lifejacket spare cylinder and, if appropriate, spare activation head for each type of lifejacket on board.
** ** MoMu0,1,2 ** MoMu0,1,2,3 ** MoMu0,1,2,3 ** MoMu0,1,2,3 **	5.01.1 a) i i i b) c) d) e) f)	A lifejacket which shall: if manufactured before 2012 comply with ISO 12402 - 3 (Level 150) or equivalent, including EN 396 or UL 1180 and: if inflatable have a gas inflation system have crotch/thigh straps (ride up prevention system (RUPS)) have an integral safety harness in compliance with OSR 5.02 if manufactured after 2011 comply with ISO 12402-3 (Level 150) and be fitted with a whistle, lifting loop, reflective material automatic/manual gas inflation system crotch/thigh straps (ride up prevention system (RUPS)) an integral safety harness in compliance with OSR 5.02 have an emergency position indicating light in accordance with either ISO 12402-8 or SOLAS LSA code 2.2.3 be clearly marked with the boat's or wearer's name have a sprayhood in accordance with ISO 12402-8 have a PLB unit (as with other types of EPIRB, should be properly registered with the appropriate authority) if inflatable, regularly checked for air retention A boat shall carry at least one gas inflatable lifejacket spare cylinder and, if appropriate, spare activation head for each type of lifejacket on board. A boat shall carry at least one spare lifejacket as required in OSR 5.01.1, (a
** ** MoMu0,1,2 ** MoMu0,1,2,3 ** MoMu0,1,2,3 MoMu0 ** MoMu0,1,2,3	5.01.1 a) i i b) c) d) e) f) 5.01.2	A lifejacket which shall: if manufactured before 2012 comply with ISO 12402 - 3 (Level 150) or equivalent, including EN 396 or UL 1180 and: if inflatable have a gas inflation system have crotch/thigh straps (ride up prevention system (RUPS)) have an integral safety harness in compliance with OSR 5.02 if manufactured after 2011 comply with ISO 12402-3 (Level 150) and be fitted with a whistle, lifting loop, reflective material automatic/manual gas inflation system crotch/thigh straps (ride up prevention system (RUPS)) an integral safety harness in compliance with OSR 5.02 have an emergency position indicating light in accordance with either ISO 12402-8 or SOLAS LSA code 2.2.3 be clearly marked with the boat's or wearer's name have a sprayhood in accordance with ISO 12402-8 have a PLB unit (as with other types of EPIRB, should be properly registered with the appropriate authority) if inflatable, regularly checked for air retention A boat shall carry at least one gas inflatable lifejacket spare cylinder and, if appropriate, spare activation head for each type of lifejacket on board.
** ** MoMu0,1,2 ** MoMu0,1,2,3 ** MoMu0,1,2,3 MoMu0,1,2,3 MoMu0,1,2,3 MoMu0,1,2,3	5.01.1 a) i i b) c) d) e) f) 5.01.2 5.01.3	A lifejacket which shall: if manufactured before 2012 comply with ISO 12402 - 3 (Level 150) or equivalent, including EN 396 or UL 1180 and: if inflatable have a gas inflation system have crotch/thigh straps (ride up prevention system (RUPS)) have an integral safety harness in compliance with OSR 5.02 if manufactured after 2011 comply with ISO 12402-3 (Level 150) and be fitted with a whistle, lifting loop, reflective material automatic/manual gas inflation system crotch/thigh straps (ride up prevention system (RUPS)) an integral safety harness in compliance with OSR 5.02 have an emergency position indicating light in accordance with either ISO 12402-8 or SOLAS LSA code 2.2.3 be clearly marked with the boat's or wearer's name have a sprayhood in accordance with ISO 12402-8 have a PLB unit (as with other types of EPIRB, should be properly registered with the appropriate authority) if inflatable, regularly checked for air retention A boat shall carry at least one gas inflatable lifejacket spare cylinder and, if appropriate, spare activation head for each type of lifejacket on board. A boat shall carry at least one spare lifejacket as required in OSR 5.01.1, (a spare PLB described in 5.01.1(e) is not required)
** ** MoMu0,1,2 ** MoMu0,1,2,3 ** MoMu0,1,2,3 MoMu0,1,2,3 MoMu0,1,2,3 MoMu0,1,2,3	5.01.1 a) i i b) c) d) e) f) 5.01.2 5.01.3	A lifejacket which shall: if manufactured before 2012 comply with ISO 12402 - 3 (Level 150) or equivalent, including EN 396 or UL 1180 and: if inflatable have a gas inflation system have crotch/thigh straps (ride up prevention system (RUPS)) have an integral safety harness in compliance with OSR 5.02 if manufactured after 2011 comply with ISO 12402-3 (Level 150) and be fitted with a whistle, lifting loop, reflective material automatic/manual gas inflation system crotch/thigh straps (ride up prevention system (RUPS)) an integral safety harness in compliance with OSR 5.02 have an emergency position indicating light in accordance with either ISO 12402-8 or SOLAS LSA code 2.2.3 be clearly marked with the boat's or wearer's name have a sprayhood in accordance with ISO 12402-8 have a PLB unit (as with other types of EPIRB, should be properly registered with the appropriate authority) if inflatable, regularly checked for air retention A boat shall carry at least one gas inflatable lifejacket spare cylinder and, if appropriate, spare activation head for each type of lifejacket on board. A boat shall carry at least one spare lifejacket as required in OSR 5.01.1, (a spare PLB described in 5.01.1(e) is not required) The person in charge shall personally checke each lifejacket at least once
** ** MoMu0,1,2 ** MoMu0,1,2,3 ** MoMu0,1,2,3 MoMu0,1,2,3 MoMu0,1,2,3 MoMu0,1,2,3	5.01.1 a) i i b) c) d) e) f) 5.01.2 5.01.3 5.01.4	A lifejacket which shall: if manufactured before 2012 comply with ISO 12402 - 3 (Level 150) or equivalent, including EN 396 or UL 1180 and: if inflatable have a gas inflation system have crotch/thigh straps (ride up prevention system (RUPS)) have an integral safety harness in compliance with OSR 5.02 if manufactured after 2011 comply with ISO 12402-3 (Level 150) and be fitted with a whistle, lifting loop, reflective material automatic/manual gas inflation system crotch/thigh straps (ride up prevention system (RUPS)) an integral safety harness in compliance with OSR 5.02 have an emergency position indicating light in accordance with either ISO 12402-8 or SOLAS LSA code 2.2.3 be clearly marked with the boat's or wearer's name have a sprayhood in accordance with ISO 12402-8 have a PLB unit (as with other types of EPIRB, should be properly registered with the appropriate authority) if inflatable, regularly checked for air retention A boat shall carry at least one gas inflatable lifejacket spare cylinder and, if appropriate, spare activation head for each type of lifejacket on board. A boat shall carry at least one spare lifejacket as required in OSR 5.01.1, (a spare PLB described in 5.01.1(e) is not required) The person in charge shall personally check each lifejacket at least once annually.

MoMu0,1,2,3	a)	comply with ISO 12401 or equivalent
MoMu0,1,2,3	b)	not exceed 2 m (6'-6") including the length of the hooks
MoMu0,1,2,3	c)	have self-closing hooks
MoMu0,1,2,3	d)	have overload indicator flag embedded in the stitching
MoMu0,1,2,3	e)	be manufactured after 2000
MoMu0,1,2,3	5.02.3	All of the crew shall have either:
MoMu0,1,2,3	a)	a tether not exceeding 1m (3'3") including the length of the hooks, or
MoMu0,1,2,3	b)	an intermediate self-closing hook on a 2 m (6'-6") tether
MoMu0	5.02.4	a boat shall carry spare harnesses and tethers as required in OSR 5.02
		above sufficient for at least 10% of the crewmembers (minimum one unit)
MoMu0,1,2,3	5.02.5	A tether which has been overloaded shall be replaced
	5.03	Personal Location Lights
MoMu0		Two packs of miniflares or two personal location lights (either SOLAS or
		strobe): one to be attached to, or carried on, the person when on deck at
		night
	5.04	Foul Weather Suits
MoMu0		A foul weather suit with hood
	5.05	Knife
MoMu0		A knife, to be worn on the person at all times
	5.06	Flashlight
MoMu0		A buoyant watertight flashlight
	5.07	Survival Equipment
MoMu0		an immersion suit (attention is drawn to EN ISO 15027-1 constant wear
		suits, and EN ISO 15027-2 abandonment suits and the LSA Code Chapter II,
		2,3);
	5.08	Diving Equipment
MoMu0		The boat shall have at least two diving suits each to cover the entire body
		and including gloves, fins and portable air supplies
	CECTION	
MaMad		6 - TRAINING
MoMu0	<b>SECTION</b> 6.01.1	Every member of a crew including the Person in Charge shall have
MoMu0		Every member of a crew including the Person in Charge shall have undertaken training within the five years before the start of the race in OSR
	6.01.1	Every member of a crew including the Person in Charge shall have undertaken training within the five years before the start of the race in OSR 6.02 Training Topics
MoMu0 MoMu1,2		Every member of a crew including the Person in Charge shall have undertaken training within the five years before the start of the race in OSR 6.02 Training Topics At least 30% but not fewer than two members of a crew, including the
	6.01.1	Every member of a crew including the Person in Charge shall have undertaken training within the five years before the start of the race in OSR 6.02 Training Topics At least 30% but not fewer than two members of a crew, including the Person in Charge shall have undertaken training within the five years before
MoMu1,2	6.01.1 6.01.2	Every member of a crew including the Person in Charge shall have undertaken training within the five years before the start of the race in OSR 6.02 Training Topics At least 30% but not fewer than two members of a crew, including the Person in Charge shall have undertaken training within the five years before the start of the race in OSR 6.02 Training Topics
	6.01.1	Every member of a crew including the Person in Charge shall have undertaken training within the five years before the start of the race in OSR 6.02 Training Topics At least 30% but not fewer than two members of a crew, including the Person in Charge shall have undertaken training within the five years before the start of the race in OSR 6.02 Training Topics When there are only two crewmembers, at least one shall have undertaken
MoMu1,2	6.01.1 6.01.2	Every member of a crew including the Person in Charge shall have undertaken training within the five years before the start of the race in OSR 6.02 Training Topics At least 30% but not fewer than two members of a crew, including the Person in Charge shall have undertaken training within the five years before the start of the race in OSR 6.02 Training Topics When there are only two crewmembers, at least one shall have undertaken training within the five years before the start of the race in OSR 6.02
MoMu1,2 MoMu3	6.01.1 6.01.2 6.01.3	Every member of a crew including the Person in Charge shall have undertaken training within the five years before the start of the race in OSR 6.02 Training Topics At least 30% but not fewer than two members of a crew, including the Person in Charge shall have undertaken training within the five years before the start of the race in OSR 6.02 Training Topics When there are only two crewmembers, at least one shall have undertaken training within the five years before the start of the race in OSR 6.02 Training Topics
MoMu1,2	6.01.1 6.01.2	Every member of a crew including the Person in Charge shall have undertaken training within the five years before the start of the race in OSR 6.02 Training Topics At least 30% but not fewer than two members of a crew, including the Person in Charge shall have undertaken training within the five years before the start of the race in OSR 6.02 Training Topics When there are only two crewmembers, at least one shall have undertaken training within the five years before the start of the race in OSR 6.02 Training Topics Except as otherwise provided in the Notice of Race, an in-date certificate
MoMu1,2 MoMu3	6.01.1 6.01.2 6.01.3	Every member of a crew including the Person in Charge shall have undertaken training within the five years before the start of the race in OSR 6.02 Training Topics At least 30% but not fewer than two members of a crew, including the Person in Charge shall have undertaken training within the five years before the start of the race in OSR 6.02 Training Topics When there are only two crewmembers, at least one shall have undertaken training within the five years before the start of the race in OSR 6.02 Training Topics Except as otherwise provided in the Notice of Race, an in-date certificate gained at a World Sailing approved Offshore Personal Survival Training
MoMu1,2 MoMu3	6.01.1 6.01.2 6.01.3	Every member of a crew including the Person in Charge shall have undertaken training within the five years before the start of the race in OSR 6.02 Training Topics At least 30% but not fewer than two members of a crew, including the Person in Charge shall have undertaken training within the five years before the start of the race in OSR 6.02 Training Topics When there are only two crewmembers, at least one shall have undertaken training within the five years before the start of the race in OSR 6.02 Training Topics Except as otherwise provided in the Notice of Race, an in-date certificate gained at a World Sailing approved Offshore Personal Survival Training course shall be accepted by a race organizing authority as evidence of
MoMu1,2 MoMu3	6.01.1 6.01.2 6.01.3	Every member of a crew including the Person in Charge shall have undertaken training within the five years before the start of the race in OSR 6.02 Training Topics At least 30% but not fewer than two members of a crew, including the Person in Charge shall have undertaken training within the five years before the start of the race in OSR 6.02 Training Topics When there are only two crewmembers, at least one shall have undertaken training within the five years before the start of the race in OSR 6.02 Training Topics Except as otherwise provided in the Notice of Race, an in-date certificate gained at a World Sailing approved Offshore Personal Survival Training course shall be accepted by a race organizing authority as evidence of compliance with Special Regulation 6.01. See Appendix G - Model Training
MoMu1,2 MoMu3	<ul><li>6.01.1</li><li>6.01.2</li><li>6.01.3</li><li>6.01.4</li></ul>	Every member of a crew including the Person in Charge shall have undertaken training within the five years before the start of the race in OSR 6.02 Training Topics At least 30% but not fewer than two members of a crew, including the Person in Charge shall have undertaken training within the five years before the start of the race in OSR 6.02 Training Topics When there are only two crewmembers, at least one shall have undertaken training within the five years before the start of the race in OSR 6.02 Training Topics Except as otherwise provided in the Notice of Race, an in-date certificate gained at a World Sailing approved Offshore Personal Survival Training course shall be accepted by a race organizing authority as evidence of compliance with Special Regulation 6.01. See Appendix G - Model Training Course, for further details.
MoMu1,2 MoMu3	<ul> <li>6.01.1</li> <li>6.01.2</li> <li>6.01.3</li> <li>6.01.4</li> </ul>	Every member of a crew including the Person in Charge shall have undertaken training within the five years before the start of the race in OSR 6.02 Training Topics At least 30% but not fewer than two members of a crew, including the Person in Charge shall have undertaken training within the five years before the start of the race in OSR 6.02 Training Topics When there are only two crewmembers, at least one shall have undertaken training within the five years before the start of the race in OSR 6.02 Training Topics Except as otherwise provided in the Notice of Race, an in-date certificate gained at a World Sailing approved Offshore Personal Survival Training course shall be accepted by a race organizing authority as evidence of compliance with Special Regulation 6.01. See Appendix G - Model Training Course, for further details. <b>Training Topics</b>
MoMu1,2 MoMu3	6.01.1 6.01.2 6.01.3 6.01.4 <b>6.02</b> 6.02.1	Every member of a crew including the Person in Charge shall have undertaken training within the five years before the start of the race in OSR 6.02 Training Topics At least 30% but not fewer than two members of a crew, including the Person in Charge shall have undertaken training within the five years before the start of the race in OSR 6.02 Training Topics When there are only two crewmembers, at least one shall have undertaken training within the five years before the start of the race in OSR 6.02 Training Topics Except as otherwise provided in the Notice of Race, an in-date certificate gained at a World Sailing approved Offshore Personal Survival Training course shall be accepted by a race organizing authority as evidence of compliance with Special Regulation 6.01. See Appendix G - Model Training Course, for further details. <b>Training Topics</b> Giving Assistance to Other Craft
MoMu1,2 MoMu3	6.01.1 6.01.2 6.01.3 6.01.4 6.02.1 6.02.1 6.02.2	Every member of a crew including the Person in Charge shall have undertaken training within the five years before the start of the race in OSR 6.02 Training Topics At least 30% but not fewer than two members of a crew, including the Person in Charge shall have undertaken training within the five years before the start of the race in OSR 6.02 Training Topics When there are only two crewmembers, at least one shall have undertaken training within the five years before the start of the race in OSR 6.02 Training Topics Except as otherwise provided in the Notice of Race, an in-date certificate gained at a World Sailing approved Offshore Personal Survival Training course shall be accepted by a race organizing authority as evidence of compliance with Special Regulation 6.01. See Appendix G - Model Training Course, for further details. <b>Training Topics</b> Giving Assistance to Other Craft Personal Safety Gear, theory and practice
MoMu1,2 MoMu3	6.01.1 6.01.2 6.01.3 6.01.4 6.02.4 6.02.1 6.02.2 6.02.3	Every member of a crew including the Person in Charge shall have undertaken training within the five years before the start of the race in OSR 6.02 Training Topics At least 30% but not fewer than two members of a crew, including the Person in Charge shall have undertaken training within the five years before the start of the race in OSR 6.02 Training Topics When there are only two crewmembers, at least one shall have undertaken training within the five years before the start of the race in OSR 6.02 Training Topics Except as otherwise provided in the Notice of Race, an in-date certificate gained at a World Sailing approved Offshore Personal Survival Training course shall be accepted by a race organizing authority as evidence of compliance with Special Regulation 6.01. See Appendix G - Model Training Course, for further details. <b>Training Topics</b> Giving Assistance to Other Craft Personal Safety Gear, theory and practice Care and Maintenance of Safety Gear
MoMu1,2 MoMu3	6.01.1 6.01.2 6.01.3 6.01.4 6.02.4	Every member of a crew including the Person in Charge shall have undertaken training within the five years before the start of the race in OSR 6.02 Training Topics At least 30% but not fewer than two members of a crew, including the Person in Charge shall have undertaken training within the five years before the start of the race in OSR 6.02 Training Topics When there are only two crewmembers, at least one shall have undertaken training within the five years before the start of the race in OSR 6.02 Training Topics Except as otherwise provided in the Notice of Race, an in-date certificate gained at a World Sailing approved Offshore Personal Survival Training course shall be accepted by a race organizing authority as evidence of compliance with Special Regulation 6.01. See Appendix G - Model Training Course, for further details. <b>Training Topics</b> Giving Assistance to Other Craft Personal Safety Gear, theory and practice Care and Maintenance of Safety Gear Fire Precautions and Firefighting, theory and practical
MoMu1,2 MoMu3	6.01.1 6.01.2 6.01.3 6.01.4 6.02.4 6.02.1 6.02.2 6.02.3 6.02.4 6.02.5	Every member of a crew including the Person in Charge shall have undertaken training within the five years before the start of the race in OSR 6.02 Training Topics At least 30% but not fewer than two members of a crew, including the Person in Charge shall have undertaken training within the five years before the start of the race in OSR 6.02 Training Topics When there are only two crewmembers, at least one shall have undertaken training within the five years before the start of the race in OSR 6.02 Training Topics Except as otherwise provided in the Notice of Race, an in-date certificate gained at a World Sailing approved Offshore Personal Survival Training course shall be accepted by a race organizing authority as evidence of compliance with Special Regulation 6.01. See Appendix G - Model Training Course, for further details. <b>Training Topics</b> Giving Assistance to Other Craft Personal Safety Gear, theory and practice Care and Maintenance of Safety Gear Fire Precautions and Firefighting, theory and practical Crew Overboard Identification and Recovery
MoMu1,2 MoMu3	6.01.1 6.01.2 6.01.3 6.01.4 6.02.1 6.02.1 6.02.2 6.02.3 6.02.4 6.02.5 6.02.6	Every member of a crew including the Person in Charge shall have undertaken training within the five years before the start of the race in OSR 6.02 Training Topics At least 30% but not fewer than two members of a crew, including the Person in Charge shall have undertaken training within the five years before the start of the race in OSR 6.02 Training Topics When there are only two crewmembers, at least one shall have undertaken training within the five years before the start of the race in OSR 6.02 Training Topics Except as otherwise provided in the Notice of Race, an in-date certificate gained at a World Sailing approved Offshore Personal Survival Training course shall be accepted by a race organizing authority as evidence of compliance with Special Regulation 6.01. See Appendix G - Model Training Course, for further details. <b>Training Topics</b> Giving Assistance to Other Craft Personal Safety Gear, theory and practice Care and Maintenance of Safety Gear Fire Precautions and Firefighting, theory and practical Crew Overboard Identification and Recovery Hypothermia, Cold Shock and Drowning
MoMu1,2 MoMu3	6.01.1 6.01.2 6.01.3 6.01.4 6.02.4 6.02.1 6.02.2 6.02.3 6.02.4 6.02.5 6.02.6 6.02.7	Every member of a crew including the Person in Charge shall have undertaken training within the five years before the start of the race in OSR 6.02 Training Topics At least 30% but not fewer than two members of a crew, including the Person in Charge shall have undertaken training within the five years before the start of the race in OSR 6.02 Training Topics When there are only two crewmembers, at least one shall have undertaken training within the five years before the start of the race in OSR 6.02 Training Topics Except as otherwise provided in the Notice of Race, an in-date certificate gained at a World Sailing approved Offshore Personal Survival Training course shall be accepted by a race organizing authority as evidence of compliance with Special Regulation 6.01. See Appendix G - Model Training Course, for further details. <b>Training Topics</b> Giving Assistance to Other Craft Personal Safety Gear, theory and practice Care and Maintenance of Safety Gear Fire Precautions and Firefighting, theory and practical Crew Overboard Identification and Recovery Hypothermia, Cold Shock and Drowning Crew Health
MoMu1,2 MoMu3	6.01.1 6.01.2 6.01.3 6.01.4 6.02.1 6.02.1 6.02.2 6.02.3 6.02.4 6.02.5 6.02.6 6.02.7 6.02.8	Every member of a crew including the Person in Charge shall have undertaken training within the five years before the start of the race in OSR 6.02 Training Topics At least 30% but not fewer than two members of a crew, including the Person in Charge shall have undertaken training within the five years before the start of the race in OSR 6.02 Training Topics When there are only two crewmembers, at least one shall have undertaken training within the five years before the start of the race in OSR 6.02 Training Topics Except as otherwise provided in the Notice of Race, an in-date certificate gained at a World Sailing approved Offshore Personal Survival Training course shall be accepted by a race organizing authority as evidence of compliance with Special Regulation 6.01. See Appendix G - Model Training Course, for further details. <b>Training Topics</b> Giving Assistance to Other Craft Personal Safety Gear, theory and practice Care and Maintenance of Safety Gear Fire Precautions and Firefighting, theory and practical Crew Overboard Identification and Recovery Hypothermia, Cold Shock and Drowning Crew Health Marine Weather
MoMu1,2 MoMu3	6.01.1 6.01.2 6.01.3 6.01.4 6.01.4 6.02.1 6.02.1 6.02.2 6.02.3 6.02.4 6.02.5 6.02.5 6.02.6 6.02.7 6.02.8 6.02.9	Every member of a crew including the Person in Charge shall have undertaken training within the five years before the start of the race in OSR 6.02 Training Topics At least 30% but not fewer than two members of a crew, including the Person in Charge shall have undertaken training within the five years before the start of the race in OSR 6.02 Training Topics When there are only two crewmembers, at least one shall have undertaken training within the five years before the start of the race in OSR 6.02 Training Topics Except as otherwise provided in the Notice of Race, an in-date certificate gained at a World Sailing approved Offshore Personal Survival Training course shall be accepted by a race organizing authority as evidence of compliance with Special Regulation 6.01. See Appendix G - Model Training Course, for further details. <b>Training Topics</b> Giving Assistance to Other Craft Personal Safety Gear, theory and practice Care and Maintenance of Safety Gear Fire Precautions and Firefighting, theory and practical Crew Overboard Identification and Recovery Hypothermia, Cold Shock and Drowning Crew Health Marine Weather Heavy Weather
MoMu1,2 MoMu3	6.01.1 6.01.2 6.01.3 6.01.4 6.01.4 6.02.1 6.02.2 6.02.3 6.02.4 6.02.5 6.02.6 6.02.7 6.02.8 6.02.9 6.02.10	Every member of a crew including the Person in Charge shall have undertaken training within the five years before the start of the race in OSR 6.02 Training Topics At least 30% but not fewer than two members of a crew, including the Person in Charge shall have undertaken training within the five years before the start of the race in OSR 6.02 Training Topics When there are only two crewmembers, at least one shall have undertaken training within the five years before the start of the race in OSR 6.02 Training Topics Except as otherwise provided in the Notice of Race, an in-date certificate gained at a World Sailing approved Offshore Personal Survival Training course shall be accepted by a race organizing authority as evidence of compliance with Special Regulation 6.01. See Appendix G - Model Training Course, for further details. <b>Training Topics</b> Giving Assistance to Other Craft Personal Safety Gear, theory and practice Care and Maintenance of Safety Gear Fire Precautions and Firefighting, theory and practical Crew Overboard Identification and Recovery Hypothermia, Cold Shock and Drowning Crew Health Marine Weather Heavy Weather Storm Sails
MoMu1,2 MoMu3	6.01.1 6.01.2 6.01.3 6.01.4 6.01.4 6.02.1 6.02.1 6.02.2 6.02.3 6.02.4 6.02.5 6.02.5 6.02.6 6.02.7 6.02.8 6.02.9	Every member of a crew including the Person in Charge shall have undertaken training within the five years before the start of the race in OSR 6.02 Training Topics At least 30% but not fewer than two members of a crew, including the Person in Charge shall have undertaken training within the five years before the start of the race in OSR 6.02 Training Topics When there are only two crewmembers, at least one shall have undertaken training within the five years before the start of the race in OSR 6.02 Training Topics Except as otherwise provided in the Notice of Race, an in-date certificate gained at a World Sailing approved Offshore Personal Survival Training course shall be accepted by a race organizing authority as evidence of compliance with Special Regulation 6.01. See Appendix G - Model Training Course, for further details. <b>Training Topics</b> Giving Assistance to Other Craft Personal Safety Gear, theory and practice Care and Maintenance of Safety Gear Fire Precautions and Firefighting, theory and practical Crew Overboard Identification and Recovery Hypothermia, Cold Shock and Drowning Crew Health Marine Weather Heavy Weather

	6.02.13	Pyrotechnics and Signalling Gear, theory and practical
	6.02.14	Emergency Communications, theory and practical
	6.02.15	Liferafts and Abandon Ship, theory and practical
	6.03	Spare Number
	6.04	Routine Training On-Board
**		At least annually the crews shall practice the drills for:
**	a)	Crew-Overboard Recovery
**	b)	Abandonment of vessel
	6.05	Medical Training
MoMu0	6.05.1	At least one crewmember shall have a valid STCW A-VI/4-2 (Proficiency In Medical Care) certificate or equivalent
MoMu0	6.05.2	In addition to 6.05.1 another crewmember shall have a valid first aid
		certificate completed within the last five years meeting:
MoMu1	6.05.2	At least two crewmembers shall have a valid first aid certificate completed
		within the last five years meeting:
MoMu2	6.05.2	At least one crewmember shall have a valid first aid certificate completed
		within the last five years meeting:
MoMu0,1,2	a)	A certificate listed on the World Sailing website
		https://www.sailing.org/inside-world-sailing/activities-services/technical-
		offshore/technical-services/technical-and-offshore-safety/offshore-
		safety/osr-recognised-first-aid-gualifications/
MoMu0,1,2	b)	STCW First Aid Training complying with A-VI/1-3 - Elementary First Aid or
momuo, 1,2	5)	higher STCW level
MoMu3,4	6.05.3	At least one member of the crew shall be familiar with First Aid procedures,
momus, i	0.05.5	hypothermia, drowning, cardio-pulmonary resuscitation and relevant
		communications systems
	6.06	Diving Training
MoMu0	6.06.1	At least 30% of the crew shall have received appropriate diving training to
Momuo	0.00.1	enable them to carry out basic repairs underwater and to provide assistance
		· · · ·
		if necessary in recovery of a crew overboard APPENDICES TO SPECIAL REGULATIONS
		Appendix A - Moveable and Variable Ballast
		Appendix B - For Inshore Racing
		Appendix C - For Inshore Dinghy Racing
		Appendix D - A guide to ISO and other Standards
		Appendix E - World Sailing Code for the Organisation of Oceanic
		Races
		Appendix F - Standard Inspection Card
		Appendix G - Model Training Course
		Appendix H - Model First Aid Training Course
		Appendix J - Hypothermia
		Appendix K - Drogues and Sea Anchors
		Appendix L - Model Keel and Rudder Inspection Procedure

Tue 15 Feb 22 10:13:30 AM - Revised 3.02, updated links to World Sailing

# **APPENDIX A** Moveable and Variable Ballast

Notwithstanding the maximum length limit of 24m in the standard, this Appendix invokes International Standard ISO 12217-2, Small craft – Stability and buoyancy assessment and categorization – Part 2: Sailing boats of hull length greater than or equal to 6m. The functions KFR (Knockdown Recovery Factor) and FIR (Inversion Recovery Factor) are defined in ISO 12217-2, except as modified by this Appendix.

This Appendix applies to Monohull boats only. Unless specifically stated, a requirement applies to Special Regulations Categories 0, 1, 2, 3 and 4. This Appendix does not apply to boats racing under the Category for Inshore Racing.

## 1 Stability

#### 1.1 Boat Condition

In the calculation of stability data:

- (a) Deck and other enclosed volume above the sheerline and cockpit volume shall be taken into account.
- (b) Mass shall be taken as Minimum Operating Mass as defined by ISO 12217-2, paragraph 3.5.3.

#### 1.2 General Standards

In the assessment of ISO category for boats fitted with moveable and/or variable ballast, ISO 12217-2, paragraph 6.1.4 b) shall not apply. Boats shall comply with paragraphs 6.2.3, 6.3.1 and 6.4. Calculations shall be for the ballast condition that results in the most adverse result when considering each individual stability requirement. ISO 12217-2 Annex C, paragraph C.3.3, first sentence, the word 'may' is replaced with 'shall'. ISO 12217-2 Annex C, paragraph C.3.4 shall not be used in the calculation of righting lever.

### 1.3 Knockdown Recovery

Boats with moveable/variable ballast shall comply with the following minimum values of Knockdown Recovery Factor (FKR) calculated in accordance with ISO 12217-2 paragraph 6.4.4 with the modification that the reference to ISO 8666 paragraph 5.5.2 changed to incorporate actual mainsail area and centre of effort. The lesser of FKR<sub>90</sub> and FKR<sub>-90</sub> shall be used:

SR Category	0	1, 2	3	4
FKR	1.0	0.9	0.8	0.7

Boats with age date prior to 11/04 may seek dispensation from this section 1.3 by application to World Sailing.

### 1.4 Capsize Recovery

For boats racing under Special Regulations Category 0, Regulation 3.04.1 is modified to read:

Either with, or without, reasonable intervention from the 3.04.1 crew, a boat shall be capable of self-righting from an inverted position. Self righting shall be achievable **Boats** with whether or not the riq is intact. moveable/variable ballast shall comply with this requirement in flat water using manual power only and shall demonstrate that any equipment to be used in rerighting the boat is ready for use at all times and will function and is useable by the crew with the boat inverted. Re-righting the boat shall not require flooding any part of the boat.

Boats with moveable/variable ballast shall comply with the following minimum values of Inversion Recovery Factor (FIR) calculated in accordance with ISO 12217-2:

SR Category 0 FIR 0.9

Boats with age date prior to 11/04 may seek dispensation from this section 1.4 by application to World Sailing.

## APPENDIX B SPECIAL REGULATIONS for inshore racing

Special Regulations for inshore racing are intended for use in short races, close to shore in relatively warm and protected waters where adequate shelter and/or effective rescue is available all along the course, held in daylight only.

#### Part A Basic

Regulation	Item	
1.02	Responsibility of Person in Charge	
1.02.1	Under RRS 3 the responsibility for a boat's decision to participate in a race or continue racing is hers alone. The safety of a boat and her crew is the sole and inescapable responsibility of the Person in Charge who shall do his best to ensure that the boat is fully found, thoroughly seaworthy and manned by an experienced and appropriately trained crew who are physically fit to face bad weather. The person in charge shall also assign a person to take over his responsibilities in the event of his incapacitation.	
2.04.1	All equipment required by OSR shall:	
a)	function properly	
b)	be regularly checked, cleaned and serviced	
c)	if it has an expiry date, it will not have exceeded its expiry date whilst racing	
d)	when not in use be stowed in conditions in which deterioration is minimised	
e)	be readily accessible	
f)	be of a type, size and capacity suitable and adequate for the intended use and size of the boat.	

3.02	Watertight and Structural Integrity of a Boat A boat shall be essentially watertight and all
	openings shall be capable of being
	immediately secured. Centreboard,
	daggerboard trunks and the like shall not
	open into the interior of a hull except via a
	watertight maintenance hatch with the
	opening entirely above the Waterline

# Part B Portable Equipment A boat shall have:

Regulation	Item
3.23	one strong bucket with a lanyard and of at least 9
	litres (2.4 US Gal) capacity
3.24	one compass (a hand-held is acceptable)
4.05	one fire extinguisher required if electrical system,
	engine or stove on board
4.06	one anchor
4.22.3	a lifebuoy with a drogue
4.22.7	A heaving line, no less than 6 mm (1/4") diameter, 15
	- 25 m (50 - 75') long, readily accessible to cockpit
4.25	A strong, sharp knife, sheathed and securely
	restrained shall be provided readily accessible from
	the deck or a cockpit.

## Each *crewmember* shall have:

5.01.1 A per equip (b) cl (c) if Unles class devic arran face wate
-----------------------------------------------------------------------------------------------

### APPENDIX C SPECIAL REGULATIONS for inshore dinghy racing

Special Regulations for inshore dinghy racing are intended for use in races where:-

- participating boats may not be self-sufficient
- the races are short in duration and close to a single manned shore base, in relatively warm and protected waters, in daylight and good visibility
- participating boats can be observed by race organisers at all times
- safety/rescue boats are available all along the course sufficient to enable any competitor to be returned to the shore base in a timely manner
- safety/rescue boats are of a suitable design and properly equipped and are manned by adequately trained and competent personnel including, for each race, at least one skilled in first aid

That the Requirements for Special Regulations for inshore dinghy racing are:-

Unless otherwise prescribed in Notice of Race and/or Sailing Instructions, where class rules include items of safety such rules shall override the corresponding part of these Regulation.

All equipment required by Special Regulations for inshore dinghy racing shall:-

- function properly
- be regularly checked, cleaned and serviced
- when not in use be stowed in conditions in which deterioration is minimised
- be readily accessible
- be of a type, size and capacity suitable and adequate for the intended use and size of the boat.

All boats sailing under Special Regulations for inshore dinghy racing shall be fitted with:-

• A strong point for the attachment of a tow and/or anchor line.

All boats sailing under Special Regulations for inshore dinghy racing shall carry:-

- A personal flotation device (PFD) for each person aboard to ISO 12402-5 -Level 50 or equivalent
- A knife
- If the hull is not self-draining or is able to carry more than 150 litres of free water, a bucket or bailer of not less than 1 litre capacity
- If a trapeze harness is carried it shall be to ISO 10862
- A paddle or means of propelling the boat when not under sail

### APPENDIX D A Guide to ISO and other standards

#### Application and Development Policy

Whenever possible a relevant ISO Standard, CEN Norm, SOLAS regulation or other internationally-recognised standard is called up by OSR. Changes and developments in international standards are reviewed by the Special Regulations Sub-committee and may replace part of Special Regulations. Significant changes will when possible affect new boats and/or new equipment only.

#### ISO

ISO, the International Organization for Standardization is a world-wide federation of national standards bodies (ISO member bodies). The work of preparing International Standards is normally carried out through ISO Technical Committees. Each member body interested in a subject for which a Technical Committee has been established has the right to be represented on that committee. International organisations governmental and non-governmental, including eg World Sailing, take part in the work. Copies of International Standards may be obtained from a national standards body.

The following International Standards (or Draft Standards) are mentioned in Special Regulations:-

ISO	Subject	Special
standard		Regulation
8729-1	marine radar reflectors	4.10
8729-2	marine radar reflectors	4.10
9650	liferafts	4.20
11812	watertight & quick draining cockpits	3.09
12401	deck safety harness	5.02
	(also published as EN 1095)	
12402	Personal Flotation Devices	5.01
12215	hull construction standards	3.03
12217-2	assessment of stability and buoyancy	3.04.4, 3.05
15085	guardlines (lifelines) trampolines, nets,	3.14, 3.15
	stanchions, hooking points	
17339	sea anchors	4.28

### CEN

CEN standards (Norms) are developed in Europe by CEN (European Committee for Standardization – Committée Européen de Normalisation) which publishes ENs (European Norms) and which works closely with ISO. In OSR the following are mentioned:-

EN standard	Subject	Special
		Regulation
394,399	lifejacket accessories	5.01
396	lifejackets	5.01
1095	deck safety harness	5.02
	(also published as ISO 12401)	
1913-1-3	immersion suits	5.07

#### ABS

ABS Guide for Building and Classing Offshore Yachts. This Guide to scantlings (construction standards) was originally published by ABS (American Bureau of Shipping) in co-operation with the Offshore Racing Council.

#### RCD

The RCD (Recreational Craft Directive) is published with the authority of the EC under which "notified bodies" may approve construction standards of boats which may then be entitled to display a CE mark permitting sale in the EC (see OSR 3.03).

#### SOLAS

The SOLAS (Safety of Life At Sea) Convention is published by IMO (International Maritime Organisation) at which World Sailing has Consultative Status. SOLAS Chapter III, Regulation 3, 10 refers to the LSA (Life Saving Appliances) Code (published as a separate booklet) to which OSR makes the following references:-

LSA Code	Subject	Special Regulation
Chapter III, 3.1, 3.2,	Flares (pyrotechnics)	4.23
3.3		
Chapter II, 2.2.3	Lifejacket lights	5.01
Chapter IV, 4	Liferafts	4.20
Chapter II, 2.3	Immersion suits	5.07.1
Chapter II, 2.5	Thermal protective	4.20
-	aids	

#### Addresses

CEN Central Secretariat, rue de Stassart 36, B-1050 Brussels, Belgium tel +32 2 550 08 11 fax +32 2 550 08 19 www.cenorm.be

ISO Central Secretariat, 1 rue de Varembé, Case Postale 56, CH-1211 Genéve 20, Switzerland email: central@isocs.iso.ch tel +41 22 749 01 11 fax + 41 22 733 34 30 www.iso.org

IMO International Maritime Organization, 4 Albert Embankment, London EC1 7SR, Great Britain email: <u>info@imo.org</u> tel +44 207 735 7611 fax +44 207 587 3210 www.imo.org

# APPENDIX E

# World Sailing Code for the Organisation of Oceanic Races

An Oceanic Race is defined as any Offshore race over 800 miles.

- 1. Organisers of Oceanic Races should consult with the **SAR (Search and Rescue) authorities** through whose areas a race is proposed to pass. Topics to be considered should among others be;
  - Mutual responsibilities
  - Resources
  - Satellite communications coverage
  - Position reporting systems
  - Safety equipment on board
  - Lessons learned from recent events
  - Exchange of communication addresses, phone numbers etc
- 2. A **Risk Analysis** should be made, covering topics like;
  - Meteorological conditions (icebergs, major currents, fogbanks, eddies etc)
  - Commercial traffic, separation zones etc
  - Stability requirements
  - SAR assets and coverage
  - Piracy and other security matters etc

3. **Environmental aspects** as wild life protective zones should be considered.

4. A **Notice to Mariners** about the race should be produced, usually in cooperation with the organizers national authorities.

5. An **Organization Chart** shall be established with key appointments like the Race Director (when applicable), Chairman of the Race Committee, Principal Race Officer, Safety Officers, Medical Officer, media personnel etc.

6. The Race Organizer should from the participating boats require;

- Crew lists with names, nationalities, contact details, PLB data and telephone numbers to next of kin
- For all boats all data that is registered for radio and data communications like call signs, Maritime Mobile Service Identity(MMSI), EPIRBs etc
- Boat details and descriptions (including electronic pictures)
- Owners/Helmsman declaration regarding liability

7. A **Race Control Centre** should be organized with Duty Officer 24/7. The watch roster should include relevant means to reinforce the working capacity. It may be appropriate to arrange a training course for the duty officers before the race, including potential incident scenarios. A visit for skippers and navigators to the Race Control Centre may be arranged before the start of major long races, if possible also to appropriate Maritime Rescue Co-Ordination Centres (MRCC).

At the Race Control Centre a Log Book should be maintained. A format for daily situation reports (sitreps) should be developed. A Voice recorder should be available to record radio communications and crisis management.

8. A **Safety Information Package** about the race, boat descriptions and details (including electronic pictures), safety equipment, radio communication and medical resources, key personnel at the Race Control etc should be distributed to participating boats as well as the appropriate MRCC's.

9. A **Crisis Management Group** should be organized with the Chairman of the Race Committee, the Safety officer, Medical officer and others as relevant. The team should include media and legal representatives from the organizing body.

10. A **Crisis Support Group** with psychologists, medical and clerical personnel should be available for major incidents, both for immediate support to crews and dependants as well as for crew debriefings at later stages. This may be arranged by the Race Committee or the authorities controlling the area.

11. There may occur incidents that are significant, but still not that serious that MRCC and SAR units will get engaged. For such incidents the Race Organizer should consider to maintain a network of contacts and resources across the racing area to be able to support with towing, transport of equipment etc.

12. The organizer shall produce a **Safety Contingency Plan**, including typical series of actions at accidents as derived from the Risk Analysis. One topic to be covered is when and how to contact dependants, sponsors etc at various stages of lost contact, requests for assistance or emergency calls.

13. All boats shall be equipped to standards which at least comply with the relevant level of Special Regulations as adopted by World Sailing. Additional requirements may be prescribed, like additional radio and medical equipment.

14. In accordance with Special Regulations, an adequate number of crew members on each boat shall have **Survival Training**. Apart from the basic requirements for World Sailing Personal Survival Course as stipulated in Special Regulations Appendix G, the Race organizer can also prescribe :

- What level of sailing together in the actual boat that may be required
- Which practical training sequences that shall be required to by the crew to be performed, like MOB drills, helicopter evacuations etc.

15. A **Safety Check** should be performed before the start, it should include;

- Safety equipment
- Appropriate certificates for radio and satellite communication equipment
- Check of individual and collective training

- Endurance capacity and redundancy of capabilities characteristic for oceanic races like water provision, medical training etc

The full responsibility for safety however always remains with the Person in Charge.

16. A **Positioning Reporting system** should be available, linked to the official race webpage.

17. **Meteorological services** may be allowed to be downloaded from public meteorological centres or may be centrally provided from the Race Organizer to reduce satcom costs.

18. Races shall be conducted in compliance with the World Sailing Racing Rules of Sailing and the COLREGS, whenever it is appropriate for these rules and regulations to be applied. Special attention should be given to traffic separation zones and to give way to commercial traffic.

19. A race organizer when appropriate should, in addition to supplying the relevant SAR authorities of the event, also supply;

- a **Telemedical Service Assistance Service (TMAS)** or inform a TMAS that the organizers have available on demand the following;

- for each boat:

- a list of medicines and medical equipment
- details of any TMAS or private medical service arranged by the boat
- for each crew member:

- name and contact details of physician who certified the crew members fit for entry (when applicable)
- name and contact details of the crew members home physician
- methods for gaining quick access to medical records if necessary
- details of first aid and medical training received

# 20. The Notice of Race may include ;

- Insurance requirements
- Which individual and collective training that is required
- What meteorological data and forecasts that will be allowed
- Other matters as appropriate
- 21. The **Sailing Instructions** may include instructions;
  - To continuously monitor VHF Channel 16
  - To have the AIS active at all times or to activate the AIS in reduced visibility and passages with extensive commercial traffic
  - For any other safety matters as appropriate
- 22 A **Lessons Learned meeting** about safety issues should be arranged after the race.

## APPENDIX F Standard Inspection Cards

Standard inspection cards for each category can be found on the World Sailing website.

https://www.sailing.org/inside-world-sailing/rules-regulations/offshore-special-regulations/

#### TRAINING Model Training Course Offshore Personal Safety

With acknowledgements to IMO (International Maritime Organisation), Australian Sailing, RYA (Royal Yachting Association) and US Sailing whose publications have been consulted in the preparation of Appendix G. A possible model course follows.

### INTRODUCTION

**1 Purpose of the model course**: to provide an example of training under World Sailing Offshore Special Regulation Section 6. The model course is not the only means of providing such training. Other courses satisfying the needs of Section 6 may apply to the appropriate MNA for World Sailing Approval (see Introduction paragraph 6). The MNA is vested with the authority to decide which courses meet the requirements and which do not.

**2 Use of the model course**. The course should be adjusted to address the experience and knowledge of the trainees. In addition to offshore sailing experience, trainees should be familiar with the topics in OSR Special Regulations 6.02. A trainee with particular, suitably documented skills may be excused from that part of the course, e.g. professional medical knowledge.

**3 Presentation.** Particular presentations may need repeating until the instructor is satisfied that the trainees understand each topic.

**4 Evaluation.** The final activities on each day are exercises/exams to test the attendees' knowledge. A score of 70% in each of the marked units, plus the instructors' continuous assessments, will provide an overall evaluation.

#### 5 Structure of the model course:

**Part A** describes the course framework, including suggestions for teaching facilities and equipment.

**Part B** provides a sample outline of lectures and hands-on sessions with suggested timetable, which should be adjusted to ensure trainees achieve proficiency in the required skills.

**Part C** describes a possible syllabus, including learning objectives. For more detail on a suggested model course, see the website link shown above.

# 6 World Sailing Approved Training Courses and Trainee Certification.

6.1.1 The status of "World Sailing Approved" together with authority to use the World Sailing logo may only be awarded to a training course by a World Sailing MNA (Member National Authority), which must be satisfied that the course delivers training as required by OSR Special Regulation Section 6.01 and 6.02.

6.1.2 A grant of approved status requires the MNA to ensure the course provider delivers appropriate training and the MNA must remove such approved status if and when it judges this necessary.

6.2.1 It is not necessary for a training course to follow the Appendix G Model Training Course in order to be approved as in 6.1 above, but the course must deliver the training required by Special Regulation 6.02.

6.2.2 An MNA which lacks experience in offshore training or which, for other reasons, needs or desires advice should contact the World Sailing Secretariat – Offshore and Technical Department.

6.3 A sailor holding an in-date "pass" certificate (each has a validity of 5 years) from an World Sailing Approved Offshore Personal Survival Course shall be accepted by a race organiser as having complied with the requirements of World Sailing Offshore Special Regulation 6.01 and 6.02.

6.4 "Pass" certificates issued at a World Sailing Approved course shall carry the statement "World Sailing Approved Offshore Personal Survival Course" and may carry the World Sailing logo.

6.5 Unless otherwise stated in the Notice of Race, it is not mandatory that a training course for compliance with SR 6.01 and 6.02 is "ISAF/World Sailing Approved," however this status is encouraged wherever possible.

#### Part A Framework

**A1 Class Size:** While the class size for the lecture sections of the curriculum may be larger, the maximum recommended group size for hands-on training is twenty (20) with smaller sub-groups as needed for effective communication of specific lessons.

#### A2 Instructors should have:

• wide experience with offshore sailing including in severe weather

- thorough knowledge of the course material and the requirements of the World Sailing Offshore Special Regulations
- a sound understanding of teaching methods
- a current ISAF/World Sailing approved Offshore Personal Survival Course pass certificate
- experience with liferaft and lifejacket use for in-water training

# A3 Facilities and equipment

A 3.1 A classroom with desks or tables and chairs should allow movement of the furniture to create a variety of room arrangements. Ideally, extra rooms will allow the class to split into smaller work groups

A 3.2 The main room should have equipment suitable for all audio-visual presentations positioned appropriately and wired safely.

- A 3.3 Group rooms should include table, chairs, display board and writing materials for instructors and trainees.
- A 3.4 A warm-water swimming pool, deep enough to float everyone, is most suitable for demonstration/training with lifejackets and liferafts and must include all appropriate safety equipment, personnel and facilities.
- A 3.5 An outdoor location with proper safety equipment, personnel and facilities is required for demonstration and training with pyrotechnics and fire extinguishers.

#### A4 Reference and Display Material

To be modified appropriately by course providers for their own geographic areas.

# A 4.1 For the Instructors to understand and have available to trainees in the classroom:

- World Sailing Offshore Special Regulations
- World Sailing RRS (The Racing Rules of Sailing)
- COLREGS (International Regulations for Preventing Collisions at Sea)
- Appropriate Notices to Mariners
- Appropriate World Sailing MNA Training Book, or, if not available, World Sailing's Guide to Offshore Personal Safety or US Sailing's Safety at Sea, Guide to Safety Under Sail and Personal Survival.

# A 4.2 Recommended further study, books on material such as:

- The Offshore Special Regulations Handbook by Alan Green (Adlard Coles)
- The Grab Bag Book (F & M Howorth, Adlard Coles)
- Instant Weather Forecasting (A Watts, Adlard Coles)
- Heavy Weather Sailing (A Coles & P Bruce, Adlard Coles)
- Essentials of Sea Survival (F Golden and M Tipton, Human Kinetics)

## Part C Suggested Course Outline

**Introduction:** Explanation of assessment required for ISAF/World Sailing certificate; OSR overview (structural design requirements, vessel portable safety equipment, personal safety equipment, training both in formal sessions and on-board practice); Responsibility of the person in charge (leadership); Responsibility of each crew member for his/her own safety as well as the safety of the vessel and other crew (situational awareness); Importance of crew briefings and displayed stowage chart; Safety ethos

#### Session 1 - Giving Assistance to Other Craft

Learning Objectives: Laws that cover providing assistance; Moral imperative; Responding to a distress call; Assessing whether you can help; Stages of a typical rescue; Types of assistance you can provide; Maneuvering close to a sinking vessel; Tactics if the other vessel is on fire; Towing and being towed.

#### Session 2 - Personal Safety Gear, Theory and Practice

Learning Objectives: Life jacket performance factors; Life jacket classification systems; Pros and cons of different inflation systems; Maintaining inflatable life jackets; Using harnesses, tethers, and jack lines/stays; Personal signalling devices.

#### Session 3 – Care and Maintenance of Safety Gear

Learning Objectives: Pre-departure and under-way inspections; Vessel systems; Safety gear preparation and maintenance; Crew overboard equipment maintenance.

#### Session 4 – Fire Precautions and Firefighting, theory and practical

Learning Objectives: Common causes of on-board fire; Classes of fires; Fire prevention; LPG (Propane) and alcohol stoves; Extinguisher types and regulations; Firefighting techniques.

#### Session 5 – Crew Overboard Prevention and Recovery

Learning Objectives: Crew overboard (COB) prevention; Challenges of COB rescue; What a Person in the Water (PIW) can do; Maneuvers to return to the PIW; Dangers of the vessel's proximity to the PIW; Getting the

PIW back on board; Using COB beacons to signal for help; Techniques for high-performance, fully-crewed boats.

## Session 6 – Hypothermia, Cold Shock and Drowning

Learning Objectives: Human thermoregulation; Causes of hypothermia; Phases of cold water immersion; Survival in cold water; Classifications of cold exposure; Assessment, care, and treatment; Drowning.

#### Session 7 – Crew Health

Learning Objectives: Crew responsibility; Contagious diseases; Dehydration; Caloric depletion, low blood sugar; Seasickness; Sprains and strains; Wound management, infection; Burns; Sun injury; Head trauma; Heart attack; Shock; Anaphylactic shock.

#### Session 8 – Marine Weather

Learning Objectives: Global weather systems; Weather maps; Lows; Squalls and thunderstorms; Thermals; Storm avoidance; Weather forecast models and sources; Wave Dynamics – Wave development, Significant Wave Height (SWH) definition, Unusual waves, currents, and seamounts, Effects of shoaling and lee shores.

#### Session 9 – Heavy Weather

Learning Objectives: Preparation & evaluation of boat and crew; On-deck safety; Securing the vessel; Preparing the galley; Being a responsible shipmate; Adjusting the plan; Sea state; Heavy weather techniques; Storm tactics; Seeking shelter; After the storm.

#### Session 10 – Storm Sails

Learning Objectives: Depowering the rig; Reducing sail; Mast support; Reefing the main; Rigging and setting storm headsails and storm trysails.

#### Session 11 – Damage Control

Learning Objectives: Priorities of damage control; Question of abandoning the boat; Types of damage and breakdowns; Tools and spares; Short-term fixes; Damage control examples; Grounding hazards and consequences.

#### Session 12 – Search and Rescue Organization

Learning Objectives: When and how to ask for help; Local Rescue Coordination Center (RCC) organization and assets; Commercial ships (AMVER); Transferring to a ship; Helicopter evacuation; Meeting the RCC halfway

### Session 13 – Pyrotechnics and Signalling Gear, theory & practical

Learning Objectives: Sound signals; Lights; Visual signals; Pyrotechnic pointers; Deploying flares safely.

#### Session 14 – Emergency Communications, theory & practical

Learning Objectives: Emergency procedure words; Marine communication options; Making a Mayday call; VHFs and antennas; Know local VHF channels; Digital Selective Calling (DSC) and AIS; GMDSS and why it is important; Crew overboard alarms; Cellular telephone vs VHF; EPIRBs; Single sideband; Satellite data and voice systems.

#### Session 15 – Liferafts and Abandon Ship, theory & practical

Learning Objectives: Life raft categories; International standards; Valise or canister; Servicing your raft; Emergency packs; Raft storage; Grab or "Ditch" bags; When to launch; Life raft stability; Boarding the raft; Righting after a capsize; Maximizing your chance of survival on-board the raft.

#### End of each day Evaluations/Exams:

Instructor to facilitate small group discussions of challenging scenarios, which require crucial decision-making, with solutions shared among the entire class and/or administer written exam(s) comprising about 15 minutes of multiple choice questions, plus 2 short essays/listings with 5 minutes for marking after swapping the papers amongst the class. Overall assessment for the course will be a combination of the discussions/exams plus the instructor's overall assessment during both theory and practical sessions.

-----

# Part B Outline Timetable (2 pages)

# World Sailing Offshore Special Regulations Appendix G Model Training Course Part B Day 1

Session	SR Topic	Theory	start	stop
	Introduction: OSRs, Safety Ethos,Responsibility of PIV, Leadership	00:30	09:00	09:30
1	6.02.1 Giving Assistance to Other Craft	00:30	09:30	10:00
2	6.02.3 Care and Maintenance of Safety Gear, theory	00:45	10:00	10:45
3	6.02 5 Crew overboard prevention and recovery	00:30	10:45	11:15
4	6.02.6 Hypothermia, Cold Shock & Drowning	00:30	11:15	11:45
5	6.02.7 Crew Health	00:30	11:45	12:15
	Break, with demonstrations	01:00	12:15	13:15
6	6.02.8 Marine Weather	00:30	13:15	13:45
7	6.02.9 Heavy Weather Techniques	00:30	13:45	14:15
8	6.02.10 Storm sails	00:30	14:15	14:45
	Break	00:30	14:45	15:15
9	6.02.11 Damage Control	00:30	15:15	15:45
10	6.02.12 Search and Rescue Organization	00:30	15:45	16:15
	Test Scenarios from Lessons Learned and/or exam	00:45	16:15	17:00
	Day 1 total tuition including breaks	08:00		

# World Sailing Offshore Special Regulations Appendix G Model Training Course Part B Day 2

Session	SR Topic	Theory	Practical	Start Stop
	Introduction to Hands-On Training	00:15		08:30 08:45
11	6.02.3 Care and Maintenance of Safety Gear, practical		00:30	08:45 09:15
12	6.02.2 Personal Safety Gear, theory & practice		00:30	09:15 10:30
13	6.02.15 Life Rafts and Abandon Ship, theory & practice	00:30	00:45	10:30 11:45
	Lunch Break, with demonstrations			11:45 12:30
14	6.02.4 Fire Precautions/Fire Fighting, theory & practice	00:20	00:40	12:30 13:30
15	6.02.14 Emergency Communications, theory & practice	00:20	00:40	14:30 15:30
16	6.02.13 Pyrotechnics & Signalling Gear, theory & practice	00:20	00:40	15:30 16:00
	Exam & Wrap-up	00:30		16:00 16:30
	Day 2, Total Hours including break = 08:00	03:15	04:00	

### Part D - Guidelines for an Offshore Personal Survival Refresher Course

For sailors whose certificates have expired, a refresher training course of about 8 hours training may be arranged. It should contain these sessions:

Session 1 (1 hr)	Update on recent changes in Offshore Special Regulations, national relevant documents or any other changes of importance
Session 2 (1 hr)	Update on new safety equipment
Session 3 (1 hr)	Update on recent lessons learned from fatal accidents and incidents in offshore races
Session 4 (1 hr)	Update on national/regional changes in Maritime Search and Rescue organisations, resources, locations etc as well as in relevant meteorological services
Session 5 (2 hrs)	In water training with life vests, liferafts, lifeslings etc
<b>Session 6</b> (1½ hrs)	Medical and/or fire-fighting training as appropriate regarding national regulations.
Session 7 (½ hr)	Written exam

Detailed contents are to be developed by the appropriate Member National Authority. After the course has been passed with accepted written exam, a new certificate for another five year period may be issued

#### APPENDIX H MEDICAL TRAINING Model Training Course for an "OSR Compliant First Aid Course"

## Part 1 – Introduction

#### 1 General

Below is the framework for an MNA to establish a minimum First Aid training course suitable for offshore racing.

# 2 Target

The target of this course is to provide the Person in Charge of an offshore racing boat with a crew member that is capable of taking care of common injuries and illnesses on board, as well as to take charge of the immediate medical actions at a major incident on board. Furthermore to advise the Person in Charge when a request for outside assistance is needed, as well as to advise when to retire from the race and proceed to nearest harbour.

#### 3 Use of the model course.

Instructors should have a knowledge of the unique situation of offshore sailing in terms of delivering medical care. It is suggested that instructors be suitably trained and ideally a medical doctor, paramedics or nurse.

For an MNA wanting to establish a course without the specialist knowledge to correctly train and administer instructors it is suggested that they approach a suitable training partner. Training partners could be STCW training centres or land based first aid training providers who have personnel with suitable sailing experience but crucially an understanding of the liability issues. Should an MNA require advise please contact the World Sailing Secretariat – Technical and Offshore Department.

**4 Evaluation.** The final activities of the day should be an examination, which should be used together with instructors' continuous assessments to provide an overall evaluation. The pass mark is to be taken as 70% in each of the marked/evaluated units.

**5 Implementation** Detailed requirements are given below. Thorough preparation is the key to successful implementation of the course.

#### 6 Literature

The following books for further study are not endorsed by World Sailing but merely are books suitable for background reading:

• Medical Emergency Afloat

- First Aid at Sea (Douglas Justin and Colin Berry, Adlard Coles Nautical, London) ISBN ISBN 9781408105993
- First Aid Afloat (Dr Robert Haworth) ISBN 9780906754887
- Skipper's Medical Emergency Handbook (Author Dr Spike Briggs, Dr Campbell Mackenzie) ISBN 9780713689372
- Doctor on Board: A Guide To Dealing With Medical Emergencies (Author Jurgen Hauert) ISBN 9781408112724
- MCA Ship Captain Medic book is now available free at <u>http://www.mcga.gov.uk/c4mca/mcga07-</u> <u>home/workingatsea/mcga-medicalcertandadvice/mcgadqs\_st\_shs\_ships\_capt\_medical\_guide.htm</u>
- International Medical Guide for Ships, World Health Organisation, Geneva

General First Aid

 First Aid Manual 9th Edition (Author St John's Ambulance Brigade) ISBN 9781405335379

Non-English Publications

- Pan Pan Medico A Bordo (<u>http://www.panpan.it/</u>)
- Le Guide de la medecine a distance, by Docteur J Y Chauve, published by Distance Assistance BP33 F-La Baule, cedex, France. An English translation is being planned.

# <u> Part 2 - Syllabus</u>

The course is planned for 8 hours and includes following sessions;

# **Session 1 Introduction**

- 1.0 Marine medical environment and characteristics
- 1.1 Literature

# Session 2 First aid kits for the Special Regulations races categories

- 2.0 Cat 4 contents (recommendations)
- 2.1 Cat 2-3 contents (recommendations)
- 2.2 Cat 1-0 (if relevant)

# Session 3 Tele medical communications

- 3.0 Support options (Medical advice services through official bodies)
- 3.1 Radio/Mobile phone options for support
- 3.2 Licences/certificates for VHF/HF radio communications

# Session 4 First Aid – The basics

4.0 Basic anatomy/physiology

- 4.1 L-ABCDE (Scene safety, Airway and cervical spine control, Breathing, Circulation and bleeding, Disability, Expose and protect from the environment)
- 4.2 Stopping of serious external bleeding

## Session 5 Offshore accidents and actions onboard

- 5.0 Typical accidents onboard (wounds, cuts, sprained wrist etc)
- 5.1 General illnesses, fatigue etc
- 5.2 Actions and treatment
- 5.3 Helicopter evacuation
- 5.4 Transfer of casualty to rescue vessel

#### Session 6 Special offshore medical conditions

- 6.0 Seasickness
- 6.1 Hypothermia (Person recovered from sea)
- 6.2 Dehydration
- 6.3 Brain concussion
- 6.4 Keeping the blood sugar level up (what to eat and drink)

#### Session 7 Cardiac and respiratory arrest

- 7.0 Cardiopulmonary resuscitation (CPR)
- 7.1 Artificial respiration
- 7.2 Use of Defibrillator

#### Session 8 Systematic Accident management

- 8.0 Damage and causality evaluation
- 8.1 Decisions and actions when to call for outside assistance, when to retire and proceed to nearest harbour
- 8.2 Observation and treatment of patients

#### Session 9 Psychology Treatment

- 9.0 Human reactions in distress
- 9.1 Treatment of psychological breakdowns
- 9.2 Crisis group management
- 9.3 Debriefing procedures

# Session 10 Practical training

- 10.0 CPR
- 10.1 Patient observations and treatment
- 10.2 Radio medical training
- 10.3 Decision making When to call for assistance, when to retire?

#### Session 11 Examination

11.0 A questionnaire of 25 questions, requirement >70 % correct.

# APPENDIX J Hypothermia

## WHAT IS IT?

A condition in which exposure to cold air and/or water lowers body core temperature. Death can result from too low a brain and heart temperature. **WHY BE CONCERNED?** 

# WHY BE CONCERNED?

Hypothermia, even mild cases, decreases crew efficiency and increases risk of costly accidents. *Proper planning against hypothermia can give a winning competitive edge.* 

### PREVENTION

- Wear warm clothing and a lifejacket/harness. Have proper foul-weather kit for all crew. Dry suits are excellent. Insulate all areas of the body, especially the high heat-loss areas: head, neck, armpits, sides of chest and groin. Keep warm and dry, but avoid sweating; wear layered clothes.
- Rotate watch frequently.
- Get plenty of rest, prevent fatigue.
- Eat and drink normally, no alcohol.
- Prevent dehydration; watch urine colour (drink more if colour becomes more intense).
- Avoid seasickness.
- Take into account special medical problems of crew members.
- Regularly train crew in Man Overboard recovery.
- Have two or more crew trained in CPR (Cardio-pulmonary Resuscitation).

# SURVIVAL IN COLD WATER (under 75°F, 25°C)

- If boat is in trouble, put on dry or survival suits if carried. Radio for help; give position, number of crew, injuries, boat description. Make visual distress signals. Stay below if possible. Remain aboard until sinking is inevitable.
- **If going overboard**, launch life raft and EPIRB (Emergency Position Indicating Radio Beacon). Take grab bag, visual distress signals and waterproof hand-held VHF. Get into raft, stay out of water as water conducts heat out of the body 20 times faster than air. Remain near boat if practicable.
- If in the water, crew should stay together near the boat. This makes everyone easier to find, helps morale. Enter life raft, keep dry suit or survival suit on if worn.
- If not wearing dry suit or survival suit, make sure you wear a lifejacket, keep clothes and shoes on for some insulation and flotation. Keep hat on to protect head. Get all or as much of body out of water as soon as possible – into raft or swamped boat or onto flotsam. Avoid swimming or treading water, which increases heat loss. Minimise

exposed body surface. A splashguard accessory on the lifejacket greatly improves resistance to swallowing seawater and also accommodates involuntary "gasping" when plunged into cold water.

# WARNING

- First aid for severe and critical hypothermia is to add heat to stabilise temperature only. Rapid re-warming, such as a hot shower or bath, may be fatal; it will, at least, cause complications. Allow body to re-warm itself slowly.
- Body core temperature lags behind skin temperature during re-warming. Keep victim protected for extended period after apparent full recovery or medical help arrives. *Many hours are required for full return to normal temperature even though victim says he has recovered.*
- Always assume hypothermia is present in all man overboard situations in which victim has been exposed for more than 10–15 minutes
- Victims may also be suffering from near drowning, thus needing oxygen. Observe for vomiting.
- In a helicopter rescue, protect victim including the head from rotor blast wind chill

# HYPOTHERMIA FIRST AID

## ALL CASES

- Keep victim horizontal
- Move victim to dry, shelter and warmth
- Allow to urinate from horizontal position
- Handle gently
- Remove wet clothes cut off if necessary
- Apply mild heat (comfortable to your skin) to head, neck, chest and groin

   use hot water bottles, warm moist towels
- Cover with blankets or sleeping bag; insulate from cold including head and neck
- Report to Doctor by radio

#### HYPOTHERMIA FIRST AID MILD CASES

- Primary task is to prevent further heat loss and allow body to rewarm itself
- Give warm, sweet drinks no alcohol no caffeine
- Apply mild heat source to stabilise temperature and/or
- Re-heat to point of perspiring
- Keep victim warm and horizontal for several hours

# MODERATE CASES

- Same as above
- Offer sips of warm liquid only if victim is fully conscious and able to swallow without difficulty – no alcohol – no caffeine
- Have victim checked by doctor

# SEVERE CASES

- Obtain medical advice as soon as possible using your radio
- Assist victim, but avoid jarring him rough handling may cause cardiac arrest or ventricular fibrillation of heart
- No food or drink
- Observe for vomiting and be prepared to clear airway
- Ignore pleas of "Leave me alone, I'm OK" victim is in serious trouble keep continuous watch over victim
- Lay victim down in bunk, wedge in place, elevate feet, keep immobile; no exercise
- Apply external mild heat to head, neck, chest and groin keep temperature from dropping, but avoid too rapid a temperature rise

# CRITICAL CASES

- Always assume the patient is revivable hypothermic victims may look dead don't give up – pulse very difficult to feel, breathing may have stopped
- Handle with extreme care
- Tilt the head back to open the airway look, listen and feel for breathing and pulse for *one to two full minutes*
- If there is any breathing or pulse, no matter how faint or slow, do not give CPR, but keep a close watch on vital sign changes
- Stabilise temperature with available heat sources, such as naked chest to back warming by other crew member (leave legs alone)
- If no breathing or pulse for one or two minutes, *begin CPR immediately. Do not give up until victim is thoroughly warm alive or dead.*
- Medical help imperative hospitalisation needed

<b>F</b> <sup>°</sup> <sup>99,6°</sup> ₩	C° <sup>37.6°</sup> NORMAL	<ul> <li>RANGES OF HYPOTHERMIA SYMPTOMS MILD CONDITIONS (97-93°F, 36-34°C)</li> <li>Shivering, cold hands and feet</li> <li>Still alert and able to help self</li> <li>Numbness in limbs, loss of dexterity, clumsiness</li> <li>Pain from cold</li> </ul>
97° ↓	36° MILD Condition	<ul> <li>MODERATE CONDITIONS (93-90°F, 34-32°C)</li> <li>Same as above</li> <li>Confusion, loss of time estimation and reasoning power</li> </ul>
93° ↓ 90°	34° MODERATE Condition 32° SEVERE Condition	<ul> <li>SEVERE CONDITIONS (90-82°F, 32-28°C)</li> <li>Shivering decreases or stops</li> <li>Further loss of reasoning and recall, confusion, abnormal behaviour.</li> <li>Victim appears drunk; very clumsy, slurs speech, denies problem and may resist help</li> <li>Unable to help themselves</li> <li>Victim semiconscious to unconscious</li> <li>Muscular rigidity increasing</li> </ul>
82° ↓	28° CRITICAL Condition	<ul> <li>CRITICAL CONDITIONS (82°F, 28°C and below)</li> <li>Unconscious, may look dead</li> <li>Little or no apparent breathing</li> <li>Pulse slow and weak, or no pulse found</li> <li>Skin cold, may be bluish-grey colour</li> <li>Very rigid</li> <li>Note: Most physical symptoms vary with each individual and may be unreliable indicators of core body temperature. Only a low temperature rectal thermometer gives reliable core temperature (the mouth cools too rapidly). In general, as body</li> </ul>
	Body temperature (taken rectally)	temperature fails, symptoms will increase. Reproduced by kind permission of US Sailing, Box 209, Newport, RI 02840, USA and Richard Clifford.

# APPENDIX K

#### Drogues and Sea Anchors

#### TERMINOLOGY

The term "*drogue*" generally means a device dragged from the stern of a vessel which continues to make steerage way through the water but at reduced speed. The term "*sea anchor*" generally means a device streamed from the bows of a vessel practically halted in the water by the action of the sea anchor.

#### LIFERAFTS

Every liferaft has a sea anchor supplied as part of its equipment. A sea anchor is critical to the safe use of a liferaft and dramatically reduces the chance of liferaft capsize. Its secondary function is to limit drift. A spare sea anchor may be carried in a grab bag. Sea anchors in liferafts should comply with ISO 17339 and the opportunity should be taken at service intervals to ensure this.

#### DROGUES ON SAILING BOATS

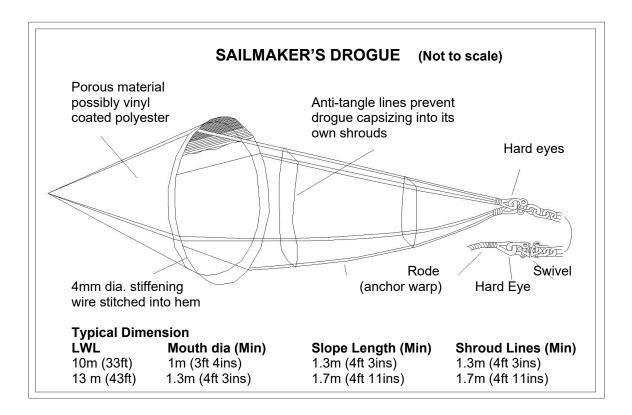
A number of research programmes have been conducted including one for the RORC by the Southampton University Wolfson Unit. In tests drogue deployment repeatedly prevented typical sailing boat forms from being slewed sideways and rolled in heavy breaking seas.

Deployment of a drogue over the stern means that heavy water will break over that part of the sailing boat, so all openings must be properly secured shut.

A "series-drogue" invented by Donald Jordan has the ability to continue to provide drag even if part of the device is "surfing" under a wave crest.

# **SEA ANCHORS ON SAILING BOATS**

The most common form of sea anchor for sailing boats is the "parachute" anchor developed from aviation parachutes. Specialist manufacturers have accumulated much data to demonstrate the effectiveness of the device which can enable a vessel to take seas bows-on, reduce drift to the order of one knot, and resist capsize.



# APPENDIX L Model Keel and Rudder Inspection Procedure

The model form is not the only means of meeting the needs of OSR 3.02.3 Evidence of Periodic Structural Inspection, Organizing Authorities may develop on-line forms.

Category 0,1,2 Structural Inspection of a boat shall be completed by a qualified person both internally (may be in the water) and externally (out of the water). The purpose of this inspection is to identify and report to the Owner the condition of the keel and keel structure observed during this inspection. Category 3 inspection: from 1 January 2023 the Owner/representative shall inspect the integrity of the keel and rudder. It is the responsibility of the Owner to undertake any repairs.

Consult the Owners' Manual for the specific boat, steering system and type of keel (e.g. fin, lifting, swinging, full length). Inspect in detail any high-load areas: keel attachment, keel floor, steering systems, rudder(s). Pay special attention to prior repairs, especially following groundings.

Internal Inspection: Check backing plates, bolting arrangements, sump area and keel floors for any signs of cracking, weakening, or de-laminated tabbing. Lead or lead alloy keels may require tightening of bolts to ISO standards due to lead creeping. Inspect keel bolt nuts for corrosion. Check bolt holes for "ovaling." Visually inspect for possible de-bonding of the supporting structure.

External Inspection: Check there are no signs of stress cracks (not gelcoat cracks) around the keel attachments to hull, or movement or opening around the keel/hull interface which may allow water ingress and consequent keel bolt crevice corrosion. If in doubt, sand back bottom paint/gel coat to identify depth of crack. Check keel tip deflection to insure immediate return and no internal concomitant movement in the keel floor. Visually check high stress regions, particularly around the forward and aft hull attachment areas of the keel, for signs of paint or gelcoat cracking or large, deep blisters, which can indicate separation and structural weakness.

Rudder/Steering system: Check bearing area for any damage/stress cracks; check rudder shaft and blade integrity, especially at any shaft joins and at upper connections to hull/deck. Undertake a tip deflection test to identify any excessive movement. If applicable, check rudder straps and gudgeons for corrosion or cracking.

Lifting and swing keels: In addition to above, check there are no significant stress cracks in structure around pins supporting the keel. Check for extensive corrosion on pins, cylinders and supporting metal structure.

Updated 15 February 2022

# Model Keel and Rudder Inspection Form

Boat Name:		Sail Number:	
Owner Name:		Designer:	
Address:			
Owner email:		Builder:	
Primary Launch Date:		Hull Identifica	tion Number:
World Sailing Plan Revie	ew Certificate Number:		
The following checks m	ay be completed with boat i	in the water:	
ltem:	Action:		Inspector's Notes:
Keel Bolts Internal Hull Structure	Check for excessive corrosi Torque to manufacturer's s	specs.	
	Check for signs of structural failure and/or laminate separation especially in area around keel structure, keel floor and other stress points.		
The following checks to	be conducted externally wi	th boat out of t	the water:
External Hull Check for hull stress cracks around			
Condition leading and trailing edge attachm point to structure, hull appendag keel sumps.			
	Inspect keel/hull interface damage by tip deflection to	-	
Rudder       Check for cracking of the rudder bearing/hull assembly.         Inspect rudder for integrity by tij		udder	
deflection test.		- / -  -	
Declaration of Complet	ed Inspection:		
Location:		Date:	
compromise the structu		keel and rudde	visually noticeable indications that may r. It does not ensure that the vessel is
Print name:		ignature:	
Address:			

# **INDEX** Alphabetical Index

This index is intended to be a quick guide to the Regulations. It is not exhaustive. See also the diagrammatic guide and list of contents.

ITEM	REFERENCE	ITEM RE	FERENCE
121.5MHz	3.29	Category 4	2.01.5
406MHz	4.19	Category – Inshore racing	2.01.6
90 degree heel	3.08.3	Category – Inshore Dinghy Rac	ing 2.01.7
abbreviations	1.03	CEN	1.03.1
ABS Guide	3.03.2	central nacelle	3.07.2, 3.16
accessible, readily	2.03.1	centreboard trunks	3.02
aerial, see antenna	3.29	chain, anchors and	4.06
age date	1.03.1	chart, durable stowage	4.12
AIS	3.29	charts	4.11
anchors and chain	4.06	checked, regularly,	2.03.1
antenna	3.29	class associations	1.01.2
antenna, emergency	3.29	cleaned, regularly	2.03.1
aromatic polyamides	4.26	clipping points	4.04
aviation frequencies	3.29	clipping points (multihull)	3.07.2
ballast, movable & variable	App A, 4.20	clips, safety harness, see	5.02
bases, stanchion	3.14.1	snaphooks	
batteries, sealed	3.28.4	coaming	1.03.1
beacons, distress	5.07	co-axial feeder	3.29
bilge pump discharge, cockpit	3.23	cockpit drain	3.09.5
bilge pumps and buckets	3.23	cockpit knife	4.25
bow fairlead	3.26	cockpit sole	3.09.2
bow pulpit	3.14.1	cockpit volume	3.09.4
bucket, fitted	3.18	cockpit, bilge pump discharge	3.23.3
buckets, bilge pumps and	3.23	cockpits	3.09
bulkheads, watertight	3.13	companionway hatch	3.08.4
bulkheads, crash	3.13	compass	3.24
bulkheads, watertight, multihulls	s 3.05.1	compressed gas inflation,	5.01
bulkheads, watertight, multihulls		lifejacket	
bunks	3.19	construction standards, hull	3.03
buoy, dan	4.22	contained cockpit	3.08
buoyancy, closed-cell, hull	3.13.1	cooking stove	3.20
buoyancy, permanent flotation	3.05	CPR and first aid	6.05
material		crash bulkheads	3.13
buoyant equipment, miscellaneo	us 4.17	crew overboard identification	4.22
capacity	2.03.1	and recovery	
capsize	3.05.3	crotch strap	5.01
card, deviation	3.24	cutting tools (escape hatch)	3.07.3
Categories of events	2.01	date, age	1.03.1
Category 0	2.01.1	deck	3.02
Category 1	2.01.2	Definitions	1.03
Category 2	2.01.3	deviation card	3.24
Category 3	2.01.4	diameter, minimum, jackstays	4.04.1
	Page	e 60	

diameter, minimum, lifelines	3.14.6	fuel, flexible tank	3.28.3
Direction-finding radio receiver	3.29.07	function properly	2.03.1
distance measuring instrument	4.13	Fundamental and Definitions	Section 1.00
drains, cockpit	3.09.8	fundamental rule	1.02.1
drinking water	3.21	gas inflation, lifejacket	5.01
drogue	4.27	General Requirements	2.03
DSC	1.03.1, 3.29	generators	3.28
echo sounder	4.13.2	GMDSS	1.03.1, 3.29
Electric engine	3.28	Governmental authority	1.01.2
electric starter	3.28.4	GPS	3.29
emergency antenna	3.29.01	grab bags	4.21
emergency pumps	4.30	Guide, ABS	3.03.2
emergency steering	4.15	halyards	3.25
emergency drinking water	3.21.3	Halyard lock	3.25 b)
EN	1.03.1	hand flares, red	4.21.1
EN 1095 harness and safety lines	5.02	hand holds	3.22
EN 2913-1 constant wear suits	5.07	handholds (multihull underside)	3.07.2(d)(e)
EN 2913-2 abandonment suits	5.07	harness, safety	5.02
EN 396 lifejackets	5.01	hatch	1.03.1
engines	3.28	hatch, companionway	3.08.3, 4
EPFS	1.03.1	hatch, escape	3.07.2, 3
EPIRB	3.29, 4.19	hatch, inspection	3.02.2
escape hatch	3.07.2, 3	hatch, maintenance	3.02.2
exhaust and fuel supply systems	3.28	headstay	3.14.1
exits, monohulls	3.05.1	heaving line	4.22.5
exits, monohulls	3.06	heavy items	2.03.2
exits, multihulls	3.07	heavy weather sails	4.26
Expiry date	2.04.1 c)	heavy weather, adequate	3.28.1
FA Station	1.03.1	protection	
fairlead, bow	3.26	heel, 90 degrees	3.08.3
fastened, Securely	1.03.1	height, lifeline	3.14.1
fastened, securely	2.03.2	high-visibility colours	4.26.1
features, structural	Section 3	holds, hand	3.22
feeder, co-axial	3.29	hull constructions standards	3.03
fire extinguishers	4.05	hypothermia	6.02
first aid (training)	6.05	immersion suit	5.07
first aid kit	4.08	IMO	1.03.1
first aid manual	4.08	inboard propulsion engine	3.28
fitted bucket	3.18	INMARSAT	4.19
flares (pyrotechnic signals)	4.23	in-mast mainsail furling, setting	4.26
flashlight	4.07	trysail	
flashlight, for crew member	5.06	incident reporting	1.02.3, 2.02
flexible tank, fuel	3.28.3	inshore racing	2.01.6, App. B
flotation, permanently installed	3.05.1	inspection	1.02.2, 2.02
foghorn	4.09	Inspection after grounding	3.02.4
foot stop	3.17	Inspection form, structural	Appendix L
foul weather suit	5.04	inspection, liferafts	4.20
Foul-weather Suit	1.03.1	-	1.03.1, 2.03.2
	3.28.3	installed, permanently	3.02
fuel	3.28	integrity, watertight	1.03.1
fuel fuel shuteff	3.20.1	ISAF (renamed World Sailing)	6.01
fuel shutoff	3.20.1	World Sailing Approved Training	1.03.1
fuel supply systems, exhaust, and	5.20	ISO	1.03.1

100 11010	2.00		0.04
ISO 11812	3.08	model training course	6.01
ISO 12217-2	3.04	monohull	1.03.1
ISO 8729	4.10	monohulls, exits	3.06
ISO 9650	4.20	monohulls, stability	3.04
jackstays	4.04	multihull nets or trampolines	3.15
Keel and rudder inspection	Appendix L	multihulls, exits	3.07
kit, first aid	4.08	must	1.03.2
knife, grab bag	4.21.1	nacelle, central	3.07.2, 3.16
knife, cockpit	4.25	name, boat's	4.17
knife, personal	5.05	navigation equipment	4.11
lanyard, companionway blocking	3.08.4	navigation lights	3.27
lanyard, bilge pump handle	3.23	navigational charts	4.11
lifebuoy	4.22	nets, multihull. or trampolines	3.15
lifejacket	5.01	number of lifelines	3.14
lifeline	1.03.1	Organising Authorities	1.02.2
lifeline height	3.14.1	opening, vertical, lifelines	3.14
lifelines	3.14	overload indicator flag	5.02
lifelines, minimum diameter	3.14.6	overboard, man	6.04
lifelines, number of	3.14	parachute anchor	4.27
lifelines, special, multihull	3.14	permanently installed	1.03.1
liferaft compartment	4.20	permanently installed	2.03.2
liferaft stowage	4.20	person in charge	1.02
liferafts	4.20	personal location lights	5.03
Lifesling (renamed Recovery	4.22	personal survival training	6.01
Sling)		PLB	1.03.1, 4.19
light list	4.11	plotting equipment	4.11
lights, navigation	3.27	plugs, soft wood	4.03
lights, personal location	5.03	points, clipping	4.04
line, guard, see lifeline	1.03.1	pole and flag	4.22
line, heaving	4.22.5	polyamides, aromatic	4.26
line, safety	1.03.1	proa	1.01
line, static safety	1.03.1	proa	1.03.1
liners or linings for fuel tank	3.28.3	properly, function	2.03.1
lines, safety	5.02	propulsion engine, inboard	3.28
LOA see LH	1.03.1	pulpit, bow	3.14.
log	4.13	pulpit, stern	3.14.
LSA code (liferafts)	4.20	pump, fresh water	3.21.1
LSA code 2.2.3 (lifejacket light)	5.01	pumps, bilge, and buckets	3.23
LWL	1.03.1	purpose and use	1.01
mainsail reefing	4.26	pyrotechnic signals	4.23
maintenance hatch	3.02.1	radar reflector	4.10
man overboard practice	6.04	radio receiver	3.29
manual, first aid	4.08	radio, marine	3.29
marine radio	3.29	rail, guard, see lifeline	1.03.1
marking, hull	4.02	rail, toe	3.17
mast step	3.12	rating systems	1.01.2
may	1.03.2	RCS	4.10
metal tiller, unbreakable	4.15	readily accessible	2.03.1
method of steering, alternative	4.15	receiver, radio	3.29
method	5.00	Recreational Craft Directive	3.03
miniflares	5.03	red hand flares	4.21.1
minimum diameter, lifelines	3.14.6	regularly checked, cleaned,	2.03.1
	Deer		

. 1	I	000	3.04
serviced	3.03	SSS	3.04 3.05
repairs, significant		stability and flotation - multihulls	3.05 3.04.3
requirements, general	2.03	stability index	
responsibility	1.02.2	stability, monohulls	3.04
retro-reflective material	4.18	stainless steel lifelines	3.14.6
rig	3.01	stanchion bases	3.14.1
rigging, standing	4.16	stanchions	3.14
rope, synthetic, lifeline closure	3.14.6	stanchions, special, multihull	3.14.2
RRS	1.01.2, 1.03.1	Standard –C satellite terminal	3.29.09
RRS fundamental rule 4	1.02.1	standards, construction, hull	3.03
RTE	4.10	standing rigging	4.16
rudder loss	4.15	starter, electric	3.28.4
safety equipment location chart	4.12	static safety line	1.03.1
safety harness	5.02	steel, stainless, lifelines	3.14.6
Safety line	1.03.1	steering, alternative method	4.15
safety line, static	1.03.1	steering, emergency	4.15
sail numbers	4.01	step, mast	3.12
sails, storm and heavy weather	4.26	STIX	1.03, 3.04
SAR	1.03.1	stop, foot	3.17
SART	1.03.1	storm and heavy weather sails	4.26
scantlings	3.03	storm jib	4.26
sea anchor	4.27	storm trysail	4.26
sea cocks or valves	3.10	stove, cooking	3.20
sealed batteries	3.28.4	stowage, liferaft	4.20
sealed container	3.21.3	straps, crotch, thigh	5.01,
searchlight	4.07	strength of build	3.01
securely fastened	1.03.1	strobe light, watertight	4.21
securely fastened	2.03.2	strobe light, watertight	5.03
self-righting	3.04.3	structural features	Section 3
serviced, regularly	2.03.1	Structural inspection	3.02.2
servicing, liferafts	4.20	suit, foul-weather	1.03.1
shall	1.03.2	suit, foul-weather	5.04
sheet winches	3.11	suit, immersion	5.07
sheeting positions on deck	4.26	survival equipment	5.07
should	1.03.2	synthetic rope, lifeline closure	3.14.6
shrouds	3.01	tank, flexible, fuel	3.28.3
shutoff, fuel	3.20.1	tanks, water	3.21.1
shutoff, fuel	3.28.3	taut, lifelines shall be	3.14.2
signals, pyrotechnic	4.23	terminals, lifeline	3.14
significant repairs	3.03	tethers (safety lines)	5.02
size	2.03.1	thigh straps	5.01
soft wood plugs	4.03	through-hull openings	3.10
SOLAS	1.03.1	tiller, unbreakable metal	4.15
SOLAS flares	4.23	toe rail	3.17
SOLAS lifejacket light	5.01	toilet	3.18
SOLAS liferafts	4.20	tools and spare parts	4.16
sounder, depth	4.13	tools, cutting (escape hatch)	3.07.3
spare parts, tools	4.16	training	6.0
spectra/dyneema	3.14.6	trampoline	3.15
speed	3.28.1	transceiver, watertight, VHF,	4.21.
speed	4.13	hand-held	
splashguard	5.01	trunks, centreboard	3.02
	<b>D</b> -		

trysail, storm	4.26
type	2.03.1
U-bolts	4.04.2
usage, word	1.03
valves, or sea cocks	3.10
vertical openings, lifelines	3.14
VHF	3.29
VHF transceiver, watertight hand-	4.21
held	
volume, cockpit	3.09.7
water pressure	3.13.2
water tanks	3.21.1
water, drinking	3.21.2
water, emergency	3.21.3
watermaker	3.21.2
watertight bulkheads	3.13
watertight bulkheads, multihulls	3.05.1
watertight bulkheads, multihulls	3.05.2
watertight hand-held VHF	4.21
transceiver	
watertight integrity	3.02
watertight strobe light	4.21
webbing, jackstays	4.04.1
well, bow, lateral or stern	3.09.3
whistle	4.22
whistle, lifejacket	5.01
winches, sheet	3.11
wing mast as substitute trysail	4.26
wood, plugs, soft	4.03
word usage	1.03
yacht	1.03.3
<i>J</i> <b>WOLL</b>	



Official Partners







office@sailing.org

www.sailing.org

sport / nature / technology